Polymer Chemistry



COMMUNICATION

View Article Online
View Journal | View Issue



Cite this: *Polym. Chem.*, 2024, **15**, 3847

Received 12th July 2024, Accepted 17th September 2024 DOI: 10.1039/d4py00774c

rsc.li/polymers

Radical promoted cationic RAFT polymerization by photo electron transfer reaction†

Shiliang He, Xinrui Yang, Yabing Zhao, Yang Liu, Bowen Zhao, Xiangqiang Pan, Diaiia Li, D* Jian Zhu D* and Na Li*

The application of cationic RAFT polymerization in photocuring has enabled the fabrication of stimuli-responsive materials. However, these systems mainly rely on UV light, limiting their broader application. Herein, we developed a radical promoted cationic RAFT (RPC-RAFT) polymerization system utilizing a photoredox catalyst *via* a photo electron transfer reaction, extending the usable light wavelength to blue and red light. The well-defined polymerization of various vinyl ethers was achieved with controlled molecular weights and narrow molecular weight distributions. Moreover, we achieved successful photocuring using this system for the polymerization of a bifunctional vinyl ether monomer, offering a convenient approach for in-depth photocuring.

Introduction

Photoinduced cationic polymerization has been widely used for photocuring because of its advantages of inertness to oxygen, low energy requirement, low stress shrinkage and the ability to polymerize in the dark.^{1–5} However, conventional systems usually involve nonliving polymerization and lack control over the molecular weight and molecular weight distribution of the obtained polymers. This limitation hinders the production of tailor-made polymeric materials. Recently, photocontrolled cationic polymerization and photoinduced controlled cationic polymerization have attracted increasing attention.^{6–9} For instance, Nicewicz and You demonstrated the controlled cationic polymerization of *para*-methoxystyrene (*p*-MOS) by using a combination of pyrylium salts and methanol.¹⁰ In 2017, Yagci *et al.* reported a visible light-initiated con-

State and Local Joint Engineering Laboratory for Novel Functional Polymeric Materials, Jiangsu Key Laboratory of Advanced Functional Polymer Design and Application, Department of Polymer Science and Engineering, College of Chemistry, Chemical Engineering and Materials Science, Soochow University, Suzhou 215123, China. E-mail: chemzhujian@suda.edu.cn, chemjjli@suda.edu.cn, chemlina@suda.edu.cn

† Electronic supplementary information (ESI) available: NMR spectrum and SEC of polymers. See DOI: https://doi.org/10.1039/d4py00774c

trolled cationic polymerization system employing $Mn_2(CO)_{10}$ as a photoinitiator and benzyl bromide as an initiator. ¹¹ Zhou also developed a photocontrolled living cationic polymerization of *p*-MOS utilizing a triarylmethyl cation and a phosphate. ¹²

In 2015, cationic RAFT polymerization emerged as a powerful and versatile method for living cationic polymerization. 13,14 The remaining thiocarbonyl thio chain ends of the polymers synthesized via this approach can be utilized not only for cationic chain extension but also for radical chain extension. This versatility allows for the combination of different polymerization mechanisms to prepare various block copolymers. 15 Moreover, the photoinduced version of this technique has demonstrated excellent control over polymerization, along with superior temporal and spatial control. To date, various initiating systems have been developed. For example, Fors's group initially employed pyrylium salts as photocatalysts and later extended their work to iridium-based catalysts to achieve enhanced temporal control. 16,17 Liao's group developed a series of organocatalytic cationic RAFT polymerization with strict temporal control utilizing various phosphonium salts. 18-21 Additionally, Kamigaito's group reported the use of a series of acridinium salts as photoredox organocatalysts for photomediated cationic RAFT polymerization.²²

Our group has also developed several photoinduced cationic RAFT polymerization by using metal carbonyl compounds as photoinitiators. ^{23–25} Recently, we integrated free radical promoted cationic polymerization (FRPCP) with cationic RAFT polymerization to create a photoinduced 3D printing system capable of conveniently fabricating 'living' objects. ^{26–29} FRPCP is a well-established method for achieving cationic polymerization under mild irradiation conditions, employing photosensitive dyes and onium salts. ³⁰ Upon excitation, these dyes activate onium salts by energy transfer or electron transfer, subsequently inducing cationic polymerization. Numerous photoinitiation systems based on organic and organometallic compounds have been reported, demonstrating excellent efficiency in photoinitiated cationic polymer

Fig. 1 Radical sources used for radical promoted cationic RAFT polymerization.

ization. The incorporation of a cationic RAFT agent into FRPCP provides excellent control over polymerization. Moreover, the diverse photoinitiating systems available for FRPCP offer various options for photoinduced cationic RAFT polymerization.

However, the range of photoinitiators available for this method remains limited (Fig. 1). Here, we demonstrate a RPC-RAFT system using a combination of photoredox catalysts and diphenyliodonium hexafluorophosphate (DPI) as initiating systems, offering alternative methods for RPC-RAFT polymerization under different light wavelengths and for photocuring applications.

Results and discussion

Tris(2-phenylpyridine) iridium $(Ir(ppy)_3)$ was initially chosen as the photosensitizer due to its extensive use in reversible

(RDRP), 31,32 deactivation radical polymerization Isobutoxyethyl N,N-diethyl dithiocarbamate (DTCB) was employed as the cationic RAFT agent because of its excellent controllability in cationic RAFT polymerization. 14 We first screened the polymerization of isobutyl vinyl ether (IBVE) in various solvents under the conditions of [IBVE]₀/[DTCB]₀/ $[DPI]_0/[Ir(ppy)_3]_0 = 100/1/0.1/0.0001$. As shown in Table S1,† controlled molecular weight and narrow molecular weight distribution (MWD) of the obtained PIBVE were achieved in all the tested solvents, including dichloromethane (DCM), toluene, hexane and ethyl acetate (EA), although the polymerization rates varied. The polymerization in DCM proceeded faster than that in bulk or other solvents, likely due to the better solubility of DPI in polar solvents. Notably, significant heat release was observed during polymerization in DCM and the bulk (Table S1,† entries 1 and 2) due to the rapid polymerization rate. Therefore, toluene was selected as the solvent for further studies because of its moderate polymerization rate.

As summarized in Table 1, we investigated the impact of each component on the polymerization process. The polymerization rate decreased with decreasing amounts of DPI, and no polymerization occurred in the absence of DPI, indicating that DPI is essential for generating initial initiating cations (Table 1, entries 1–4). Moreover, increasing the amount of Ir (ppy)₃ accelerated the polymerization, likely by enhancing the generation of initiating cations (Table 1, entries 5 and 6). Remarkably, polymerization occurred even in the absence of Ir(ppy)₃ (Table 1, entry 7), suggesting direct photolysis of DPI (Fig. S3†),⁵ since no polymerization was observed in the dark (Table 1, entry 8). Furthermore, the impact of the RAFT agent on the polymerization was examined (Table 1, entries 9–11). The molecular weight could be finely tuned by adjusting the molar ratio between IBVE and DTCB. The experimental mole-

Table 1 Polymerization of IBVE in toluene under various conditions at 25 °C under a 450 nm LED light

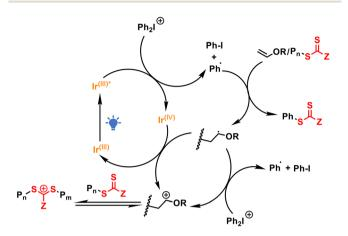
OʻBu +	Me S NEt ₂	DPI, Ir(ppy) ₃ Me O'Bu O'Bu S	
IBVE	DTCB	PIBVE	

Entry	$[IBVE]_0/[DTCB]_0/[DPI]_0/[Ir(ppy)_3]_0$	Time	Conv. (%)	$M_{ m n,th}^{\ a} \left({ m g \ mol}^{-1} \right)$	$M_{\mathrm{n,SEC}}^{b}\left(\mathrm{g\ mol}^{-1}\right)$	Đ
1	100/1/0.2/0.0001	40 min	96.3	9900	9900	1.15
2	100/1/0.1/0.0001	50 min	98.7	10 100	10 400	1.12
3	100/1/0.01/0.0001	120 min	95.4	9800	9600	1.13
4	100/1/0/0.0001	24 h	_	_	_	_
5	100/1/0.1/0.01	5 min	96.3	9900	9900	1.15
6	100/1/0.1/0.001	15 min	95.4	9800	9600	1.13
7	100/1/0.1/0	120 min	98.6	10 100	11 100	1.12
8^c	100/1/0.1/0.0001	24 h	_	_	_	_
9	50/1/0.1/0.0001	50 min	98.5	5200	5700	1.12
10	200/1/0.1/0.0001	50 min	98.5	19 900	18 000	1.14
11	500/1/0.1/0.0001	230 min	98.8	49 700	31 200	1.31
12	100/0/0.1/0.0001	80 min	98.9	9900	48 300	1.63

^a Calculated based on conversion $(M_{n,th} = [M]_o/[CTA]_o \times M_{IBVE} \times conversion + M_{DTCB})$. ^b Determined by tetrahydrofuran (THF) SEC using polystyrene (PS) calibration. ^c Polymerization in the dark.

Polymer Chemistry Communication

cular weight becomes much lower than theoretical value when targeting higher DP (Table 1, entry 11), which can be attributed to increased chain transfer reaction.³³



Scheme 1 Proposed mechanism for RPC-RAFT polymerization by photo electron transfer reaction.

Polymerization in the absence of DTCB resulted in PIBVE with a much greater molecular weight and broad MWD (Table 1, entry 12), demonstrating the essential role of the RAFT process in achieving controlled polymerization. The proposed polymerization mechanism is illustrated in Scheme 1. Upon visible light irradiation, the photocatalyst Ir (ppy)₃ reaches its excited state and is then oxidized by DPI through a photoinduced electron/energy transfer (PET) reaction,^{34,35} reducing DPI and generating an aryl radical. This aryl radical adds to the monomer or RAFT agent to form a vinyl ether-type radical,^{3,36} which further reacts with DPI or Ir(IV) to generate the initiating cation for cationic RAFT polymerization.

The polymerization kinetics were investigated under optimized conditions ([IBVE] $_0$ /[DTCB] $_0$ /[DTCB] $_0$ /[Ir(ppy) $_3$] $_0$ = 100/1/0.01/0.0001) using a 450 nm LED at -30 °C in toluene and DCM (v/v = 9:1), which eliminates the solubility problem of DPI. As depicted in Fig. 2A, an induction period was observed in the semilogarithmic plot of monomer concentration *versus* polymerization time, likely due to the low concentration of Ir (ppy) $_3$, which may result in insufficient decomposition of DPI.

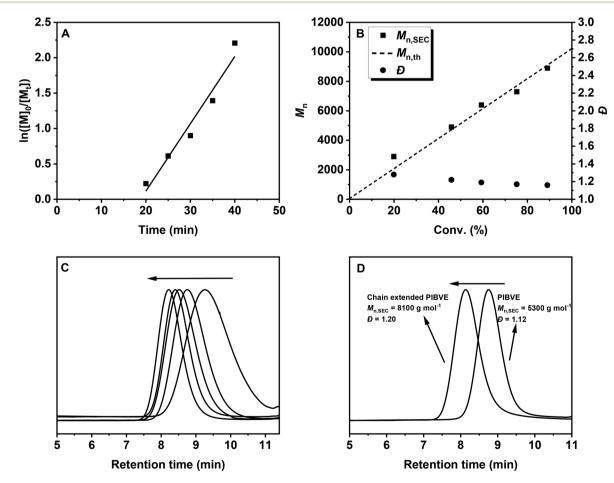


Fig. 2 Polymerization of IBVE with $[IBVE]_0/[DTCB]_0/[DPI]_0/[Ir(ppy)_3]_0 = 100/1/0.01/0.0001$ under a 450 nm blue LED at -30 °C in toluene and DCM (v/v = 9:1), $V_{IBVE} = 1$ mL, $V_{Solvent} = 1$ mL. (A) $ln([M]_0/[M]_t)$ versus time. (B) Molecular weight (M_n) and molecular weight distribution (D) versus monomer conversion; (C) SEC traces of the obtained PIBVE; (D) SEC traces of the PIBVE before and after chain extension.

Communication

The polymerization rate can be improved by increasing the concentration of Ir(ppy)₃ (Fig. S4†). Moreover, the polymerization rate dramatically decreased in the absence of Ir(ppy)₃ (Fig. S5†), suggesting the important role of the photocatalyst. Fig. 2B shows that controlled molecular weights and narrow MWDs were achieved during polymerization, with the molecular weights aligning well with the theoretical values. In addition, the SEC traces shifted smoothly to higher molecular weight regions with increasing monomer conversion (Fig. 2C). Furthermore, an in situ chain extension experiment was performed to evaluate the living nature of the polymerization. As shown in Fig. 2D, the clear shift in the SEC trace after the addition of a second monomer demonstrates successful chain extension, consistent with the characteristics of a 'living' polymerization.

Then, proton nuclear magnetic resonance (1H NMR) and matrix-assisted laser desorption time-of-flight mass spectrometry (MALDI-TOF MS) were used to analyze the chain-end structure of the obtained PIBVE. The characteristic peak at 6 ppm in the ¹H NMR spectrum, corresponding to the proton at the carbon connected to the sulfur in the dithiocarbamateterminated chain end, confirmed the successful RAFT process (Fig. 3A). Moreover, the signal of aryl group was also found at around 7.2 ppm (peak j), further confirming the radical addition process between the aryl radical and monomer. The main series of peaks in the MALDI-TOF MS spectrum were attributed to PIBVE with a hydrogen-terminated chain end, likely resulting from the decomposition of the terminal RAFT agent during the MALDI-TOF MS process (Fig. 3B). These data confirm the relatively high chain-end fidelity of the PIBVE prepared by this method.

The monomer scope was then expanded using the optimized conditions. The results are summarized in Table 2. Controlled molecular weights and narrow MWDs were

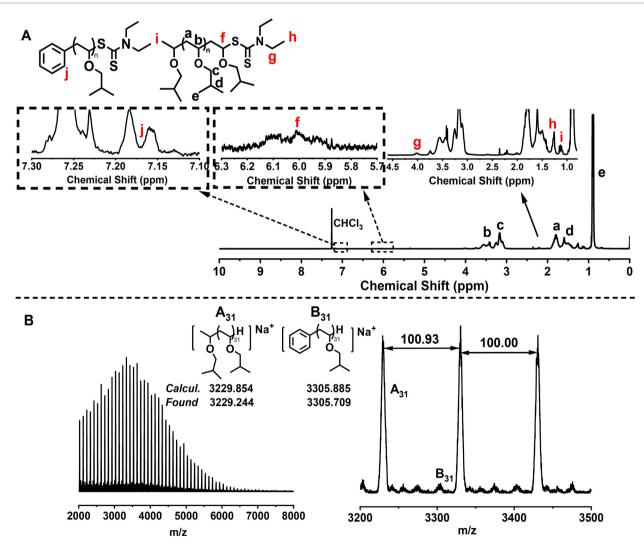


Fig. 3 (A) 1 H NMR spectrum of PIBVE ($M_{n}=5700~g~mol^{-1}$, D=1.07) and (B) MALDI-TOF MS spectrum of PIBVE ($M_{n}=5700~g~mol^{-1}$, D=1.07) obtained from the polymerization of IBVE with a molar ratio of $[IBVE]_0/[DTCB]_0/[DPI]_0/[Ir(ppy)_3]_0 = 100/1/0.1/0.0001$ at 25 °C, $V_{IBVE} = 1$ mL, $V_{toluene} = 1$ 1 mL.

Polymer Chemistry Communication

Table 2 Polymerization of various monomers in toluene with molar ratio $[monomer]_0/[DTCB]_0/[DPI]_0/[Ir(ypp)_3]_0 = 100/1/0.1/0.0001$ in toluene at 25 °C under a 450 nm LED

<u></u>	∕°o∕∾ /	O NEVE	VO [↑]	CI-EV		/E
Entry	Monomer	Time (min)	Conv. (%)	$M_{ m n,th}^{a}$ (g mol ⁻¹)	$M_{ m n,SEC}^{b}$ (g mol ⁻¹)	Đ
1	BVE	40	96.4	9900	12 600	1.13
2	EVE	20	94.2	7000	8100	1.20
3	PVE	20	98.7	8700	11 300	1.10
4	Cl-EVE	70	90.9	10 000	9900	1.24
5	CyVE	10	94.9	12 200	10 100	1.43

^a Calculated based on conversion $(M_{\rm n,th} = [\rm M]_0/[\rm CTA]_0 \times M_{\rm monomer} \times \rm conversion + M_{\rm DTCB})$. ^b Determined by tetrahydrofuran (THF) SEC using polystyrene (PS) calibration.

Table 3 Polymerization of IBVE in toluene with a molar ratio of [IBVE]₀/ $[DTCB]_0/[DPI]_0/[ZnTPP]_0 = X/1/0.1/0.001$ in toluene at 25 °C under a 630 nm LED

O'Bu + Me S NEt ₂			Me Me MED	Me S NEt ₂ O'Bu O'Bu S		
Entry	X	Time	Conv.	$M_{\rm n,th}^{a}$ (g mol ⁻¹)	$M_{ m n,SEC}^{b}$ (g mol ⁻¹)	Đ
1	50	120 min	98.6	5200	5500	1.11
2	200	120 min	97.3	19 700	15 900	1.15
3	500	300 min	98.4	49 400	29 100	1.23
4	100	24 h	_	_	_	_

^a Calculated based on conversion $(M_{n,th} = [M]_0/[CTA]_0 \times M_{IBVE} \times conver$ sion + $M_{\rm DTCB}$). ^b Determined by tetrahydrofuran (THF) SEC using polystyrene (PS) calibration.

observed for the polymerization of various vinyl ethers, including butyl vinyl ether (BVE), ethyl vinyl ether (EVE), propoxy ethylene (PVE), 2-chloroethyl vinyl ether (Cl-EVE) and cyclohexyl vinyl ether (CyVE) (Table 2, entries 1-5), indicating the versatility of this method.

Zinc tetraphenylporphyrin (ZnTPP) is a red light-responsive photoredox catalyst, which has been widely used for PET-RAFT polymerization as an alternative substitute of Ir (ppy)₃.³⁷ Here we also examined the utilization of ZnTPP for RPC-RAFT polymerization to expand the light wavelength. As shown in Table 3, well-defined PIBVEs with controlled molecular weights and narrow MWDs were obtained under irradiation of red LED ($\lambda_{\text{max}} = 630 \text{ nm}, 0.25 \text{ mW cm}^{-2}$). Furthermore, no polymerization occurred after 24 h in the absence of ZnTPP (Table 3, entry 4), suggesting the photocatalyst plays an important role for initiating the polymerization.

Finally, we applied this polymerization method for photocuring. As depicted in Fig. 4, a photomask with the transparent slit word 'RAFT' was placed on a glass container filled with printing resins consisting of DDE, DTCB, DPI, and $Ir(ppy)_3$ at a molar ratio of $[DDE]_0/[DTCB]_0/[DPI]_0/[Ir(ppy)_3]_0 =$ 100/1/0.1/0.01. Blue LED light ($\lambda_{\text{max}} = 450 \text{ nm}, 1.5 \text{ mW cm}^{-2}$) was then projected onto the photomask for 1 minute. After removing the photomask and unreacted solution, the clear 3D word 'RAFT' was observed (Fig. 4A). Similarly, red LED light ($\lambda_{\text{max}} = 630 \text{ nm}$, 1.5 mW cm⁻²) was used for the photocuring of resins with ZnTPP instead of Ir(ppy)3 (Fig. 4B). A longer curing time was required in this case, which could be due to the lower catalytic efficiency of ZnTPP. Overall, these results demonstrate successful photocuring of the RAFT resins under visible light.

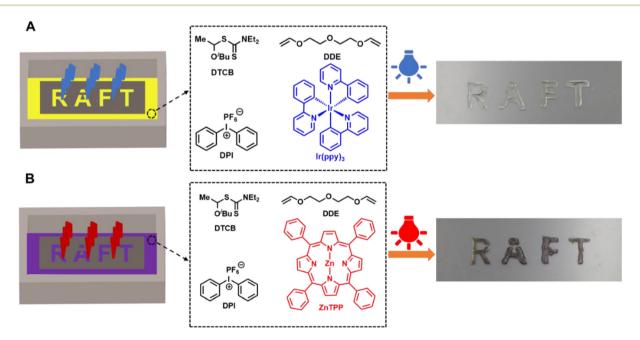


Fig. 4 Photocuring using a photomask with an (A) blue LED at a molar ratio of [DDE]₀: [DTCB]₀: [DPI]₀: [DPI]₀: [DPI]₀: 1: 0.1: 0.01 for 1 minute and (B) red LED $[DDE]_0/[DTCB]_0/[DPI]_0/[ZnTPP]_0 = 100/1/0.2/0.1$ for 5 minutes.

Conclusion

Communication

In this study, we demonstrated successful RPC-RAFT polymerization using Ir(ppy)₃ or ZnTPP as photoredox catalysts under visible light. The polymerization of various vinyl ethers under optimized conditions achieved controlled molecular weights and narrow MWDs, showcasing the versatility of this method. Our kinetic investigations revealed the importance of DPI as an initiator and the role of Ir(ppy)₃ in accelerating the polymerization process. Furthermore, successful chain extension experiments confirmed the "living" nature of the polymerization. We also successfully applied this method to photocuring, creating well-defined 3D structures under both blue and red light. This highlights the potential of this technique for advanced manufacturing applications, such as 3D printing of "living" materials. Overall, our findings provide valuable insights into the development of efficient, visible-lightinduced RAFT polymerization systems and their practical applications in polymer chemistry.

Data availability

The data supporting this article have been included as part of the ESI.†

Conflicts of interest

There are no conflicts to declare.

Acknowledgements

This work was supported by the National Natural Science Foundation of China (no. 22371199), Suzhou Cutting-edge Technology Research Project (SYG202350), the Priority Academic Program Development (PAPD) of Jiangsu Higher Education Institutions and the Program of Innovative Research Team of Soochow University.

References

- 1 K. Satoh, Z. Sun, M. Uchiyama, M. Kamigaito, J. Xu and C. Boyer, *Polym. J.*, 2020, **52**, 65–73.
- 2 Y. Zhou, J. Li, Y. Wu and Z. Luo, *Chem. Rev.*, 2020, 5, 2950–3048.
- 3 P. Xiao, J. Zhang, F. Dumur, A. Tehfe, F. Morlet-Savary, B. Graff, D. Gigmes, P. Fouassier and J. Lalevée, *Prog. Polym. Sci.*, 2015, 41, 32–66.
- 4 P. Garra, C. Dietlin, F. Morlet-Savary, F. Dumur, D. Gigmes, J. P. Fouassier and J. Lalevée, *Prog. Polym. Sci.*, 2019, **94**, 33–56.
- 5 J. V. Crivello, J. Polym. Sci., Part A: Polym. Chem., 1999, 37, 4241–4254

- 6 Q. Michaudel, V. Kottisch and B. P. Fors, *Angew. Chem., Int. Ed.*, 2017, 56, 9670–9679.
- 7 C. Aydogan, G. Yilmaz, A. Shegiwal, D. M. Haddleton and Y. Yagci, *Angew. Chem., Int. Ed.*, 2022, **61**, 2411–2425.
- 8 K. Kaya, H. C. Kiliclar and Y. Yagci, Eur. Polym., 2023, 45, 1022–1336.
- 9 X. Feng, R. Liu, L. Liu, Y. Jin, Q. Shi, P. Yan and Y. Wu, J. Polym. Sci., 2023, 61, 2411–2425.
- 10 A. J. Perkowski, W. You and D. A. Nicewicz, J. Am. Chem. Soc., 2015, 137, 7580-7583.
- 11 M. Ciftci, Y. Yoshikawa and Y. Yagci, *Angew. Chem., Int. Ed.*, 2017, **56**, 519–523.
- 12 L. Wang, Y. Xu, Q. Zuo, H. Dai, L. Huang, M. Zhang, Y. Zheng, C. Yu, S. Zhang and Y. Zhou, *Nat. Commun.*, 2022, **13**, 3621.
- 13 M. Uchiyama, K. Satoh and M. Kamigaito, *Angew. Chem., Int. Ed.*, 2015, **54**, 1924–1928.
- 14 M. Uchiyama, K. Satoh and M. Kamigaito, *Giant*, 2021, 5, 2666–5425.
- 15 M. Kamigaito and M. Sawamoto, *Macromolecules*, 2020, 53, 6749–6753.
- 16 V. Kottisch, Q. Michaudel and B. P. Fors, J. Am. Chem. Soc., 2016, 138, 15535–15538.
- 17 V. Kottisch, M. J. Supej and B. P. Fors, *Angew. Chem., Int. Ed.*, 2018, 57, 8260–8264.
- 18 Z. Yang, W. Xiao, X. Zhang and S. Liao, *Polym. Chem.*, 2022, 13, 2776–2781.
- 19 Z. Yang, J. Chen and S. H. Liao, ACS Macro Lett., 2022, 11, 1073–1078.
- 20 X. Zhang, Y. Jiang, Q. Ma, S. Hu and S. Liao, *J. Am. Chem. Soc.*, 2021, **143**, 6357–6362.
- 21 Z. Yang, X. Zhang, Y. Jiang, Q. Ma and S. Liao, *Sci. China: Chem.*, 2021, **65**, 304–308.
- 22 M. Matsuda, M. Uchiyama, Y. Itabashi, K. Ohkubo and M. Kamigaito, *Polym. Chem.*, 2022, **13**, 1031–1039.
- 23 J. Li, A. Kerr, S. Häkkinen, T. Floyd, M. Zhang, X. Pan, X. Zhu, S. Perrier and J. Zhu, *Polym. Chem.*, 2020, **11**, 2724– 2731
- 24 J. Li, A. Kerr, Q. Song, J. Yang, S. Hakkinen, X. Pan, Z. Zhang, J. Zhu and S. Perrier, ACS Macro Lett., 2021, 10, 570–575.
- 25 J. Li, M. Chen, X. Lin, Q. Li, W. Zhang, G. Jin, X. Pan, J. Zhu and X. Zhu, ACS Macro Lett., 2020, 9, 1799– 1805.
- 26 B. Zhao, J. Li, X. Pan, Z. Zhang, G. Jin and J. Zhu, ACS Macro Lett., 2021, 10, 1315–1320.
- 27 B. Zhao, J. Li, Z. Li, X. Lin, X. Pan, Z. Zhang and J. Zhu, *Macromolecules*, 2022, 55, 7181–7192.
- 28 B. Zhao, J. Li, G. Li, X. Yang, S. Lu, X. Pan and J. Zhu, Small, 2023, 19, 1613–5810.
- 29 B. Zhao, J. Li, X. Yang, S. He, X. Pan and J. Zhu, ACS Appl. Polym. Mater., 2024, 6, 1584–1591.
- 30 M. A. Tasdelen, J. Lalevée and Y. Yagci, *Polym. Chem.*, 2020, **11**, 1111–1121.

31 N. Corrigan, S. Shanmugam, J. Xu and C. Boyer, *Chem. Soc. Rev.*, 2016, 45, 6165–6212.

Polymer Chemistry

- 32 M. D. Nothling, Q. Fu, A. Reyhani, S. Allison-Logan, K. Jung, J. Zhu, M. Kamigaito, C. Boyer and G. G. Qiao, *Adv. Sci.*, 2020, 7, 2001656.
- 33 S. W. Spring, J. H. Hsu, R. J. Sifri, M. S. Yang, C. S. Cerione, H. Lambert, J. C. Ellison and B. P. Fors, *J. Am. Chem. Soc.*, 2022, 144, 15727–15734.
- 34 S. Dadashi-Silab, S. Doran and Y. Yagci, *Chem. Rev.*, 2016, 116, 10212–10275.
- 35 M. L. Allegrezza and D. Konkolewicz, *ACS Macro Lett.*, 2021, **10**, 433–446.
- 36 J. Lalevee, N. Blanchard, M. A. Tehfe, M. Peter, F. Morlet-Savary and J. P. Fouassier, *Macromol. Rapid Commun.*, 2011, 32, 917–920.
- 37 S. Shanmugam, J. T. Xu and C. Boyer, *J. Am. Chem. Soc.*, 2015, **137**, 9174–9185.