Chemical Science



EDGE ARTICLE

View Article Online
View Journal | View Issue



Cite this: Chem. Sci., 2017, 8, 1551

Chemoselective oxidation of aryl organoboron systems enabled by boronic acid-selective phase transfer†

John J. Molloy,^a Thomas A. Clohessy,^{ab} Craig Irving,^a Niall A. Anderson,^b Guy C. Lloyd-Jones^c and Allan J. B. Watson*^a

We report the direct chemoselective Brown-type oxidation of aryl organoboron systems containing two oxidizable boron groups. Basic biphasic reaction conditions enable selective formation and phase transfer of a boronic acid trihydroxyboronate in the presence of boronic acid pinacol (BPin) esters, while avoiding speciation equilibria. Spectroscopic investigations validate a base-promoted phase-selective discrimination of organoboron species. This phenomenon is general across a broad range of organoboron compounds and can also be used to invert conventional protecting group strategies, enabling chemoselective oxidation of BMIDA species over normally more reactive BPin substrates. We also demonstrate the selective oxidation of diboronic acid systems with chemoselectivity predictable a priori. The utility of this method is exemplified through the development of a chemoselective oxidative nucleophile coupling.

reactive organoboron compound.

Received 7th September 2016 Accepted 25th October 2016

DOI: 10.1039/c6sc04014d

www.rsc.org/chemicalscience

Introduction

The use of di- and multi-boron containing systems has become a powerful approach for the rapid synthesis of highly functionalized molecules from readily accessible starting materials.^{1,2} Chemoselectivity in these systems is currently achieved using only two approaches. Firstly, B-protecting groups render a specific boron unit unreactive under the prevailing reaction conditions. Widely used B-protecting groups include N-methyliminodiacetic acid (MIDA) esters,3 diaminonaphthalene potassium (DAN)-based aminoboranes,4 and trifluoroborates (RBF₃K) (Scheme 1a).5-7 Secondly, self-activation/protection mechanisms allow discrimination of geminal and vicinal diboron compounds, enabling chemoselectivity within superficially equivalent systems (Scheme 1b).8-10

B-protecting groups are the most widely adopted strategy and are compatible with sp, sp², and sp³ organoborons,¹⁻⁷ while self-activation/protection is only applicable with sp³ organoborons.^{1,8,9} Accordingly, chemoselectivity within systems containing more than one aryl organoboron compound is currently only achievable by employing a suitable protecting group strategy. Based on

the broadly similar reactivity profiles of boronic acids and

esters, and the added complication of speciation equilibria, establishing chemoselective control within mixed organoboron

systems represents a significant challenge. However, the identi-

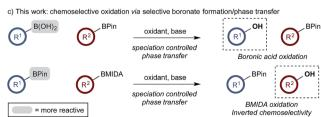
fication of new chemoselective control mechanisms would be a fundamental advance, enabling the design and development of

new synthetic methods for systems containing more than one

selectivity within systems containing two unprotected aryl

Here, we establish a new method for achieving chemo-

b) Previous work: chemoselectivity via self-activation/protection (Hall, Morken, Shibata)



Scheme 1 Chemoselective reactions of diboron systems.

支B

BF₃K

^aDepartment of Pure and Applied Chemistry, WestCHEM, University of Strathclyde, 295 Cathedral Street, Glasgow, G1 1XL, UK. E-mail: allan.watson.100@strath.ac.uk ^bGlaxoSmithKline, Medicines Research Centre, Gunnels Wood Road, Stevenage, SG1 2NY, UK

^{&#}x27;School of Chemistry, University of Edinburgh West Mains Road, Edinburgh, EH9 3JJ,

 $[\]dagger$ Electronic supplementary information (ESI) available: Experimental procedures, assay details and spectra, characterization data for all compounds. See DOI: 10.1039/c6sc04014d

organoboron compounds. Specifically, we show that chemoselective oxidation of aryl boronic acid/BPin systems can be achieved by selective boronate phase transfer while controlling potential solution speciation processes (Scheme 1c). In addition, we show that this approach can formally invert conventional chemoselectivity profiles using established MIDA protecting group chemistry. Spectroscopic investigations of the biphasic reactions provide insight into the mechanism by which chemoselectivity is achieved and how this may be predicted *a priori*.

Results and discussion

To probe chemoselectivity in systems containing two non-protected aryl organoboron compounds we selected a workhorse reaction. The Brown oxidation of an organoboron compound to the corresponding alcohol or phenol is a fundamental method within the synthetic organic chemistry toolbox. 11,14 Boronic acids and esters are typically rapidly and indiscriminately oxidized and, consequently, chemoselective oxidation of a system containing two reactive organoboron compounds is unknown.

In the general sense, small differences in reactivity of boronic acids and esters have been observed, albeit in non-competitive systems. Accordingly, to initiate this study, we examined the oxidation of naphthyl boronic acid **1a** and BPin ester **1b** under a variety of reaction conditions. Common oxidants such as H₂O₂, NaBO₃, *m*-CPBA provided an uncontrollable oxidation from which no useful rate discrimination was observed (a range of oxidants and reaction conditions were surveyed, see ESI†). However, milder oxidants were useful and, in particular, a small rate difference favoring a more rapid oxidation of **1a** was found using Oxone® under biphasic reaction conditions (Scheme 2 and Chart 1). Specifically, the oxidation of **1a** appeared to show a significant conversion in the burst phase while the oxidation of **1b** exhibited a more linear profile.

Based on the observed reactivity profiles in the non-optimized, non-competitive system, we considered it might be possible to leverage chemoselectivity in the corresponding mixed system (*i.e.*, containing both a boronic acid and BPin ester). However, translating these reaction conditions to a model system consisting of **1a** and BPin **2b** provided high conversion but with only trace levels of chemoselectivity (Table 1, entry 1).

In a purely organic medium (THF), no conversion was observed either in the absence or presence of base (entries 2 and 3 – a range of bases was evaluated, see ESI†), likely due to the poor solubility of Oxone®.¹6 However, upon addition of K₃PO₄ to the original biphasic system (*i.e.*, entry 1), we immediately noted moderate conversion, now with significant levels of

Scheme 2 Oxidation of 1a and 1b using Oxone®.

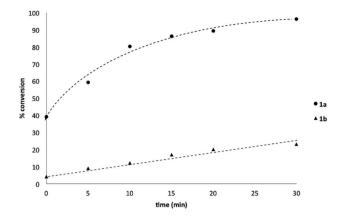


Chart 1 Oxidation of 1a and 1b using Oxone® under biphasic reaction conditions (THF/ H_2O) over 30 min at 350 rpm (*vide infra*). Determined by HPLC using an internal standard, see ESI.†8

Table 1 Chemoselective oxidation of B(OH)₂ 1a vs. BPin 2b: reaction optimization

Entry	Base	Temp. (°C)	Solvent	Conv. $(1c : 2c)^a$
1	_	20	THF/H ₂ O (1:1)	95% (1.1:1)
2	_	20	THF	0%
3	K_3PO_4	20	THF	0%
4	K_3PO_4	20	$THF/H_2O(1:1)$	54% (13.5:1)
5	K_3PO_4	60	$THF/H_2O(1:1.5)$	81% (18:1)
6	K ₃ PO ₄	70	$CPME/H_2O(1:1.5)$	100% (>99:1)

^a Determined by HPLC analysis using an internal standard. See ESI.†

chemoselectivity for the desired oxidation of **1a** (entry 4). A systematic evaluation of the reaction medium composition and temperature (see ESI†) revealed that conversion and chemoselectivity could both be improved using additional $\rm H_2O$ at 60 °C (entry 5). A solvent survey revealed CPME as the optimum organic phase that allowed quantitative oxidation of the boronic acid and with very high levels of chemoselectivity at 70 °C under basic biphasic reaction conditions (entry 6 – a range of solvents was evaluated, see ESI†). ¹⁶

Determination of the origin of chemoselectivity

Basic biphasic reaction conditions allow chemoselective oxidation of boronic acid **1a** over BPin **2b**. While a small difference in rate using **1a** and **1b** was observed in the noncompetitive system (Chart 1), oxidation was non-selective in the equivalent mixed organoboron system (Table 1, entry 1), suggesting that kinetic discrimination based on reactivities of the organoboron reagents with the oxidant was not the origin of the observed selectivity.

Several other data were notable: (i) Oxone® is poorly soluble in organic solvents¹⁷ and in the absence of H₂O, no reaction was

Edge Article Chemical Science

observed (Table 1, entries 2 and 3) suggesting a phase transfer process; (ii) speciation behavior of 1a and 2b was observed in similar basic biphasic media resulting in pinacol transfer to produce a mixture of 1a, 1b, 2a, and 2b in approx. 1:1:1:1 ratio (Scheme 3), accordingly, pinacol exchange is avoided under the optimized reaction conditions; 11-13,18 (iii) chemoselectivity counter-intuitively increased with increasing temperature (Table 1); and (iv) shearing profoundly impacted the chemoselectivity of oxidation with high stirring rates resulting in lower chemoselectivity and vice versa. The impact of stirring rate was clearly seen in the change of reaction profile of BPin oxidation where increasing the stirring rate changed the reaction profile from linear at 350 rpm to exhibiting a burst phase at 900 rpm similar to the oxidation of 1a (Chart 2).19

In relation to speciation (Scheme 3), full equilibration was observed to occur in ca. 1 h. Since the oxidation reaction also proceeds to completion in 1 h, we surmise that chemoselectivity is aided by Le Chateliers's principle, i.e., consumption of 1a via oxidation inhibits diol exchange and enforces high levels of chemoselectivity.

Based on all of the above, we suspected that oxidation was taking place via a phase transfer process where the boronic acid was selectively transported to and oxidized in the aqueous phase with the equivalent process for the BPin ester much slower in comparison.

Hall has shown that various polyols can be used to stoichiometrically transfer boronic acids to an aqueous phase as their boronate derivatives to allow purification by phase separation²⁰ as well as providing a method for bioconjugation.²¹ No such phase-transfer catalyst was employed in the present oxidation; however, boronates are considerably more soluble in

Speciation equilibria of 1a and 2b in a basic biphasic Scheme 3 medium

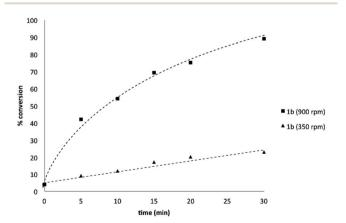


Chart 2 Oxidation of 1b to 1c using Oxone® under biphasic reaction conditions (THF/H₂O) over 30 min at 350 and 900 rpm. Determined by HPLC using an internal standard, see ESI.†§

aqueous media than organic,10 suggesting chemoselective boronate formation could be taking place (boronic acid over BPin)²² while avoiding speciation processes in the basic biphasic medium. Boronic esters are more Lewis acidic than boronic acids;23 therefore, selective boronic acid trihydroxyboronate formation must be under kinetic control – this is typically a very rapid (practically barrier-less) process.24 To confirm this hypothesis, we undertook detailed analysis of the basic biphasic reaction mixture.

1. HPLC analysis. The organic and aqueous phases of various relevant biphasic mixtures were analyzed by HPLC using a calibrated internal standard to allow quantitative determination of phase distribution (Table 2).

In the absence of any inorganics, both 1a and 2b were confined to the organic phase (entry 1). However, addition of K₃PO₄ immediately distorted this distribution, with ca. 1:1 distribution of 1a in each phase but with no effect on the distribution of 2b (entry 2). The concentration of 1a in the aqueous phase increased with temperature, reaching ca. 70% at the optimum reaction temperature of 70 °C, with the distribution of 2b again remaining unchanged throughout (entries 2-4). Addition of Oxone®-relevant inorganics (without the active oxidant, KHSO₅)²⁵ had no effect on the distribution of either 1a or 2b at any temperature, with similar results to that observed in the absence of any inorganics (entries 5-7 vs. entry 1). In the presence of K₃PO₄, KHSO₄, and K₂SO₄, 1a was once again observed to distribute in both phases, up to ca. 1:1 at 70 $^{\circ}$ C, while 2b remained confined to the organic phase, even at elevated temperatures (entries 8-10). The lower concentration of 1a in the aqueous phase in the presence of all inorganics may be attributable to buffering. Lastly, no speciation behavior (i.e., diol transfer, see Scheme 3) was observed throughout. However, it should be noted that speciation (diol transfer) was observed when mixtures of 1a and 2a were left for extended time periods at elevated temperatures.

2. NMR analysis. While HPLC analysis allowed quantification of 1a and 2b in each phase, determination of speciation (neutral and charged species) was not possible; i.e., whether 1a/ 2b existed as the neutral boronic acid/ester species or their cognate hydroxyboronates in the aqueous phase and the relationship, if any, between these in the presence of the added inorganics. A complementary analysis was therefore conducted using a series of biphasic NMR experiments in which a single phase could be observed in isolation (see ESI for full details†).

Initial control experiments were informative and provided further empirical evidence to support selective hydroxyboronate formation. Specifically, while trihydroxyboronate 1d could be formed using aq. K₃PO₄, BPin hydroxyboronate 2e was not observed under similar conditions. Indeed, 2e was only observed upon treatment with aq. KOH, which also led to extensive hydrolysis,26 generating the corresponding boronic acid 2a and, consequently, its trihydroxyboronate derivative. This supported the hypothesis that under the reaction conditions, boronic acid trihydroxyboronates may be formed selectively, thereby allowing selective phase transport and subsequent chemoselective oxidation.

Table 2 Phase distribution of 1a and 2b in the presence of relevant inorganics and with temperature variation

		Temp. (°C)	Organic: aqueous a (%)	
Entry	Inorganics		1 a	2 b
1	_	20, 50, 70	>99:1	>99:1
2	$\mathrm{K_{3}PO_{4}}$	20	54:46	>99:1
3	K_3PO_4	50	46:54	96:4
4	K_3PO_4	70	29:71	98:2
5	$KHSO_4, K_2SO_4$	20	>99:1	>99:1
6	$KHSO_4$, K_2SO_4	50	>99:1	>99:1
7	$KHSO_4, K_2SO_4$	70	98:2	>99:1
8	K_3PO_4 , $KHSO_4$, K_2SO_4	20	67:33	>99:1
9	K_3PO_4 , $KHSO_4$, K_2SO_4	50	59:41	>99:1
10	K ₃ PO ₄ , KHSO ₄ , K ₂ SO ₄	70	54:46	>99:1

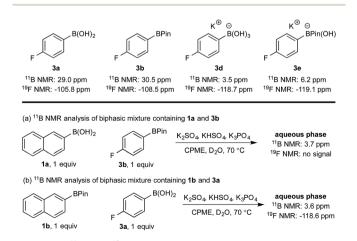
¹¹B NMR analysis of the aqueous phase of the biphasic monoboron system containing **1a** and relevant inorganics (again without KHSO₅) showed the presence of a single boron species with a resonance at 3.7 ppm, consistent with trihydroxyboronate **1d** (Scheme 4a) while no signal was detected in the aqueous phase for the equivalent experiment using only **2b** (Scheme 4b). Analysis of the corresponding model system containing both **1a** and **2b** revealed a single signal in the aqueous phase at 3.7 ppm, consistent with **1d** (Scheme 4c). This analysis agreed with the HPLC data (Table 2) and also supported selective phase transport of **1a** to the aqueous phase as its trihydroxyboronate derivative, **1d**.²⁷ No charged species (**1d** or **2e**) or anhydride formation were observed in a complementary analysis of the organic phase – only the neutral species (**1a** and **2b**) were observed.

BPin(OH) 2b ¹¹B NMR: 3.7 ppm ¹¹B NMR: 6.0 ppm 11B NMR: 29.7 ppm (a) 11B NMR analysis of biphasic mixture containing 1a aqueous phase K₂SO₄, KHSO₄, K₃PO₄ ¹¹B NMR: 3.7 ppm CPME or CDCIa D₂O, 70 °C (b) 11B NMR analysis of biphasic mixture containing 2b K2SO4, KHSO4, K3PO4 aqueous phase ¹B NMR: no signa CPME or CDCI₃ D₂O, 70 °C (c) 11B NMR analysis of biphasic mixture containing 1a and 2b K₂SO₄, KHSO₄, K₃PO₄ aqueous phase ¹¹B NMR: 3.7 ppm CPME, D₂O, 70 °C 2b. 1 equiv

Scheme 4 11 B NMR analysis of mono- and diboron systems of 1a and 2b under representative biphasic conditions.

Hydroxyboronates **1d** and **2e** are distinguishable by ¹¹B NMR (see ESI†) and the assignment of the observed ¹¹B NMR signal at 3.7 ppm was attributed to **1d**. However, it is conceivable that *in situ* hydrolysis of **2b** could occur to deliver **2a** and ultimately its trihydroxyboronate derivative (**2d**), which has a similar ¹¹B NMR resonance to **1d** (3.6 ppm, see ESI†). The **2d** signal may be obscured by **1d**, preventing detection at low concentration. To ensure a robust assignment, we analyzed two mono-fluorinated diboron systems by ¹¹B and ¹⁹F NMR analysis (Scheme 5).

¹¹B and ¹⁹F NMR analysis of the aqueous phase of the system containing **1a** and **3b** revealed a single ¹¹B NMR signal at 3.7 ppm, consistent with **1d**; no ¹⁹F NMR signals were detected (Scheme 5a). Conversely, analysis of the mixture of **1b** and **3a** showed one ¹¹B NMR signal at 3.6 ppm and one ¹⁹F NMR signal at −118.6 ppm, both of which were consistent with trihydroxyboronate **3d** (Scheme 5b). Thus, these experiments support the hypothesis of a selective boronic acid trihydroxyboronate formation and that diol transfer is inhibited.



Scheme 5 ¹¹B and ¹⁹F NMR analysis of mono-fluorinated diboron systems under representative biphasic conditions.

Edge Article Chemical Science

Temporal profiling of the aqueous phase via variable temperature NMR provided further data to assist in explaining the observed trends (Fig. 1 - for temperature/temporal profiling of all systems, see ESI†). Consistent with the HPLC analysis (Table 2), variable temperature ¹¹B NMR revealed that [1d] increased with temperature, with no detectable increase in [1a], [2b] or [2e].28 [1d] also increased over time (see ESI†). This combined HPLC and NMR data set assists with the interpretation of the non-intuitive temperature-proportional increase in chemoselectivity.29

The rate of oxidation was found to be rapid in the burst phase (see Chart 1 and ESI†). Therefore, the rate determining process for oxidation under the developed biphasic reaction conditions appears to be phase transfer of the organoboron species to the aqueous phase, which is assisted by trihydroxyboronate formation. Since oxidation occurs exclusively in the aqueous phase and BPin hydroxyboronate formation was not observed under the reaction conditions, chemoselective oxidation is achieved since boronic acid phase transfer is significantly more favorable than BPin transfer (Scheme 6).

Interestingly, in the absence of the active oxidant (KHSO₅), protodeboronation was observed to increase proportionally with both time and temperature giving the expected product B(OH)₄⁻.30,31</sup> In the oxidative system this was not particularly problematic, since the rate of oxidation was rapid. However, this has clear implications for transition metal catalysis using organoboron species under basic biphasic reaction conditions (e.g., Suzuki-Miyaura cross-coupling) in which transmetallation proceeds via the neutral organoboron species15 and must engage a presumably largely organic phase-bound catalyst.

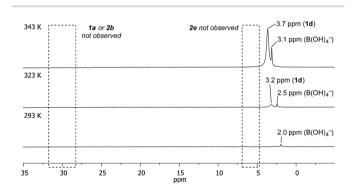
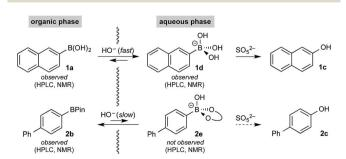


Fig. 1 Temperature- and time-proportional concentration of 1d in the aqueous phase by ¹¹B NMR analysis.



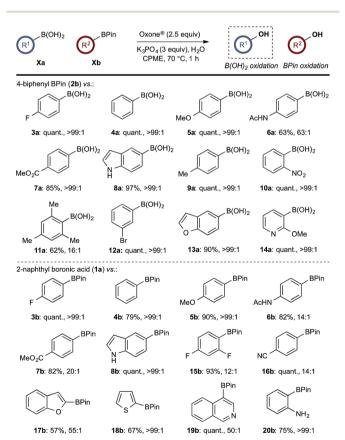
Scheme 6 Spectroscopically observed organoboron species.

Lastly, formation of trihydroxyboronate from the boronic acid or hydroxyboronate from the BPin ester requires access to HO-. Boronic acids have typically greater aqueous solubility than the corresponding BPin.11 clog P calculations (see ESI†) indeed indicate greater aqueous solubility for boronic acids vs. BPins and this was also found for the corresponding boronate adducts. For example, boronic acid **1a** has clog P = 2.64 while BPin **1b** has clog P = 5.58. The corresponding boronates display the same trend with 1d cLogP = 0.50 and 1e clog P = 3.44. Accordingly, since no charged species were observed in the organic phase, we believe that selective ionization of the boronic acid occurs either at the organic/aqueous interface or in the aqueous phase following transfer of the neutral species due to its comparatively greater solubility.

Generality of the chemoselective oxidation process

With effective reaction conditions for this model system, the generality of the chemoselective oxidation was explored (Scheme 7).

The biphasic reaction conditions were found to be general across a wide variety of aryl boronic acid and BPin ester reaction partners. Conversion to products over a 1 h reaction time were generally high and the chemoselectivity for boronic acid oxidation was typically >20:1 and exclusively selective (>99:1) in many cases, regardless of functionality or regiochemistry and whether boronic acid or BPin (e.g., 3a-8a vs. 3b-8b). Alkenyl



Scheme 7 Chemoselective oxidation of aryl diboron system: B(OH)₂ vs. BPin substrate scope. Ratio given for oxidation of Xa: Xb. Determined by HPLC, see ESI.†

Chemical Science Edge Article

boronic acids were less effective substrates, giving mixtures of products.

With a framework for chemoselective oxidation of reactive diboron systems established, we sought to explore whether this biphasic protocol could challenge conventional reactivity profiles. BPin esters are typically readily oxidized in the presence of BMIDA esters.13d However, we reasoned that it might be possible to reverse this profile and selectively oxidize the BMIDA component of a BMIDA/BPin aryl diboron system via speciationcontrolled hydrolysis of the BMIDA32 and oxidation of the latent boronic acid (Scheme 8).

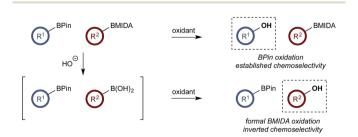
In the event, heating the reaction mixture to 80 °C for 15 min in the absence of Oxone® provided a smooth hydrolysis, which avoided any diol equilibration, and returning to 70 °C before addition of the oxidant allowed chemoselective oxidation of ArBMIDA in the presence of ArBPin (Scheme 9).

Once more, the efficiencies and selectivities of the process were typically excellent, with some diminished selectivity observed using specific heterocyclic derivatives (e.g., 18b, 24b). Addition of Oxone® after the hydrolysis event was necessary to avoid buffering of the basic medium. This buffering effect impeded the rate of hydrolysis providing sufficient time for equilibration and ultimately diminishing the chemoselectivity of the process.

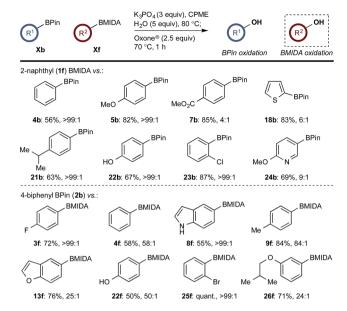
This BMIDA oxidation process provided the opportunity to further confirm the hypothesis of the requirement to physically separate the two boron residues in order to achieve chemoselectivity. Diboron compound 27 (where both boron residues were located on the same aryl unit) was a very poor substrate that, under optimized conditions, delivered a mixture of the desired phenol 22b as well as 22a (the product of BPin oxidation and BMIDA hydrolysis), 22c (the product of global oxidation), but mainly 28 (the product of equilibration) (Scheme 10).32

Chemoselective oxidation of diboronic acid systems

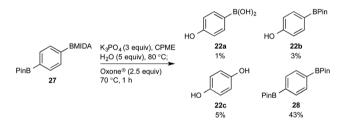
Chemoselectivity in this system has been driven by competing boronate formation between dissimilar organoboron compounds (B(OH)₂ vs. BPin). However, the formation of aryl boronates, and therefore aqueous solubility, is heavily influenced by the electronics of the aryl unit.19 Specifically, substitution on the aryl unit will influence the Lewis acidity of the boronic acid and can heavily influence the aqueous solubility. Based on this, we reasoned that chemoselective discrimination within a system containing two boronic acids might be



Scheme 8 Inverting established chemoselectivity: oxidation of BMIDA in the presence of BPin.



Scheme 9 Chemoselective oxidation of aryl diboron system: BMIDA vs. BPin substrate scope. Ratio given for oxidation of Xf: Xb. Determined by HPLC, see ESI.†



Scheme 10 Attempted chemoselective oxidation diboron compound 27. Determined by HPLC, see ESI.†

achievable by exploiting electronic effects to drive competitive boronate formation and subsequent selective phase transfer. The relative chemoselectivity might then be gauged a priori by assessing the phase separation by HPLC or NMR. This proved to be feasible and was initially evaluated using several electronically distinct phenylboronic acids vs. 2-naphthyl boronic acid 1a (Scheme 11).

Under representative reaction conditions in the absence of oxidant, phenylboronic acids 3a, 4a, 5a, and 7a were found to preferentially distribute to the aqueous phase while 1a remained comparatively more organic phase-bound (1a org/aq average = 71/29). This translated to chemoselective oxidation of the phenyl boronic acid species over 1a in all cases. In the case of the strongly electron-deficient boronic acid 29a, protodeboronation occurred rapidly and phase distribution was less reliable as an indicator of selectivity. While the measured phase distribution allowed prediction of the favored oxidation, the exact ratio of oxidation products could not be extrapolated from this analysis. This phenomenon was also found to be transferable across a range of substrates (Table 3).

The efficiencies and chemoselectivities of the process were not as pronounced as more substantially differentiated diboron **Edge Article**

B(OH)₂ Oxone® K₂PO₄, H₂O CPME, 70 °C 1c MeO - ξн-ξ F-§ O2N-\$-MeO₂C - § 7 0/100 5/95 20/80 11/14 Ora/Aa 9/91 4·1 (5c·1c) 4.5:1 (31c:1c) (Xc/1c) 6.5:1 (4c:1c) 8:1 (3c:1c) 3:1 (7c:1c)

Scheme 11 Phase distribution and chemoselective oxidation of electronically distinct aryl boronic acids *vs.* **1a**. Determined by HPLC, see ESI.†

Table 3 Chemoselective oxidation of aryl boronic acids

Entry	$R^1B(OH)_2$	$R^2B(OH)_2$	Conv.a	Oxidation $(R^1: R^2)^{a,.}$
1	O B(OH) ₂ 30a	B(OH) ₂	86%	4:1
2	B(OH) ₂ OMe 14a	B(OH) ₂	62%	3:1
3	B(OH) ₂ OMe 14a	O B(OH) ₂	71%	3:1
4	B(OH) ₂ 31a	B(OH) ₂	85%	2:1
5	B(OH) ₂ OMe 14a	Br 25a	42%	2:1

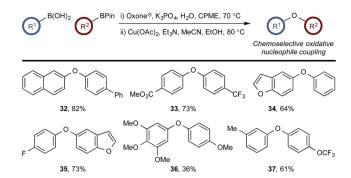
^a Determined by HPLC analysis using an internal standard. See ESI.† ^b Ratio given for oxidation of R^1 -B(OH)₂ : R^2 -B(OH)₂.

systems (*e.g.*, B(OH)₂ *vs.* BPin in the studies above); however, this represents the first chemoselective oxidation of two ostensibly equivalent boronic acid species based on subtle differences in the substitution of the pendant aryl unit.^{33,34}

Chemoselective oxidative nucleophile coupling

The medium-controlled chemoselective reaction manifold can potentially be leveraged to provide a number of enabling synthetic methods. As a demonstration, we have developed a chemoselective oxidative nucleophile coupling (Scheme 12).

Following chemoselective oxidation, a Chan–Evans–Lam etherification^{35,36} of the generated phenol with the remaining BPin can be effected. This process proceeds with high efficiency for the desired cross-coupled product with minimal homocoupling detected. Biaryl ethers are prominent scaffolds in natural products, pharmaceuticals, agrochemicals, and materials,³⁷ for example, the anticancer agents, including 36.³⁸ Modern catalysis methods, such as Ir-catalyzed C-H activation,³⁹ have provided convenient methods for accessing



Scheme 12 Chemoselective oxidative nucleophile coupling.

borylated arenes with substitution patterns that are not readily accessible by other methods. As such, this chemoselective oxidative nucleophile coupling process provides a novel and step-efficient synthesis of valuable chemotypes from readily accessible precursors.

Conclusions

In conclusion, chemoselective oxidation of boronic acid/BPin systems can be readily achieved in a basic biphasic reaction medium. Conventional protecting group strategies can be overturned to allow oxidation of BMIDA compounds in the presence of a normally more reactive BPin species. Spectroscopic investigations revealed that chemoselectivity is derived from a selective boronate formation and phase transfer of boronic acids to the aqueous phase. We have also shown that it is possible to chemoselectively oxidize a mixture of two boronic acids and predict the outcome of the reaction a priori by HPLC analysis of the phase distribution of the reacting partners. Lastly, the concept of chemoselectivity via medium control enabled the development of a chemoselective oxidative nucleophile coupling. The data in this study has significant ramifications for enabling chemoselectivity in non-protected organoboron systems as well as for the understanding of catalytic reactions of organoboron compounds in biphasic media.

Abbreviations

CPME Cyclopentyl methyl ether DAN Diaminonaphthalene

HPLC High performance liquid chromatography

MIDA N-Methyliminodiacetic acid/N-methyliminodiacetate

NMR Nuclear magnetic resonance

Pin Pinacolato

rt Room temperature

Acknowledgements

The research leading to these results has received funding from the European Research Council under the European Union's Seventh Framework Programme (FP7/2007–2013)/ERC grant **Chemical Science**

agreement no. [340163]. This work was supported by the EPSRC. We thank the EPSRC and GlaxoSmithKline (GSK) for PhD studentships (JJM and TAC), the EPSRC UK National Mass Spectrometry Facility at Swansea University for analyses, and Dr Vipul K. Patel and GlaxoSmithKline for financial support and chemical resources.

Notes and references

- \ddagger The following numbering key has been used throughout: $R(BOH)_2 = Xa$; RBPin = **Xb**; ROH = **Xc**; RB(OH)₃ $^-$ = **Xd**; RBPin(OH) $^-$ = **Xe**; RBMIDA = **Xf**.
- § Line added as a visual aid no function has been fitted.
- 1 For recent reviews, see: (a) L. Xu, S. Zhang and P. Li, Chem. Soc. Rev., 2015, 44, 8848-8858; (b) J. W. B. Fyfe and A. J. B. Watson, Synlett, 2015, 26, 1139-1144; (c) L. Xu and P. Li, Synlett, 2014, 25, 1799-1802; (d) M. Tobisu and N. Chatani, Angew. Chem., Int. Ed., 2009, 48, 3565–3568; (e) C. Wang and F. Glorius, Angew. Chem., Int. Ed., 2009, 48, 5240-5244.
- 2 For a classification of boron reagents, see: A. J. J. Lennox and G. C. Lloyd-Jones, Chem. Soc. Rev., 2014, 43, 412-443.
- 3 For recent reviews, see: (a) J. Li, A. S. Grillo and M. D. Burke, Acc. Chem. Res., 2015, 48, 2297-2307; (b) E. P. Gillis and M. D. Burke, Aldrichimica Acta, 2009, 42, 17-27.
- 4 For the first report of this protecting group, see: H. Noguchi, K. Hojo and M. Suginome, J. Am. Chem. Soc., 2007, 129, 758-759.
- 5 For recent reviews on the use of RBF₃K, see: (a) G. A. Molander, J. Org. Chem., 2015, 80, 7837-7848; (b) S. Darses and J.-P. Genet, Chem. Rev., 2008, 108, 288–325.
- 6 For examples of the use of BF₃K as a protecting group, see: (a) G. Molander and D. L. Sandrock, J. Am. Chem. Soc., 2008, 130, 15792-15793; (b) G. A. Molander and D. E. Petrillo, J. Am. Chem. Soc., 2006, 128, 9634-9635; (c) G. A. Molander and R. Figueroa, Org. Lett., 2006, 8, 75-78; (d) G. A. Molander and R. Figueroa, J. Org. Chem., 2006, 71, 6135-6140; (e) G. A. Molander and N. M. Ellis, J. Org. Chem., 2006, 71, 7491-7493.
- 7 For selected examples of the use of protecting group strategies, see: (a) L. Xu and P. Li, Chem. Commun., 2015, 51, 5656-5659; (b) J. Li, S. G. Ballmer, E. P. Gillis, S. Fujii, M. J. Schmidt, A. M. E. Palazzolo, J. W. Lehmann, G. F. Morehouse and M. D. Burke, Science, 2015, 347, 1221-1226; (c) L. Xu, S. Ding and P. Li, Angew. Chem., Int. Ed., 2014, 53, 1822–1826; (d) E. M. Woerly, J. Roy and M. D. Burke, Nat. Chem., 2014, 6, 484-491; (e) J. C. H. Lee, R. McDonald and D. G. Hall, Nat. Chem., 2011, 3, 894-899; (f) N. Iwadate and M. Suginome, J. Am. Chem. Soc., 2010, 132, 2548-2549; (g) N. Iwadate and M. Suginome, Org. Lett., 2009, 11, 1899-1902.
- 8 For a recent review, see: J. R. Coombs and J. P. Morken, Angew. Chem., Int. Ed., 2016, 55, 2636-2649.
- 9 For examples of the use of self-protection/activation, see: (a)L. Fang, L. Yan, F. Haeffner and J. P. Morken, J. Am. Chem. Soc., 2016, 138, 2508-2511; (b) L. Zhang, G. J. Lovinger, E. K. Edelstein, A. A. Szymaniak, M. P. Chierchia and

- J. P. Morken, Science, 2016, 351, 70-74; (c) S. N. Mlynarski, C. H. Schuster and J. P. Morken, Nature, 2014, 505, 386-390; (d) C. Sun, B. Potter and J. P. Morken, J. Am. Chem. Soc., 2014, 136, 6534-6537; (e) J. Jiao, K. Hyodo, H. Hu, K. Nakajima and Y. Nishihara, J. Org. Chem., 2014, 79, 285-295; (f) K. Endo, T. Ohkubo, M. Hirokami and T. Shibata, J. Am. Chem. Soc., 2010, 132, 11033-11035; (g) A. Bonet, C. Pubill-Ulldemolins, C. Bo, H. Gulyás and E. Fernández, Angew. Chem., Int. Ed., 2011, 50, 7158-7161.
- 10 For the use of additives to allow chemoselectivity in aryl/ benzyl systems, see: C. M. Crudden, C. Ziebenhaus, J. P. G. Rygus, K. Ghozati, P. J. Unsworth, M. Nambo, S. Voth, M. Hutchinson, V. S. Laberge, Y. Maekawa and D. Imao, Nat. Commun., 2016, 7, 11065.
- 11 D. G. Hall, Structure, Properties, and Preparation of Boronic Acid Derivatives In Boronic Acids, Preparation and Applications in Organic Synthesis and Medicine, ed. D. G. Hall, Wiley-VCH, Weinheim, 2005, ch. 1, pp. 1-133.
- 12 For detailed studies on boron speciation processes, see: (a) Y. Furikado, T. Nagahata, T. Okamoto, T. Sugaya, S. Iwatsuki, M. Inamo, H. D. Takagi, A. Odani and K. Ishihara, Chem.-Eur. J., 2014, 20, 13193-13202; (b) Okamoto, A. Tanaka, E. Watanabe, T. Miyazaki, T. Sugaya, S. Iwatsuki, M. Inamo, H. D. Takagi, A. Odani and K. Ishihara, Eur. J. Inorg. Chem., 2014, 2389-2395; (c) Watanabe, C. Miyamoto, A. Tanaka, K. Iizuka, S. Iwatsuki, M. Inamo, H. D. Takagi and K. Ishihara, Dalton Trans., 2013, 42, 8446-8453; (d) M. A. Martinez-Aguirre, R. Villamil-Ramos, J. A. Guerrero-Alvarez and A. K. Yatsmirsky, J. Org. Chem., 2013, 78, 4674-4684; (e) C. Miyamoto, K. Suzuki, S. Iwatsuki, M. Inamo, H. D. Takagi and K. Ishihara, Inorg. Chem., 2008, 47, 1417-1419; (f) S. Iwatsuki, S. Nakajima, M. Inamo, H. D. Takagi and K. Ishihara, Inorg. Chem., 2007, 46, 354-356; (g) J. Yan, G. Springsteen, S. Deeter and B. Wang, Tetrahedron, 2004, 60, 11205-11209; (h) J. Yan, G. Springsteen, S. Deeter and Wang, Tetrahedron, 2004, **60**, 11205–11209; (i) L. I. Bosch, T. M. Fyles and T. D. James, Tetrahedron, 2004, 60, 11175-11190; (j) G. Springsteen and B. Wang, Tetrahedron, 2002, 58, 5291-5300; (k) R. Pizer and C. A. Tihal, *Polyhedron*, 1996, **15**, 3411–3416; (*l*) L. Babcock and R. Pizer, Inorg. Chem., 1980, 19, 56-61.
- 13 For examples of boron speciation in synthesis, see: (a) C. W. Muir, J. C. Vantourout, A. Isidro-Llobet, S. J. F. Macdonald and A. J. B. Watson, Org. Lett., 2015, 17, 6030-6033; (b) C. P. Seath, J. W. B. Fyfe, J. J. Molloy and A. J. B. Watson, Angew. Chem., Int. Ed., 2015, 54, 9976-9979; (c) J. W. B. Fyfe, E. Valverde, C. P. Seath, A. R. Kennedy, N. A. Anderson, J. M. Redmond and A. J. B. Watson, Chem.-Eur. J., 2015, 21, 8951-8964; (d) J. J. Molloy, R. P. Law, J. W. B. Fyfe, C. P. Seath, D. J. Hirst and A. J. B. Watson, Org. Biomol. Chem., 2015, 13, 3093-3102; (e) J. W. B. Fyfe, C. P. Seath and A. J. B. Watson, Angew. Chem., Int. Ed., 2014, 53, 12077-12080.
- 14 H. C. Brown, Organic Synthesis via Organoboranes, Wiley Interscience, New York, 1975.

Edge Article

15 For an example in the context of Suzuki-Miyaura cross-coupling, see: B. P. Carrow and J. F. Hartwig, *J. Am. Chem. Soc.*, 2011, **133**, 2116–2119.

- 16 Oxone® is poorly soluble in organic solvents, typically requiring H₂O or alcoholic media. For example, see: B. M. Trost and R. Braslau, *J. Org. Chem.*, 1988, 53, 532–537.
- 17 For a discussion of basic biphase in the context of organoboron chemistry, see: (a) A. J. J. Lennox and G. C. Lloyd-Jones, *Angew. Chem., Int. Ed.*, 2013, **52**, 7362–7370; (b) A. J. J. Lennox and G. C. Lloyd-Jones, *J. Am. Chem. Soc.*, 2012, **134**, 7431–7441.
- 18 For examples of equilibration of diols in mono-boron systems, see: C. D. Roy and H. C. Brown, *Monatsh. Chem.*, 2007, **138**, 879–887.
- 19 Increasing the interfacial area can profoundly affect reaction rate in biphasic systems. For examples, see: F. M. Menger, *J. Am. Chem. Soc.*, 1970, **92**, 5965–5971.
- 20 (a) S. Mothana, J.-M. Grassot and D. G. Hall, *Angew. Chem.*, *Int. Ed.*, 2010, 49, 2883–2887; (b) S. Mothana, N. Chahal, S. Vanneste and D. G. Hall, *J. Comb. Chem.*, 2007, 9, 193–196.
- 21 B. Akgun and D. G. Hall, *Angew. Chem., Int. Ed.*, 2016, 55, 3909–3913.
- 22 Selective boronate formation has been implicated within chemoselective cross-coupling of geminal diboron compounds, see ref. 9f.
- 23 There is some disagreement over the Lewis acidity of boronic acid pinacol esters in the literature. Their lower reactivity with respect to boronic acids has led to the conclusion that they are less Lewis acidic (see ref. 2). However, the pH depression effect suggests that boronic esters are more Lewis acidic (for example, see ref. 11*j*). The majority of the data supports increased Lewis acidity.
- 24 A. A. C. Braga, N. H. Morgon, G. Ujaque and F. Maseras, *J. Am. Chem. Soc.*, 2005, **127**, 9298–9307.
- 25 Oxidation was too rapid to allow robust quantification of boron species in either phase.
- 26 R. A. Bowie and O. C. Musgrave, J. Chem. Soc., Chem. Commun., 1963, 3945–3949.
- 27 Only "HO" boronates are shown but mixed "H/DO" boronates are likely to have been present in these experiments.
- 28 Temperature-proportional downfield shifting of the NMR resonances was observed and consistent with the literature. See: R. E. Hoffman, *Magn. Reson. Chem.*, 2006, 44, 606–616.
- 29 NMR experiments were not agitated.
- 30 For discussions of protodeboronation, see: (a) P. A. Cox, A. G. Leach, A. D. Campbell and G. C. Lloyd-Jones, *J. Am. Chem. Soc.*, 2016, **138**, 9145–9157; (b) G. Noonan and A. G. Leach, *Org. Biomol. Chem.*, 2015, **13**, 2555–2560; (c) C.-Y. Lee, S.-J. Ahn and C.-H. Cheon, *J. Org. Chem.*, 2013,

- 78, 12154–12160; (d) J. Lozada, Z. Liu and D. M. Perrin, J. Org. Chem., 2014, 79, 5365–5368; (e) H. G. Kuivila, J. F. Reuwer Jr and J. A. Mangravi, Can. J. Chem., 1963, 41, 3081–3090; (f) K. Nahabedian and H. G. Kuivila, J. Am. Chem. Soc., 1961, 83, 2167–2174; (g) H. G. Kuivila and K. V. Nahabedian, J. Am. Chem. Soc., 1961, 83, 2164–2166; (h) H. G. Kuivila and K. V. Nahabedian, J. Am. Chem. Soc., 1961, 83, 2159–2163.
- 31 (a) For an ¹¹B NMR study of boric acid and the solution dynamics with its borate derivative, see: K. Ishihara, A. Nagasawa, K. Umemoto, H. Ito and K. Saito, *Inorg. Chem.*, 1994, 33, 3811–3816; (b) For a comprehensive analysis of BMIDA hydrolysis, see: J. A. Gonzalez, O. M. Ogba, G. F. Morehouse, N. Rosson, K. N. Houk, A. G. Leach, P. H.-Y. Cheong, M. D. Burke and G. C. Lloyd-Jones, *Nat. Chem.*, DOI: 10.1038/nchem.2571.
- 32 1,4-Benzene diboronic acid monopinacol ester could be prepared but not isolated cleanly. This compound was found to rapidly equilibrate leading to isolation of diboronic acid and diester. Accordingly, the BMIDA/BPin compound 27 was used to interrogate the physical separation hypothesis.
- 33 Moderately selective counter-statistical cross-coupling can be achieved with electronically-orthogonal boronic acids. For example, see: F. Beaumard, P. Dauban and R. H. Dodd, *Org. Lett.*, 2009, 11, 1801–1804.
- 34 A selective protodeboronation of regioisomeric heterocyclic boronic acids has been reported, see: L. M. Klingensmith, M. M. Bio and G. A. Moniz, *Tetrahedron Lett.*, 2007, **48**, 8242–8245.
- 35 (a) D. M. T. Chan, K. L. Monaco, R. P. Wang and M. P. Winters, *Tetrahedron Lett.*, 1998, 39, 2933–2936; (b)
 D. A. Evans, J. L. Katz and T. R. West, *Tetrahedron Lett.*, 1998, 39, 2937–2940; (c) P. Y. S. Lam, C. G. Clark, S. Saubern, J. Adams, M. P. Winters, D. M. T. Chan and A. Combs, *Tetrahedron Lett.*, 1998, 39, 2941–2944.
- 36 J. C. Vantourout, R. P. Law, A. Isidro-Llobet, S. J. Atkinson and A. J. B. Watson, *J. Org. Chem.*, 2016, 81, 3942–3950.
- 37 Z. Huang and J.-P. Lumb, *Angew. Chem., Int. Ed.*, 2016, 55, 11543–11547.
- 38 F. Bedos-Belval, A. Rouch, C. Vanucci-Bacqué and M. Baltas, *Med. Chem. Commun.*, 2012, 3, 1356–1372.
- 39 For selected examples, see: (a) M. A. Larsen, C. V. Wilson and J. F. Hartwig, J. Am. Chem. Soc., 2015, 137, 8633–8643; (b) M. A. Larsen and J. F. Hartwig, J. Am. Chem. Soc., 2014, 136, 4287–4299; (c) J.-Y. Cho, M. K. Tse, D. Holmes, R. E. Maleczka and M. R. Smith, Science, 2002, 295, 305–308; (d) T. Ishiyama, J. Takagi, K. Ishida, N. Miyaura, N. R. Anastasi and J. F. Hartwig, J. Am. Chem. Soc., 2002, 124, 390–391.