## Environmental Science: Atmospheres



## **PAPER**

View Article Online
View Journal | View Issue



Cite this: Environ. Sci.: Atmos., 2023, 3, 1678

# Ab initio rate coefficients for the reaction of OH and H<sub>2</sub>O<sub>2</sub> under upper troposphere and lower stratosphere conditions†

Thanh Lam Nguyen 🕩 \* and John F. Stanton \*

The reaction between hydrogen peroxide ( $H_2O_2$ ) and hydroxyl radical (OH) plays an important role in the upper troposphere and lower stratosphere (UTLS). However, direct experimental studies are lacking for this UTLS regime for a temperature range of 190–250 K. In this work, mechanism and kinetics for the title reaction were studied using high-level theoretical methods to provide highly accurate rate coefficients for the UTLS regime. The reaction was found to proceed *via* a van der Waals (vdW) complex at low temperatures, but to undergo a direct H-abstraction *via* a well-skipping mechanism at higher temperature to yield products  $HO_2 + H_2O$ . The *ab initio* rate coefficients are pressure-independent under terrestrial atmospheric conditions (T = 180-350 K and  $P \le 1$  atm) and agree well to within 20% with most experimental data available for T = 165-500 K.

Received 3rd October 2023 Accepted 24th October 2023

DOI: 10.1039/d3ea00143a

rsc.li/esatmospheres

## **Environmental significance**

 $HO_x$  (OH/HO<sub>2</sub>) radicals participate in catalytic cycles involving ozone in the upper troposphere and lower stratosphere (UTLS) regime. Hydrogen peroxide ( $H_2O_2$ ) is an important  $HO_x$  reservoir in the atmosphere. Therefore, the reaction of OH and  $H_2O_2$  plays an important role in the UTLS. Because the vapor pressure of  $H_2O_2$  is extremely low at temperatures below 250 K, direct experimental studies are lacking for this UTLS regime for a temperature range of 190–250 K. To provide highly accurate rate coefficients that are useful for kinetics modeling, we have studied mechanism and kinetics for the title reaction using high-level theoretical calculations.

## Introduction

Hydrogen peroxide ( $H_2O_2$ ) is an important OH/HO<sub>2</sub> ( $HO_x$ ) reservoir in the atmosphere.¹ It is principally produced from a self-reaction of  $HO_2$  radicals via eqn (1).²-³ The atmospheric fate of  $H_2O_2$  is sensitively dependent on altitude.⁴ On the Earth's surface where the humidity is often high,  $H_2O_2$  is mostly taken up into aerosols (or condensed phases) or rained out. In the upper stratosphere where ultraviolet sunlight is highly intense,  $H_2O_2$  is generally photolyzed to yield two hydroxyl radicals via eqn (2). The oxidation of  $H_2O_2$  by OH radicals (eqn (3)) is believed to be a major sink of  $H_2O_2$  in the upper troposphere and lower stratosphere (UTLS) regime.⁵

$$HO_2 + HO_2 \rightarrow H_2O_2 + O_2$$
 (1)

$$H_2O_2 \xrightarrow{hv} OH + OH$$
 (2)

Quantum Theory Project, Departments of Chemistry and Physics, University of Florida, Gainesville, FL 32611, USA. E-mail: tlam.nguyen@chem.ufl.edu; johnstanton@chem. ufl.edu

† Electronic supplementary information (ESI) available: Optimized geometries, ro-vibrational parameters, anharmonic constants, the calculated rate coefficients, and additional figures and tables. See DOI: https://doi.org/10.1039/d3ea00143a

$$H_2O_2 + OH \rightarrow HO_2 + H_2O \tag{3}$$

$$HO_2 + OH \rightarrow O_2 + H_2O$$
 (4)

A combination of eqn (1) and (3) gives eqn (4), which represents a chain-termination step of two highly reactive radicals (OH and  $HO_2$ ). It is well established that  $HO_x$  radicals participate in catalytic cycles involving ozone in the UTLS,<sup>5</sup> the title reaction is therefore believed to play an important role. Because of these considerations, the mechanism and kinetics for the title reaction needs to be determined to provide reliable data for atmospheric modeling.

The reaction has been studied experimentally<sup>4-15</sup> and found to have a small positive activation energy of about 0.32 kcalmol<sup>-1</sup> over the T=300–500 K range.¹ However, the proposed reaction mechanism is somewhat complicated.⁵ It is presumed to go through a pre-reaction (van der Waals) complex at low temperatures and to become a direct H-abstraction at higher temperatures.⁵ The reaction rate constants were measured, mostly for  $T \ge 250$  K because the vapor pressure of  $H_2O_2$  is extremely low at temperatures below this.⁵ There is only one experimental study reported for  $T \le 165$  K down to 98 K.⁵ However, there are no direct rate measurements⁵ for T=190–

Paper

250 K relevant to the UTLS regime where the title reaction plays its most important role.

The title reaction was studied theoretically16-19 using various levels of theory including CASPT2//CASSCF, 16 CCSD(T)/6-31G\*// MP2,17 DFT-MPW1K/6-31G\*\*,18 and CCSD(T)/CBS(aD,aT,aQ)// MP2/aug-cc-pVDZ19 (here A//B means A single-point energy calculations at B geometries). The effect of a single water molecule on the mechanism and kinetics was investigated and found to be negligible.19 The reaction rate coefficients were computed for T = 250-500 K by assuming a thermal equilibrium between the pre-reaction complex (PRC) and the initial reactants. Such an assumption is only fulfilled at the highpressure limit, which cannot be attained under atmospheric conditions on Earth, thus is inappropriate for the PRC having a binding energy less than 4 kcal mol<sup>-1</sup>. The title reaction proceeding via a vibrationally excited intermediate (i.e. prereaction complex) is obvious to be pressure-dependent, thus a master equation analysis must be done to obtain rate constants as a function of both temperature and pressure. To the best of our knowledge, there are no theoretical results reported for T = 190-250 K, which is the relevant range of T for the UTLS regime.

In this work, we use a higher accuracy composite method<sup>20</sup> to characterize the title reaction mechanism. We then compute reaction rate coefficients for a wide range of temperature (50-1500 K) using E,J-resolved two-dimensional master equation (2DME) techniques<sup>21-24</sup> in combination with semiclassical transition state theory (SCTST), 25-29 which is used to obtain microcanonical rate constants, k(E,J). Theoretical results will be compared with experimental ones where they are available to validate methodologies used in this work. Finally, we provide accurate results for k(T) with T = 190-250 K - where direct experimental data is absent - which are expected to be useful for atmospheric modeling in the UTLS region.

## Theoretical methodologies

#### High accuracy coupled cluster calculations

In this paper, energies of all stationary points were computed using a composite method, namely the amHEAT-345(Q) protocol,20 which bases on all-electron (ae) CCSD(T)/cc-pVQZ geometries. Relative energies (to the initial reactants) include anharmonic zero-point vibration energy (ZPE) corrections. Anharmonic ZPEs of all stationary points are obtained using second-order vibration perturbation theory (VPT2), in which harmonic vibrational frequencies and anharmonic constants are computed with ae-CCSD(T)/aug-cc-pCVTZ and ae-CCSD(T)/ aug-cc-pCVDZ levels of theory, respectively. As detailed elsewhere,20 the amHEAT protocol includes sequences of singlepoint energy calculations using coupled cluster methods. The CCSD(T) method is used to recover a large portion of electron correlation while a smaller portion of electron correlation is recovered using full single, double, and triple excitation (CCSDT) and non-iterative (perturbative) quadruple excitation (CCSDT(Q)) methods. Furthermore, smaller corrections including core-valence correlation effects, scalar relativity, spinorbit couplings, and the diagonal Born-Oppenheimer correction (DBOC) are also added. The total energy calculated with the amHEAT protocol<sup>20</sup> can be expressed as:

$$E_{\text{amHEAT}} = E_{\text{SCF}}(\infty) + \delta E_{(T)-\text{SCF}} + \delta E_{T-(T)} + \delta E_{(Q)-T} + \delta E_{\text{ZPE}} + \delta E_{\text{Core}} + \delta E_{\text{SO}} + \delta E_{\text{Rel}} + \delta E_{\text{DBOC}}$$
(5)

As seen in Fig. 1, the amHEAT reaction enthalpies and the benchmark ATcT30 are generally in excellent agreement (better than 0.1 kcal  $\text{mol}^{-1}$ ). However, a conservative accuracy of ca. 0.4 kcal mol<sup>-1</sup> can be expected for the calculated barrier heights. Table S1 in the ESI† shows a comparison of the amHEAT energies in this work with other results that were calculated using lower levels of theory reported in the literature. To the best of our knowledge, the amHEAT method is the highest level of theory that has yet been applied to the title reaction. The CFOUR program31 was used for all CCSD(T) and CCSDT calculations (and also CCSDT(Q) for closed-shell systems) while the CCSDT(Q) calculations for open-shell species were done with MRCC,32 which is interfaced to CFOUR.

#### E.J-Resolved two-dimensional master equation calculations

The association of OH and H<sub>2</sub>O<sub>2</sub> forms a vibrationally excited adduct (PRC†), after that it carries out an H-abstraction to yield the products (see Fig. 1). Therefore, the reaction rate is pressuredependent. We solve a master equation to obtain rate coefficients as a function of both pressure and temperature using energies, rovibrational parameters, and anharmonic constants calculated with the amHEAT protocol as described above. Solutions of a master equation were well described and provided in detail in our previous studies.21-24 So, they need not to be repeated again here. Collisional parameters, a ceiling internal energy, a maximum total angular momentum, and others used in the E,J-resolved 2DME model are given in Table S2.† To solve a master equation, microcanonical rate coefficients k(E,J) must be provided as input data. For the tight TS1,

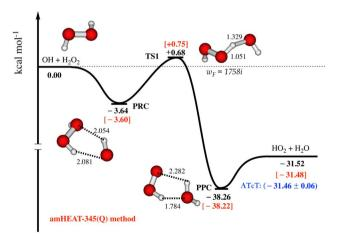


Fig. 1 Most important part of the lowest-lying doublet state potential energy surface for the OH + H<sub>2</sub>O<sub>2</sub> reaction is constructed using amHEAT-345(Q) method (see text, values in red and black are with and without the HIR treatment, respectively). Benchmark ATcT values<sup>30</sup> (in blue) are also included for comparison.

Miller's SCTST theory<sup>25–29</sup> as implemented in the Multiwell program<sup>33</sup> is used to compute k(E,J). For a loosely variational TSO, microvariational TST theory<sup>34–37</sup> is used to find a kinetic bottleneck. As explained in detail below, hindered internal rotations in  $H_2O_2$  and TS1 are separated from the remaining vibrations, and they are independently treated as one-dimensional hindered internal rotations. As seen below, the calculated rate coefficients in this work are expected to have an estimated uncertainty of about 20%.

## Results and discussion

#### Reaction mechanism

The most important part of the lowest-lying doublet state PES for the title reaction calculated with the amHEAT-345(Q) method is displayed in Fig. 1. As seen, the association of OH and  $\rm H_2O_2$  is a barrierless process leading to formation of a vibrationally excited pre-reaction complex (PRC†). PRC is

formed by two (weak) hydrogen bonds and has a binding energy of 3.60 kcal mol<sup>-1</sup>; therefore, PRC is highly unlikely to be thermally stabilized by collisions unless at an extremely high pressure and very low temperature. There are two possible reaction pathways from PRC: it can either re-dissociate back to the initial reactants (OH + H<sub>2</sub>O<sub>2</sub>) via a loose, variational TS0 (not shown) or undergo an H-abstraction via a tight (well-defined) TS1 leading to formation of pre-product complex (PPC). TS1 lies slightly above the initial reactants, thus the title reaction has an overall positive barrier height of 0.75 kcal mol<sup>-1</sup>, in good agreement with a (proposed) experimental activation energy of 0.32 kcal mol<sup>-1</sup>. As a result, the former pathway is enthalpically and entropically favored while the latter pathway is controlled by quantum tunneling effects, which play an important role at low temperature. So, kinetic analysis is necessary to resolve this competition. PPC† when formed has a highly internal energy of (ca. 39-40 kcal mol<sup>-1</sup>), so it instantaneously decomposes to yield  $HO_2$  and  $H_2O$ .

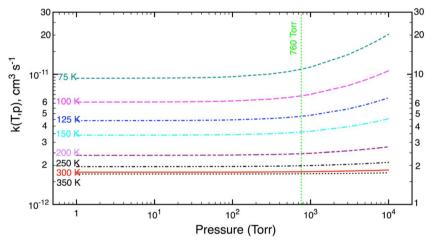


Fig. 2 Fall-off curves calculated at T = 75-350 K and  $P = 1-10^4$  torr for the OH + H<sub>2</sub>O<sub>2</sub> reaction.

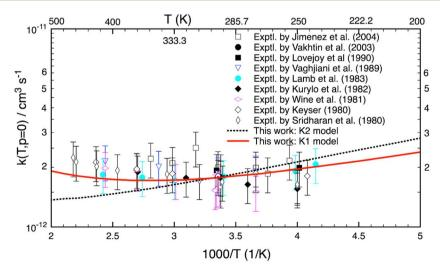


Fig. 3 Thermal rate coefficients calculated at T = 200-500 K and the low-pressure limit for the OH +  $H_2O_2$  reaction. The red solid line shows K1 model including the HIR treatment. The black dotted line displays K2 model without the HIR treatment. Experimental data (in symbols) are included for comparison.

#### Reaction rate coefficient calculations

The SCTST results heavily depend on VPT2 calculations, which are used to obtain anharmonic constants,  $X_{ij}$ , for small amplitude vibrations. It is well established that the VPT2 approach may not be satisfactory for hindered internal rotations (HIRs), which are large amplitude motions, especially at high temperatures (or high energies). As usual, these HIRs are assumed to be separable from the remaining vibrations and treated individually as (uncoupled) one-dimensional (1D) HIR. To see the effects of the HIR treatment on k(T,p), in this work both chemical kinetic models (namely, K1 model including the HIR treatment and K2 model without any HIR treatment) were used to compute reaction rate coefficients.

Fall-off curves computed as a function of pressure  $(P = 1-10^4)$ torr) and a fixed temperature (T = 75-350 K) are exhibited in Fig. 2. Inspection of Fig. 2 shows that the calculated k(T)decreases with increasing temperature, as expected for this temperature range where the reaction rate has a negative Tdependence. The reaction rate depends only slightly on pressure; and the effects of pressure (due to quantum tunneling effects) are only important at very low temperature and very high pressure. Such characteristics can also be seen for other (similar) reactions. 23,24,38-40 Under terrestrial atmospheric conditions (T = 180-350 K and P = 0-1 atm), the reaction rate is practically pressure-independent. This remains true at higher temperatures in combustion environment (with P < 10 atm).

Fig. 3 shows the reaction rate coefficients calculated for T =200-500 K relevant to the terrestrial atmospheric conditions. Experimental data (given in symbols) are also included for comparison. As seen, the calculated k(T) with the K1 model agree well (better than 20%) with almost all experimental results. Particularly, the theoretical K1 results are in line with the experimental values reported by Lamb et al.9 However, there is a difference of the shape between theory and experiment in this temperature range. Experimental results (excluding the results of Lamb et al.9) show a positive T-dependence (because of a positive activation energy), whereas the theoretical K1 model yields a concave-shaped curve. At low T, it decreases with

increasing temperature and reaches a minimum at about 340 K, and only then is positively T-dependent. Unlike the K1 model, the K2 yields a negative T-dependence for k(T). Although the K2 model yields good results up to 350 K, it diverges at higher temperatures. Because of the different ZPE corrections, there are small differences between the K1 and K2 models at the lower temperatures. Overall all (combined) experimental results also show a similar concave-shaped curve to that predicted by theory. More importantly, the K1 results with the hindered rotor treatment are more accurate than the K2 model over the T =200-500 K range.

Although this work mainly focuses on computing k(T,p) at atmospheric UTLS conditions, it is of importance to compare theory with experiment at high combustion temperatures. There are only three experimental studies<sup>13-15</sup> reported for T >900 K, as shown in Fig. 4. Two studies agree well with one another for T = 1000-1300 K, but they disagree by a factor of 2-3 at higher temperature. A reason for the difference is unknown. As compared to experiment, 13-15 the calculation is in good agreement (within 20-30%) with a recent study of Hong et al., 15 but it underestimates the results of Hippler et al. 14 at T > 1300 Kand overestimates below 1000 K. Further experimental studies appear to be warranted.

Fig. 5 reveals the calculated k(T) for a wide range of T = 50– 1500 K. As seen, rate coefficients have a concave shape. Starting at T = 50 K, it decreases with increasing temperature, then it passes through a minimum at about 340 K; and finally, it rises with T at higher T. This characteristic can be explained as follows: the reaction mechanism depends sensitively on temperature. At low-T the reaction proceeds via a van der Waals complex (PRC), thus it is negatively T-dependent; whereas at high-T the formation of PRC is unimportant, therefore the reaction undergoes a direct H-abstraction process (i.e. "wellskipping"41 PRC) to yield products. As a result, it displays a positive dependence of temperature.

Fig. 5 also shows that the K2 model (which does not include any HIR treatment) works rather well at low-T. This implies that VPT2 approach may be sufficient and anharmonic constants

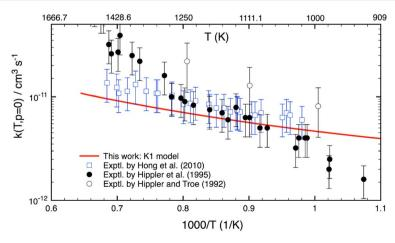


Fig. 4 Thermal rate coefficients calculated at T = 900-1500 K and the low-pressure limit for the OH +  $H_2O_2$  reaction. Experimental data (in symbols) are included for comparison.

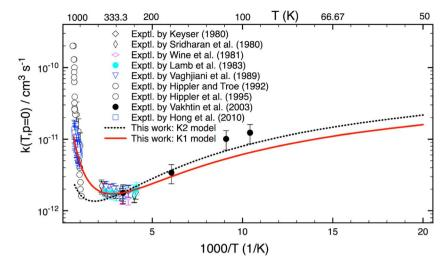


Fig. 5 Thermal rate coefficients calculated for an extensive temperature range of 50-1500 K and the low-pressure limit for the OH +  $H_2O_2$  reaction. The red solid line shows K1 model including the HIR treatment. The black dotted line displays K2 model without the HIR treatment. Experimental data (in symbols) are included for comparison.

 $(X_{ij})$  associated with these HIRs play an important role at low-T. The difference between the K1- and K2 model at low-T is mainly due to changes of ZPE. However, the K2 model fails at high-T, indicating that the HIR treatment is very essential in this range.

## Conclusions

The mechanism and kinetics of the OH + H<sub>2</sub>O<sub>2</sub> reaction were reinvestigated using the amHEAT composite method and an E,Jresolved two-dimensional master equation approach. At low temperatures, the reaction proceeds via an energized prereaction complex, followed by an H-abstraction step to yield products HO<sub>2</sub> + H<sub>2</sub>O. At higher temperatures, however the reaction skips the PRC well and directly withdraws a hydrogen atom (through a well-skipping mechanism) to yield products. This finding verifies the mechanism earlier proposed from an experimental study.5 The amHEAT reaction enthalpy agrees well (within 0.1 kcal mol<sup>-1</sup>) with the benchmark ATcT value. The calculated barrier height has a positive value of 0.7  $\pm$  0.4 kcalmol<sup>-1</sup>, which is in close agreement with a (recommended) experimental activation energy. The reaction rate coefficients were found to be pressure-independent under terrestrial atmospheric conditions (T = 180-350 K and  $P \le 1 \text{ atm}$ ) and in excellent agreement (better than 20%) with experimental results for T = 165-500 K. However, at high combustion temperatures the agreement is rather good, within 30%. For T = 180-250 Krelevant to the UTLS regime where direct rate measurements are not available, we provide a mathematic expression of k(T) = 8.5 $\times$  10<sup>-13</sup>  $\times$  exp(206 K/T) in cm<sup>3</sup> s<sup>-1</sup> (with an estimated uncertainty of 20%), which is expected to be useful for atmospheric modeling.

## Data availability

The data that support the findings of this study are available within the article and its ESI.† Detailed theoretical data that

support the findings of this study are available from the corresponding author upon reasonable request.

## Author contributions

TLN and JFS conceived the presented ideas. TLN performed the computations. All authors discussed the results, wrote the manuscript, and contributed to the final manuscript.

## Conflicts of interest

There is no conflict to declare.

## Acknowledgements

The work at UF was supported by the U.S. Department of Energy, Office of Basic Energy Sciences under Award DE-SC0018164. We would like to thank Prof. John R. Barker (University of Michigan) for helpful discussion. We thank two anonymous reviewers who provided helpful comments that helped to improve the presentation and the quality of this work.

#### References

- J. B. Burkholder, S. P. Sander, J. P. D. Abbatt, J. R. Barkeri,
   C. Cappa, J. D. Crounse, T. S. Dibble, R. E. Huie,
   C. E. Kolbi, M. J. Kurylo, V. L. Orkin, C. J. Percival,
   D. M. Wilmouth and P. H. Wine, Chemical Kinetics and Photochemical Data for Use in Atmospheric Studies,
   Evaluation No. 19, JPL Publication 19-5, Jet Propulsion
   Laboratory, Pasadena, 2019, http://jpldataeval.jpl.nasa.gov.
- 2 H. Hippler, J. Troe and J. Willner, Shock-Wave Study of the Reaction HO<sub>2</sub>+HO<sub>2</sub>->H<sub>2</sub>O<sub>2</sub>+O<sub>2</sub> Confirmation of a Rate-Constant Minimum near 700-K, *J. Chem. Phys.*, 1990, **93**, 1755–1760.

- 3 P. D. Lightfoot, B. Veyret and R. Lesclaux, The Rate-Constant for the HO<sub>2</sub>+HO<sub>2</sub> Reaction at Elevated-Temperatures, Chem. Phys. Lett., 1988, 150, 120-126.
- 4 L. F. Keyser, Absolute Rate-Constant of the Reaction OH + H<sub>2</sub>O<sub>2</sub>->HO<sub>2</sub> + H<sub>2</sub>O from 245-K to 423-K, J. Phys. Chem., 1980, 84, 1659-1663.
- 5 A. B. Vakhtin, D. C. McCabe, A. R. Ravishankara and S. R. Leone, Low-temperature kinetics of the reaction of the OH radical with hydrogen peroxide, J. Phys. Chem. A, 2003, 107, 10642-10647.
- 6 U. C. Sridharan, B. Reimann and F. Kaufman, Kinetics of the Reaction OH + H<sub>2</sub>O<sub>2</sub>->HO<sub>2</sub> + H<sub>2</sub>O, J. Chem. Phys., 1980, 73, 1286-1293.
- 7 P. H. Wine, D. H. Semmes and A. R. Ravishankara, A laser flash photolysis kinetics study of the reaction OH + H<sub>2</sub>O<sub>2</sub> -> HO<sub>2</sub> + H<sub>2</sub>O, J. Chem. Phys., 1981, 75, 4390-4395.
- 8 M. J. Kurylo, J. L. Murphy, G. S. Haller and K. D. Cornett, A Flash-Photolysis Resonance Fluorescence Investigation of the Reaction OH + H<sub>2</sub>O<sub>2</sub>->HO<sub>2</sub> + H<sub>2</sub>O, Int. J. Chem. Kinet., 1982, 14, 1149-1161.
- 9 J. J. Lamb, L. T. Molina, C. A. Smith and M. J. Molina, Rate-Constant of the OH +  $H_2O_2$  ->  $HO_2$  +  $H_2O$  Reaction, J. Phys. Chem., 1983, 87, 4467-4470.
- 10 G. L. Vaghjiani, A. R. Ravishankara and N. Cohen, Reactions of OH and OD with H<sub>2</sub>O<sub>2</sub> and D<sub>2</sub>O<sub>2</sub>, J. Phys. Chem., 1989, 93, 7833-7837.
- 11 E. R. Lovejoy, T. P. Murrells, A. R. Ravishankara and C. J. Howard, Oxidation of CS<sub>2</sub> by Reaction with OH<sub>2</sub>. Yields of HO<sub>2</sub> and SO<sub>2</sub> in Oxygen, J. Phys. Chem., 1990, 94, 2386-2393.
- 12 E. Jimenez, T. Gierczak, H. Stark, J. B. Burkholder and A. R. Ravishankara, Reaction of OH with HO2NO2 (peroxynitric acid): Rate coefficients between 218 and 335 K and product yields at 298 K, J. Phys. Chem. A, 2004, 108, 1139-1149.
- 13 H. Hippler and J. Troe, Rate Constants of the Reaction HO+H<sub>2</sub>O<sub>2</sub>->HO<sub>2</sub>+H<sub>2</sub>O at T-Greater-Than-or-Equal-to-1000-K, Chem. Phys. Lett., 1992, 192, 333-337.
- 14 H. Hippler, H. Neunaber and J. Troe, Shock Wave-Studies of the Reactions HO+H<sub>2</sub>O<sub>2</sub>->H<sub>2</sub>O+HO<sub>2</sub> and HO+HO<sub>2</sub>->H<sub>2</sub>O+O<sub>2</sub> between 930 and 1680 K, J. Chem. Phys., 1995, 103, 3510-3516.
- 15 Z. K. Hong, R. D. Cook, D. F. Davidson and R. K. Hanson, A Shock Tube Study of OH +  $H_2O_2$  ->  $H_2O$  +  $HO_2$  and  $H_2O_2$  +  $M_2O_2$ -> 2OH+M using Laser Absorption of H2O and OH, J. Phys. Chem. A, 2010, 114, 5718-5727.
- 16 M. Bahri, Y. Tarchouna, N. Jaidane, Z. Ben Lakhdar and J. P. Flament, Ab initio study of the hydrogen abstraction reaction  $H_2O_2+OH$  ->  $HO_2+H_2O$ , *J*. Mol.Struct.: THEOCHEM, 2003, 664, 229-236.
- 17 F. Atadinc, H. Gunaydin, A. S. Ozen and V. Aviyente, A quantum mechanical approach to the kinetics of the hydrogen abstraction reaction H<sub>2</sub>O<sub>2</sub>+OH -> HO<sub>2</sub>+H<sub>2</sub>O, Int. J. Chem. Kinet., 2005, 37, 502-514.
- 18 B. Ginovska, D. M. Camaioni and M. Dupuis, Reaction pathways and excited states in H<sub>2</sub>O<sub>2</sub>+OH -> HO<sub>2</sub>+H<sub>2</sub>O: A new ab initio investigation, J. Chem. Phys., 2007, 127, 084309.

- 19 R. J. Buszek, M. Torrent-Sucarrat, J. M. Anglada and I. S. Francisco, Effects of a Single Water Molecule on the OH+H<sub>2</sub>O<sub>2</sub> Reaction, J. Phys. Chem. A, 2012, **116**, 5821–5829.
- 20 J. H. Thorpe, C. A. Lopez, T. L. Nguyen, J. H. Baraban, D. H. Bross, B. Ruscic and J. F. Stanton, High-accuracy extrapolated ab initio thermochemistry. IV. A modified recipe for computational efficiency, J. Chem. Phys., 2019, **150**, 224102.
- 21 T. L. Nguyen and J. F. Stanton, Pragmatic Solution for a Fully E,J-Resolved Master Equation, J. Phys. Chem. A, 2020, 124, 2907-2918.
- 22 T. L. Nguyen and J. F. Stanton, A Steady-State Approximation to the Two-Dimensional Master Equation for Chemical Kinetics Calculations, J. Phys. Chem. A, 2015, 119, 7627-7636.
- 23 T. L. Nguyen and J. F. Stanton, Ab Initio Thermal Rate Calculations of HO + HO =  $O(^{3}P)$  + H<sub>2</sub>O Reaction and Isotopologues, J. Phys. Chem. A, 2013, 117, 2678-2686.
- 24 T. L. Nguyen and J. Peeters, The  $CH(X^2Pi) + H_2O$  reaction: two transition state kinetics, Phys. Chem. Chem. Phys., 2021, 23, 16142-16149.
- 25 W. H. Miller, Semiclassical Theory for Non-Separable Systems - Construction of Good Action-Angle Variables for Reaction-Rate Constants, Faraday Discuss., 1977, 62, 40-46.
- 26 W. H. Miller, R. Hernandez, N. C. Handy, D. Jayatilaka and A. Willetts, Abinitio Calculation of Anharmonic Constants for a Transition-State, with Application to Semiclassical Transition-State Tunneling Probabilities, Chem. Phys. Lett., 1990, 172, 62-68.
- 27 R. Hernandez and W. H. Miller, Semiclassical Transition-State Theory - a New Perspective, Chem. Phys. Lett., 1993, 214, 129-136.
- 28 T. L. Nguyen, J. F. Stanton and J. R. Barker, A practical implementation of semi-classical transition state theory for polyatomics, Chem. Phys. Lett., 2010, 499, 9-15.
- 29 T. L. Nguyen, J. F. Stanton and J. R. Barker, Ab Initio Reaction Rate Constants Computed Using Semiclassical Transition-State Theory: HO+H<sub>2</sub> -> H<sub>2</sub>O+H and Isotopologues, J. Phys. Chem. A, 2011, 115, 5118-5126.
- 30 B. Ruscic and D. H. Bross, Active Thermochemical Tables (ATcT) Values Based on Ver. 1.148 of the Thermochemical Network, 2023.
- 31 D. A. Matthews, L. Cheng, M. E. Harding, F. Lipparini, S. Stopkowicz, T. C. Jagau, P. G. Szalay, J. Gauss and Stanton, Coupled-cluster J. techniques computational chemistry: The CFOUR program package, J. Chem. Phys., 2020, 152, 214108.
- 32 M. Kalley, et al., MRCC, a quantum chemical program suite written by M. Kallay and co-workers, J. Chem. Phys., 2013, 139, 094105), as well as: www.mrcc.hu.
- 33 J. R. Barker, T. L. Nguyen, J. F. Stanton, C. Aieta, M. Ceotto, F. Gabas, T. J. D. Kumar, C. G. L. Li, L. L. Lohr, A. Maranzana, N. F. Ortiz, J. M. Preses, J. M. Simmie, J. A. Sonk and P. J. Stimac, MULTIWELL Program Suite, Climate and Space Sciences and Engineering, University of Michigan, Ann Arbor, MI, 48109-2143, 2022.
- 34 H. Eyring, The activated complex in chemical reactions, J. Chem. Phys., 1935, 3, 107-115.

- 35 M. G. Evans and M. Polanyi, Some applications of the transition state method to the calculation of reaction velocities, especially in solution, *Trans. Faraday Soc.*, 1935, 31, 0875–0893.
- 36 D. G. Truhlar, B. C. Garrett and S. J. Klippenstein, Current status of transition-state theory, *J. Phys. Chem.*, 1996, **100**, 12771–12800.
- 37 W. L. Hase, Variational Unimolecular Rate Theory, *Acc. Chem. Res.*, 1983, **16**, 258–264.
- 38 T. L. Nguyen and J. F. Stanton, Pressure-Dependent Rate Constant Caused by Tunneling Effects: OH + HNO<sub>3</sub> as an Example, *J. Phys. Chem. Lett.*, 2020, **11**, 3712–3717.
- 39 T. L. Nguyen, B. Ruscic and J. F. Stanton, A master equation simulation for the OH + CH<sub>3</sub>OH reaction, *J. Chem. Phys.*, 2019, **150**, 084105.
- 40 T. L. Nguyen, A. Perera and J. Peeters, High-accuracy first-principles-based rate coefficients for the reaction of OH and CH<sub>3</sub>OOH, *Phys. Chem. Chem. Phys.*, 2022, 24, 26684–26691.
- 41 J. A. Miller, S. J. Klippenstein, S. H. Robertson, M. J. Pilling, R. Shannon, J. Zador, A. W. Jasper, C. F. Goldsmith and M. P. Burke, Comment on "When Rate Constants Are Not Enough", *J. Phys. Chem. A*, 2016, **120**, 306–312.