# Chemical Science

# EDGE ARTICLE



Cite this: Chem. Sci., 2016, 7, 3780

## Overcoming naphthoquinone deactivation: rhodium-catalyzed C-5 selective C–H iodination as a gateway to functionalized derivatives†

Guilherme A. M. Jardim,<sup>ab</sup> Eufrânio N. da Silva Júnior<sup>\*b</sup> and John F. Bower<sup>\*a</sup>

We report a Rh-catalyzed method for the C-5 selective C–H iodination of naphthoquinones and show that complementary C-2 selective processes can be achieved under related conditions. C–C bond forming derivatizations of the C-5 iodinated products provide a gateway to previously inaccessible A-ring analogues. The present study encompasses the first catalytic directed *ortho*-functionalizations of simple (non-bias) naphthoquinones. The strategic considerations outlined here are likely to be applicable to C–H functionalizations of other weakly coordinating and/or redox sensitive substrates.

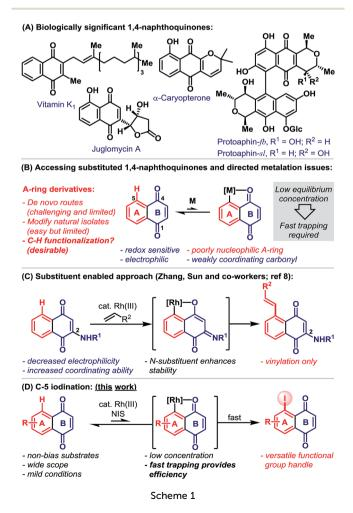
Received 21st January 2016 Accepted 18th February 2016 DOI: 10.1039/c6sc00302h

www.rsc.org/chemicalscience

### Introduction

1,4-Naphthoquinones function as redox cyclers and alkylating agents in a wide range of biological processes.<sup>1</sup> For example, vitamin K encompasses a family of 2-methyl-1,4-naphthoquinones that act as cofactors for the post-translational carboxylation of glutamic acid residues, a process that is essential to blood coagulation and bone metabolism.1e Other notable naphthoquinones include the juglomycins,<sup>2a</sup> dimeric pyranonaphthoquinones, such as protoaphin-fb and protoaphin-sl<sup>2b-e</sup> and the lapachones (Scheme 1A).<sup>2f</sup> Because of their biological importance, significant efforts are devoted to the synthesis and evaluation of a wide range of naphthoguinone derivatives.3 While methods for the modification of the quinone B-ring are reasonably well established,<sup>4</sup> flexible protocols that allow the direct functionalization of the benzenoid A-ring are rare (Scheme 1B).5 This situation is exacerbated by the limitations associated with de novo naphthoquinone construction.6 Consequently, medicinal studies on A-ring analogues are, in the main, limited to simple derivatives of natural isolates.

Catalytic directed *ortho*-C–H metalation has emerged as a powerful platform for the preparation of diverse aromatic compounds.<sup>7</sup> However, its application to the modification of naphthoquinones is limited by (a) their susceptibility to reduction, (b) their high electrophilicity, (c) the low nucleophilicity of the benzenoid A-ring and (d) the weak coordinating ability of the B-ring carbonyls (Scheme 1B). Indeed, we are aware of only one protocol that enables catalytic carbonyl directed C–H functionalization of the naphthoquinone A-ring





View Article Online

View Journal | View Issue

<sup>&</sup>quot;School of Chemistry, University of Bristol, Bristol, BS8 1TS, UK. E-mail: john.bower@ bris.ac.uk

<sup>&</sup>lt;sup>b</sup>Institute of Exact Sciences, Department of Chemistry, Federal University of Minas Gerais, Belo Horizonte, MG, 31270-901, Brazil. E-mail: eufranio@ufmg.br

<sup>†</sup> Electronic supplementary information (ESI) available: Experimental procedures and characterisation data for all compounds are provided. CCDC 1441683–1441694. For ESI and crystallographic data in CIF or other electronic format see DOI: 10.1039/c6sc00302h

(Scheme 1C).<sup>8</sup> Here, Rh(III)-catalyzed C-5 vinylation required the strategic installation of a C-2 amino substituent, which was crucial for facilitating cyclometalation.

Carbonyl directed ortho-metalation with late transition metals is usually a reversible process,<sup>7,9</sup> where the equilibrium depends upon both the nucleophilicity of the arene and the coordinating strength of the directing group (Scheme 1B). Neither aspect is favorable for naphthoquinones, so an efficient process must necessarily rely upon fast trapping of the metalated intermediate. In considering this, we sought to introduce a synthetically versatile handle under conditions that avoid nucleophilic or reducing reagents. Consequently, we were drawn to the ortho-C-H iodination protocol reported by Glorius and co-workers,9 which involves the trapping of cyclometalated aryl-Rh(III) complexes with NIS. This reagent is highly reactive, oxidative and also non-nucleophilic, such that it seemed well suited to C-5 selective iodination. In this report, we outline the development and scope of this protocol, which provides, for the first time, a C-H activation-based gateway to diverse A-ring analogues (Scheme 1D). Additionally, we disclose that, in certain cases, fine tuning of the Rh-system enables a complete switch to C-2 selective iodination.

#### Results and discussion

Preliminary studies involved exposing naphthoquinone **1a** to a variety of electrophilic iodine sources in the presence of *in situ* generated cationic Rh(m)-systems (Table 1). These experiments revealed that achieving both high conversion and high C-5 regioselectivity was likely to be challenging. [RhCp\*Cl<sub>2</sub>]<sub>2</sub>/AgNTf<sub>2</sub> in combination with NIS and Cu(OAc)<sub>2</sub> resulted in only a 39% yield of **2a**, albeit with 10 : 1 selectivity over C-2 regioisomer **3a** (entry 1). Other electrophilic iodine sources were less effective; for example, DIH led to substantial quantities of C-2 adduct **3a** 

and bis-iodinated product 4 (entry 2). Extensive optimization efforts were undertaken to identify an effective system, and, in part, these studies focussed on the use of other acetate ligated Lewis acids in combination with a range of Rh(m)-precatalysts (entries 3-8).10 However none of these systems were especially effective, with the key issue being competitive degradation of the iodinating agent under the reaction conditions. To resolve this, microwave conditions were investigated.<sup>11</sup> Pleasingly, by heating at 65 W (50 °C), a 54% yield of 2a was obtained after just 2.5 hours (entry 9). Under these conditions, the major byproduct was bis-iodinated adduct 4, which was formed in 14% yield. Further refinement led to the conditions outlined in entry 10, which deliver 2a in 69% yield and with high selectivity over 3a and 4.12 The conversion of 1a to 2a has been achieved previously in 34% overall yield, but this required a substrate specific 5 step sequence via a potentially hazardous diazonium intermediate.13 Thus, the efficiency and generality (vide infra) of the new protocol described here is both notable and synthetically enabling.

The scope of the new process is outlined in Table 2. Naphthoquinones 1b-e possessing C-8 substitution underwent efficient iodination to provide targets 2b-e in good to excellent yield. As expected, the efficiency of the process decreases as the benzenoid ring becomes more electron deficient, and, accordingly, nitro adduct 2f was generated in only 24% yield. Systems with substituents at C-6 or C-7 can potentially deliver two different regioisomeric products. Perhaps as a result of secondary coordination by the methoxy group, naphthoquinone 1g afforded selectively adduct 2g, wherein iodination has occurred at the more hindered ortho-position. Conversely, methyl-substituted system 1h favored iodination at the less hindered ortho-site to deliver iodide 2h in 63% yield. Halogen substituents are tolerated and bromo- and chloro-naphthoquinones 1j-l were converted to targets 2j-l in synthetically useful yields. For 2j, the high ortho-regioselectivity may reflect

 Table 1
 Selected optimization results

		$\begin{array}{c} & \begin{array}{c} & \end{array} \\ & \end{array} \\ & \end{array} \end{array} \end{array} \end{array} \\ & \begin{array}{c} & \begin{array}{c} & \begin{array}{c} & \begin{array}{c} & \begin{array}{c} & \end{array} \end{array} \\ & \begin{array}{c} & \end{array} \end{array} \\ & \begin{array}{c} & \end{array} \end{array} \\ & \begin{array}{c} & \end{array} \end{array} \\ & \begin{array}{c} & \begin{array}{c} & \begin{array}{c} & \end{array} \end{array} \\ & \begin{array}{c} & \begin{array}{c} & \end{array} \end{array} \\ & \begin{array}{c} & \end{array} \\ & \begin{array}{c} & \end{array} \end{array} \\ \\ & \begin{array}{c} & \end{array} \end{array} \\ \\ & \end{array} \end{array} \\ \end{array} \\ \end{array} \\ \end{array} \\ \end{array} \end{array} \\ \end{array} \end{array} \\ \end{array} \\$						
Entry	Rh-source	X	Additive	I <sup>+</sup> source	Y	Temp/°C	Z	2a : 3a : 4
1	$[RhCp*Cl_2]_2$ (2.5%)	10	$Cu(OAc)_2$	NIS	220	120	22	39:8:0
2	$[RhCp*Cl_2]_2$ (2.5%)	10	$Cu(OAc)_2$	DIH	140	120	22	4:14:10
3	$[RhCp*Cl_2]_2$ (2.5%)	10	$Cu(OPiv)_2$	NIS	140	120	22	14:0:0
4	$[RhCp*Cl_2]_2$ (2.5%)	10	$Zn(OAc)_2$	NIS	140	120	22	18:0:0
5	$[RhCp*Cl_2]_2$ (4%)	10	$Cu(OAc)_2$	NIS	120	100	16	44:5:0
6	$[RhCp^{*i-pr}Cl_2]_2$ (4%)	10	$Cu(OAc)_2$	NIS	120	100	16	39:8:0
7	$[RhCp^{*CF_3}Cl_2]_2$ (4%)	10	$Cu(OAc)_2$	NIS	120	100	16	3:0:0
8	$[RhCp*(OAc)_2](4\%)$	10	$Cu(OAc)_2$	NIS	120	100	16	32:2:0
9	$[RhCp*Cl_2]_2$ (4%)	10	$Cu(OAc)_2$	NIS	$120  50^a$	(65 W)	2.5	54:0:14
10	$[RhCp*Cl_2]_2$ (3.75%)	20	$Cu(OAc)_2$	NIS	$100 \ 45^{a}$	(60 W)	2	69:0:5

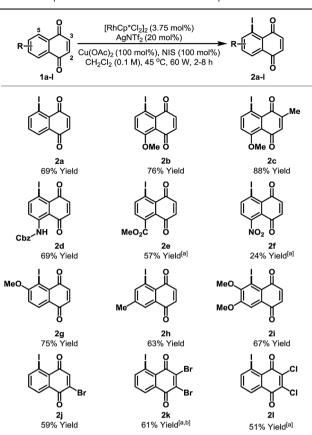
R<sup>1</sup> 0 Ⅰ ∥

[Rh]-source

AgNTf<sub>2</sub> (X mol%)

0 II

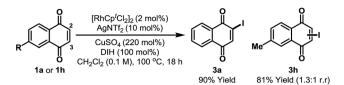
 $^{a}$  External temperature of the reaction vessel. NIS = *N*-iodosuccinimide. DIH = 1,3-diiodo-5,5-dimethylhydantoin. Cp\* $^{i$ -Pr} = isopropyl tetramethylcyclopentadienyl. Cp\* $^{CP_{3}}$  = trifluoromethyl tetramethylcyclopentadienyl.



<sup>*a*</sup> <5% bis-iodination was observed in all cases. NIS = *N*-iodosuccinimide. [a] 5 mol% [RhCp\*Cl<sub>2</sub>]<sub>2</sub> and 27 mol% AgNTf<sub>2</sub> were used. [b] Run at 65  $^{\circ}$ C and 75 W.

the higher basicity of the C-4 carbonyl of **1j**. In all cases, only trace quantities ( $\leq$ 5%) of bis-iodinated and C-2/3 iodinated products were observed (*cf.* **4** and **3a**), and no significant iodination occurred in the absence of Rh-catalyst. Structural assignments were based on detailed NMR analysis (DEPT, COSY, HSQC, HMBC) and X-ray structures of **2a–c**, **2f**, **2j** and **2k**.<sup>14</sup>

During optimization we noted that the regioselectivity of iodination is strongly influenced by the nature of the Lewis acidic additive. Acetate based systems consistently provided high selectivity for C-5, likely via a Rh-acetate promoted concerted metalation-deprotonation mechanism (cf. Table 1, entry 8).<sup>15</sup> By switching from  $Cu(OAc)_2$  to  $CuSO_4$  we were able to develop a complementary C-2 selective iodination protocol (Scheme 2).10,16 Under optimized conditions, iodination of 1a generated 3a in 90% yield and with complete regioselectivity. Perez and co-workers have shown that morpholine-iodine complex can convert 1a to 3a, but in only 35% yield and as a mixture of products.<sup>17</sup> For unsymmetrical systems, such as 1h, C-2 vs. C-3 selectivity was not readily controlled and 3h was formed as a mixture of these two regioisomers.18 At the present stage, C-3 selective iodination of systems possessing substitution at C-2 is not feasible, perhaps due to steric inhibition of the C-H metalation event.



Scheme 2 C-2 selective iodination. DIH = 1,3-diiodo-5,5-dime-thylhydantoin.  $Cp^t = 1,3$ -di-*tert*-butylcyclopentadienyl.

In principle, the activation mode employed here should enable other selective naphthoguinone C-H functionalizations. However, as outlined in the introduction, efficient processes likely require highly reactive and non-reducing coupling partners. Accordingly, we have been unable to achieve direct C-H activation based C-C bond formations.19 However, the iodinated products described here provide a gateway to this important goal (Fig. 1). Because of the synthetic inaccessibility of Aring halogenated naphthoquinones, Pd-catalyzed crosscouplings involving the benzenoid ring have not been developed. This aspect is challenging because the quinone moiety can act as an oxidant or ligand for Pd.<sup>20</sup> For example, arylation of 2a could not be achieved under Suzuki conditions and only decomposition products were observed. After extensive investigation, we established that mild Stille cross-couplings<sup>21</sup> are effective and, using this approach, arylated derivative 5a was isolated in high yield. Heck reactions are another promising avenue and Pd(0)-catalyzed reaction of 2a with ethyl acrylate delivered 5b in 66% yield.22 To date, alkynylation under Sonogashira conditions has not been fruitful but the use of stoichiometric alkynyl copper(1) reagents is feasible and this allowed the isolation of 5c in 64% yield.13 The studies outlined in Fig. 1 validate short and diversifiable entries to previously challenging naphthoquinone targets.

Preliminary results suggest that other highly electrophilic reagents might also be effective for C-5 selective functionalization (Scheme 3). Using DBH, Rh-catalyzed C-5 selective bromination of **1a** proceeded in 66% yield to afford a 7 : 2 mixture of C-5 and C-2 bromides **6**/7; the structure of **6** was confirmed by single crystal X-ray diffraction.<sup>13</sup> The most direct previous entry to **6** involved oxidation of 2-bromonaphthalene, but this afforded the target in only 15% yield and as a complex mixture of isomers.<sup>23</sup> Alternative C-2 selective bromination can be achieved by adapting the conditions outlined in Scheme 2 and this enabled the selective formation of **7** in 88% yield from **1a**.

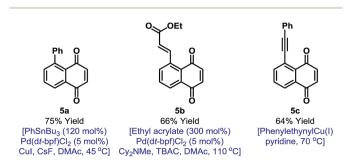
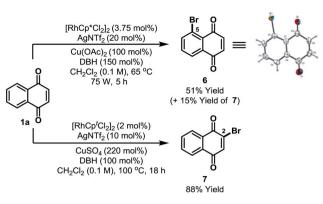


Fig. 1 C–C bond forming derivatizations of **2a**. TBAC = tetra-*n*-butylammonium chloride, DMAc = N,N-dimethylacetamide.



Scheme 3 C-5 and C-2 selective bromination. DBH = 1,3-dibromo-5,5-dimethylhydantoin.  $Cp^t = 1,3$ -di-*tert*-butylcyclopentadienyl.

#### Conclusions

In conclusion, we report an efficient and reliable methodology for C-5 selective C-H iodination of naphthoquinoidal compounds and show that complementary C-2 selective processes can be achieved under related conditions. To the best of our knowledge, the present study provides the first method for catalytic directed *ortho*-functionalization of simple (nonbias) naphthoquinones. The iodinated products are amenable to C-C bond forming derivatizations and this enables flexible modifications to the naphthoquinone A-ring. The chemistry opens up new avenues for biological investigation and is likely to be of wide general interest. In broader terms, the strategic considerations outlined here may guide the development of catalytic C-H functionalizations involving other weakly coordinating and/or redox sensitive substrates.

#### Acknowledgements

G. A. M. J. thanks the CNPq Science without Borders program for a scholarship. We thank the X-ray crystallography service at the School of Chemistry, University of Bristol, for analysis of the products described here. J. F. B. is indebted to the Royal Society for the provision of a University Research Fellowship. E. N. S. J. thanks the Royal Society of Chemistry for a JWT Jones Travelling Fellowship, CAPES and CNPq for research support.

### Notes and references

- (a) R. H. Thomson, Naturally Occurring Quinones, Academic Press, London, 2nd edn, 1971; (b) R. H. Thomson, Naturally Occurring Quinones III Recent Advances, Chapman and Hall, London, 3rd edn, 1987; (c) G. Powis, Pharmacol. Ther., 1987, 35, 57; (d) P. J. O'Brien, Chem.-Biol. Interact., 1991, 80, 1; (e) E. A. Hillard, F. C. Abreu, D. C. Ferreira, G. Jaouen, M. O. F. Goulart and C. Amatore, Chem. Commun., 2008, 2612; (f) L.-O. Klotz, X. Hou and C. Jacob, Molecules, 2014, 19, 14902.
- 2 (a) K. Ushiyama, N. Tanaka, H. Ono and H. Ogata, Jpn. J. Antibiot., 1971, 24, 197; (b) J. P. E. Human,

A. W. Johnston, S. F. MacDonald and A. R. Todd, *J. Chem.* Soc., 1950, 477; (c) H. Duewell, A. W. Johnston, S. F. MacDonald and A. R. Todd, *J. Chem. Soc.*, 1950, 485, selected reviews on pyranonaphthoquinones; (d) M. A. Brimble, L. J. Duncalf and M. R. Nairna, *Nat. Prod. Rep.*, 1999, **16**, 267; (e) C. D. Donner, *Nat. Prod. Rep.*, 2015, **32**, 578; (f) S. Hannedouche, J. P. Souchard, I. Jacquemond-Collet and C. Moulis, *Fitoterapia*, 2002, 73, 520.

- 3 Selected studies: (a) B. C. Cavalcanti, I. O. Cabral, F. A. R. Rodrigues, F. W. A. Barros, D. D. Rocha, H. I. F. Magalhães, D. J. Moura, J. Saffi, J. A. P. Henriques, T. S. C. Carvalho, M. O. Moraes, C. Pessoa, I. M. M. de Melo and E. N. da Silva Júnior, J. Braz. Chem. Soc., 2013, 24, 145; (b) G. A. M. Jardim, T. T. Guimarães, M. C. F. R. Pinto, B. C. Cavalcanti, K. M. Farias, C. Pessoa, C. C. Gatto, D. K. Nair, I. N. N. Namboothiri and E. N. da Silva Júnior, Med. Chem. Commun., 2015, 6, 120; (c) G. A. M. Jardim, W. J. Reis, M. F. Ribeiro, F. M. Ottoni, R. J. Alves, T. L. Silva, M. O. F. Goulart, A. L. Braga, R. F. S. Menna-Barreto, K. Salomão, S. L. de Castro and E. N. da Silva Júnior, RSC Adv., 2015, 5, 78047; (d) V. Jamier, L. A. Ba and C. Jacob, Chem.-Eur. J., 2010, 16, 10920; (e) F. Prati, C. Bergamini, M. T. Molina, F. Falchi, A. Cavalli, M. Kaiser, R. Brun, R. Fato and M. L. Bolognesi, Med. Chem., 2015, 58, 6422; (f) A. Reichstein, J. Vortherms, S. Bannwitz, J. Tentrop, H. Prinz and S. K. Müller, J. Med. Chem., 2012, 55, 7273.
- 4 Selected methodologies: (a) X. Wang, Y. Ye, G. Ji, Y. Xu,
  S. Zhang, J. Feng, Y. Zhang and J. Wang, Org. Lett., 2013,
  15, 3730; (b) J. Bian, X. Qian, N. Wang, T. Mu, X. Li,
  H. Sun, L. Zhang, Q. You and X. Zhang, Org. Lett., 2015, 17,
  3410; (c) R. Samanta, R. Narayan and A. P. Antonchick, Org.
  Lett., 2012, 14, 6108; (d) C. S. Lisboa, V. G. Santos,
  B. G. Vaz, N. C. de Lucas, M. N. Eberlin and S. J. Garden,
  J. Org. Chem., 2011, 76, 5264; D. Wang, B. Ge, L. Li, J. Shan
  and Y. Ding, J. Org. Chem., 2014, 79, 8607.
- 5 Aromatic substitution approaches are generally reliant on initial C-H nitration. For example, see: H. Li, R. Liu, Y. Ji and Y. Wang, *J. Chem. Pharm. Res.*, 2014, **6**, 72.
- 6 The assembly and oxidation of a suitable precursor is a common approach but the latter step often proceeds in low yield and/or selectivity. Representative studies: (a) P. Jacob, P. S. Callery, A. T. Shulgin and N. Castagnoli, J. Org. Chem., 1976, 41, 3627; (b) Y. Tanoue and A. Terada, Bull. Chem. Soc. Jpn., 1988, 61, 2039; (c) D. W. Kim, H. Y. Choi, K.-J. Lee and D. Y. Chi, Org. Lett., 2001, 3, 445. Reviews that encompass this issue; (d) V. P. Papageorgiou, A. N. Assimopoulou, E. A. Couladouros, D. Hepworth and K. C. Nicolaou, Angew. Chem., Int. Ed., 1999, 38, 270; (e) V. Nair and A. Deepthi, Tetrahedron, 2009, 65, 10745.
- 7 Recent methodologies: (a) Y. Lu, H.-W. Wang, J. E. Spangler,
  K. Chen, P.-P. Cui, Y. Zhao, W.-Y. Sun and J.-Q. Yu, *Chem. Sci.*, 2015, 6, 1923; (b) X. Qin, D. Sun, Q. You, Y. Cheng,
  J. Lan and J. You, *Org. Lett.*, 2015, 17, 1762; (c) T. Gensch,
  S. Vásquez-Céspedes, D.-G. Yu and F. Glorius, *Org. Lett.*, 2015, 17, 3714; (d) Y. Suzuki, B. Sun, K. Sakata, T. Yoshino,
  S. Matsunaga and M. Kanai, *Angew. Chem., Int. Ed.*, 2015,

54, 9944. Selected reviews; (e) F. Kakiuchi and S. Murai, *Top.* Organomet. Chem., 1999, 3, 47; (f) Y. J. Park and C.-H. Jun, Bull. Korean Chem. Soc., 2005, 26, 871; (g) F. Kakiuchi and T. Kochi, Synthesis, 2008, 3013; (h) D. A. Colby, R. G. Bergman and J. A. Ellman, Chem. Rev., 2010, 110, 624; (i) D. A. Colby, A. S. Tsai, R. G. Bergman and J. A. Ellman, Acc. Chem. Res., 2012, 45, 814; (j) P. B. Arockiam, C. Bruneau and P. H. Dixneuf, Chem. Rev., 2012, 112, 5879; (k) Q.-Z. Zheng and N. Jiao, Tetrahedron Lett., 2014, 55, 1121.

- 8 C. Zhang, M. Wang, Z. Fan, L.-P. Sun and A. Zhang, *J. Org. Chem.*, 2014, **79**, 7626.
- 9 N. Schröder, J. Wencel-Delord and F. Glorius, *J. Am. Chem. Soc.*, 2012, **134**, 8298.
- 10 The synthesis and utility of the modified RhCp complexes used here has been outlined previously.  $[RhCp^{*i-Pr}Cl_2]_2$ : (a) T. Piou and T. Rovis, J. Am. Chem. Soc., 2014, 136, 11292; (b)  $[RhCp^{*CF_3}Cl_2]_2$ : J. M. Neely and T. Rovis, J. Am. Chem. Soc., 2014, 136, 2735; (c) F. Romanov-Michailidis, K. F. Sedillo, J. M. Neely and T. Rovis, J. Am. Chem. Soc., 2015, **137**, 8892. [RhCp<sup>t</sup>Cl<sub>2</sub>]<sub>2</sub>: (d) E. L. Dias and R. H. Grubbs, Organometallics, 1998, 17, 2758; (e) T. K. Hyster and T. Rovis, Chem. Commun., 2011, 47, 11846; (f) T. K. Hyster, D. M. Dalton and T. Rovis, Chem. Sci., 2015, 6, 254; (g) T. Piou and T. Rovis, Nature, 2015, 527, 86.  $[RhCp^*(OAc)_2]$ : (h) P. M. Boyer, C. P. Roy, J. M. Bielski and J. S. Merola, Inorg. Chim. Acta, 1996, 245, 7. For related ligand modifications, see: (i) Y. Hoshino, Y. Shibata and K. Tanaka, Adv. Synth. Catal., 2014, 356, 1577; (j) M. Fukui, Y. Hoshino, T. Satoh, M. Miura and K. Tanaka, Adv. Synth. Catal., 2014, 356, 1638; (k) T. A. Davis, C. Wang and T. Rovis, Synlett, 2015, 26, 1520; (1) M. D. Wodrich, B. Ye, J. F. Gonthier, C. Corminboeuf and N. Cramer, Chem.-Eur. J., 2014, 20, 15409.
- 11 For reviews and discussion on the benefits of microwave heating for transition metal catalyzed processes, see: (a) M. R. Rosana, Y. Tao, A. E. Stiegman and G. B. Dudley, *Chem. Sci.*, 2012, 3, 1240; (b) B. K. Singh, N. Kaval, S. Tomar, E. Van der Eycken and V. S. Parmar, *Org. Process Res. Dev.*, 2008, 12, 468; (c) P. Appukkuttan and E. Van der Eycken, *Eur. J. Org. Chem.*, 2008, 1133; (d) M. Larhed, C. Moberg and A. Hallberg, *Acc. Chem. Res.*, 2002, 35, 717.
- 12 A CEM Discover microwave was used in combination with a customized, re-sealable reaction tube (see the ESI<sup>†</sup>).

Under optimized conditions, a constant power input of 60 W was applied and the outer wall of the reaction tube was maintained at 45 °C using a cooling flow of  $N_2$ . For the conversion of **1a** to **2a**, very similar results (71% yield of **2a**) were achieved using a Biotage Initiator 8 microwave reactor. Heating at 45 °C under conventional thermal conditions (oil bath) gave only an 8% yield of **2a**, which is consistent with microwave conditions providing more efficient heating (see ref. 11).

- 13 N. V. Ivashkina, V. S. Romanov, A. A. Moroz and M. S. Shvartsberg, *Izv. Akad. Nauk SSSR, Ser. Khim.*, 1984, 2561.
- 14 CCDC 1441683–1441694† contain the supplementary crystallographic data for this paper.
- 15 (a) J. Jiang, R. Ramozzi and K. Morokuma, *Chem.-Eur. J.*, 2015, 21, 11158; (b) A. P. Walsh and W. D. Jones, *Organometallics*, 2015, 34, 3400.
- 16 Rh(m)-catalyzed C-2 selective C-C bond forming processes involving quinones have been developed: Y. Moon, Y. Jeong, D. Kook and S. Hong, *Org. Biomol. Chem.*, 2015, 13, 3918. For a related process, see: X. Zhang, F. Wang, Z. Qi, S. Yu and X. Li, *Org. Lett.*, 2014, 16, 1586.
- 17 A. L. Perez, G. Lamoureux and A. Herrera, *Synth. Commun.*, 2004, 34, 3389.
- 18 For systems that possess electron donating groups on the Bring (*e.g.* **1b**) this counterion effect is overridden and iodination occurs preferentially at C-5.
- 19 For example, attempted C-5 vinylation of **1a** under the conditions outlined in ref. 8 proceeded in <5% yield.
- 20 This issue has been noted in studies on the direct functionalization of quinones: (a) Y. Fujiwara, V. Domingo, I. B. Seiple, R. Gianatassio, M. Del Bel and P. S. Baran, J. Am. Chem. Soc., 2011, 133, 3292; (b) S. E. Walker, J. A. Jordan-Hore, D. G. Johnson, S. A. Macgregor and A.-L. Lee, Angew. Chem., Int. Ed., 2014, 53, 13876.
- 21 (a) T. J. Colacot and H. A. Shea, Org. Lett., 2004, 6, 3731; (b)
  S. P. H. Mee, V. Lee and J. E. Baldwin, Angew. Chem., Int. Ed., 2004, 43, 1132.
- 22 P. M. Murray, J. F. Bower, D. K. Cox, E. K. Galbraith, J. S. Parker and J. B. Sweeney, *Org. Process Res. Dev.*, 2013, 17, 397.
- 23 M. Periasamy and M. V. Bhatt, Synthesis, 1997, 330.