## **RSC Advances**



### **REVIEW**

View Article Online
View Journal | View Issue



Cite this: RSC Adv., 2020, 10, 39171

## Investigation of the process stability of different anammox configurations and assessment of the simulation validity of various anammox-based kinetic models

Chunyan Wang, ab Hanyang Wu,†c Bin Zhu, Jianyang Song, Tingjie Lu, Yu-You Lid and Qiqui Niu to

Over the last 30 years, the successful implementation of the anammox process has attracted research interest from all over the world. Various reactor configurations were investigated for the anammox process. However, the construction of the anammox process is a delicate topic in regards to the high sensitivity of the biological reaction. To better understand the effects of configurations on the anammox performance, process-kinetic models and activity kinetic models were critically overviewed, respectively. A significant difference in the denitrification capabilities was observed even with similar dominated functional species of anammox with different configurations. Although the kinetic analysis gained insight into the feasibility of both batch and continuous processes, most models were often applied to match the kinetic data in an unsuitable manner. The validity assessment illustrated that the Grau second-order model and Stover–Kincannon model were the most appropriate and shareable reactor-kinetic models for different anammox configurations. This review plays an important role in the anammox process performance assessment and augmentation of the process control.

Received 7th August 2020 Accepted 5th October 2020

DOI: 10.1039/d0ra06813f

rsc.li/rsc-advances

#### 1. Introduction

With the development of the economy of the world, eutrophication has spread fast and led to serious aquatic environmental pollution, especially in the developing countries. The excessively discharged nitrogen can cause many negative impacts, such as eutrophication. Therefore, nitrogen removal shall be processed in a sustainable way, especially for wastewater treatment with a low C/N ratio. With the lower capital investment, less operational maintenance, no additional organic carbon source, 90% reduction of sludge and the limited emission of  $N_2O$ , the anaerobic ammonia oxidation (anammox) process is a new nitrogen removal technology that has gained widespread attention. However, despite the increasing interest in the anammox application, there were still many difficulties, such as the low bacterial growth rate and the sensitivity to the environmental factors.

Anammox processes can be conducted in many different configurations. Each process has its own optimized operations and characteristics based on the design of the reactor. However, it is generally known that common reactors have certain shortcomings, and that appropriate operation conditions should be fully investigated to prevent the process from failure without optimized operation.4 Different reactors have different capabilities of nitrogen removal. Among the applied reactors, the Sequencing Batch Reactor (SBR), Up Flow Anaerobic Sludge Blanket (UASB) and Membrane Bio-Reactor (MBR) were the most popular configurations with different configuration structures that benefit the biomass enrichment in the form of the biofilm or for avoiding sludge wash out.5-7 The aim of optimizing the operational conditions is to enhance the efficiency of nitrogen removal.8 The effects of environmental factors at various operational options on the anammox microbial community were also reported.9 Moreover, the microbial residence time plays a critical role in the taxonomic composition and functional description of the microbial communities.10

A large number of previous studies focused on experimental and mathematical methods. <sup>11-13</sup> The process-kinetic models are powerful tools for investigating the performances of different configurations during the anammox process. Appropriate kinetic mathematical models are enabled to assess, control, and mitigate the process inhibition and process optimization.

<sup>&</sup>quot;School of Biological and Chemical Engineering, Nanyang Institute of Technology, Nanyang 473004, China

<sup>&</sup>lt;sup>b</sup>School of Environmental Science and Engineering, Shandong University, Jinan 250100, China. E-mail: niugg96@163.com

Jiangxi Bocent Advanced Ceramic Environmental Technology Co., Ltd, Pingxiang 337000, China

<sup>&</sup>lt;sup>d</sup>Department of Civil and Environmental Engineering, Graduate School of Engineering Tohoku University, Miyagi 980-8579, Japan

<sup>†</sup> These authors contributed equally to this work.

RSC Advances Review

These models can be employed to achieve many key objectives involving the optimization of the chemical processes, assessment of the reaction hazards, and the design of emergency relief systems. 14,15 Process-kinetic models enhance the comprehension of the constructed system, and are conducive to the formulation and validation of a hypothesis. The prediction of the system's behaviour at a variety of conditions was developed to reduce the operation risks. However, certain selection criteria and conditions must be obeyed when the proper evaluation and application of the process models were performed for understanding the process or predicting the performance. In order to identify a suitable model, a correct model type shall be selected, and the parameters of the model shall be estimated with the available data. To a great extent, the validity of the studies relies on the model, which is defined by the proper preference of a mathematical model first, and then the validity of the kinetics evaluation. Generally, an evaluation on the process performance is still characterized by the application of the simple kinetics models and methods for evaluating their reactions.

Kinetic models are proved to be a conventional way to estimate and prospect the performances and operations of different processes. It is very important to choose a suitable model relating to the kinetics evaluation of the anammox process assessment. Quantitative process-kinetics can gain insight into the underlying operational strategy with feasibility investigations in both batch and continuous processes. However, it is a pity that most frequently used models cannot fit the kinetic data well. It is necessary for us to know which model is better, and which is perfect in the simulated conditions. Moreover, the optimized operation conditions of the anammox process are also important for the lab scale and full-scale process design.

A majority of previous papers of different configurations (EGSB, UASB, SBR, MBR, and CSTR) were related to discussions of the treatment performance or engineering application. However, only a limited number of articles are available for solving the specific problems of the kinetics evaluation. So far, studies in investigating the anammox process-kinetics with different configurations are relatively limited, and the assessment of anammox performance in different reactors is rare. Thus, the performance of the anammox system in different reactors is reviewed in this paper with regards to validation of the commonly used process kinetic models.

## 2. Process-kinetics approaches

Different reactors used in the anammox process were summarized, and the performance comparison and kinetic simulation were also evaluated. Currently, we are mainly focusing on the application of four kinds of substrate removal models, including the first-order substrate removal model, the Grau second-order substrate removal model, the modified Stover–Kincannon model and the Monod equation, to investigate the anammox process kinetics.

#### 2.1 First-order substrate removal model

With regard to the application of the first-order substrate removal model to the bioreactor, the change rate of the substrate concentration in the completely mixed system may be expressed as follows: 12

$$-\frac{\mathrm{d}S}{\mathrm{d}t} = \frac{QS_{\mathrm{i}}}{V} - \frac{QS_{\mathrm{e}}}{V} - k_1 S_{\mathrm{e}} \tag{1}$$

Because the change rate (-dS/dt) can be neglected under a pseudo-steady-state situation, the equation is derived as:

$$\frac{S_{\rm i} - S_{\rm e}}{\rm HRT} = k_1 S_{\rm e} \tag{2}$$

where  $S_i$  and  $S_e$  are the total nitrogen concentrations (g L<sup>-1</sup>) in the influent and effluent, HRT is the hydraulic retention time (day),  $k_1$  is the constant of the first-order substrate removal rate constant (1/d), Q is the inflow rate (L/d) and V is the volume of the reactor (L).

#### 2.2 Grau second-order substrate removal model

The general equation of a second-order model is described as shown below.<sup>16</sup> By integration and linearization, the above equation can be expressed as eqn (3):

$$-\frac{\mathrm{d}S}{\mathrm{d}t} = k_2 \left(\frac{S_\mathrm{e}}{S_\mathrm{i}}\right)^2 \tag{3}$$

By integration and linearization, the above equation is expressed as eqn (4):

$$\frac{S_{i}HRT}{S_{i} - S_{e}} = HRT + \frac{S_{i}}{k_{2}X}$$
 (4)

If  $S_i/(k_2X)$  is considered as a constant (a) and  $(S_i - S_e)/S_i$  is replaced by the substrate removal efficiency (*E*), *b* is a constant for the Grau second-order model, the above equation can be represented as a simple one:

$$\frac{\text{HRT}}{E} = a + b \text{HRT}.$$

#### 2.3 Modified Stover-Kincannon model

As for the Stover–Kincannon model,<sup>16</sup> initially, the equation was applied to predict the development of the attached-growth biomass in a rotating biological contactor. Later, the model was further modified, and widely used to describe and predict the performances of the bioreactor.<sup>17,18</sup> The original model is expressed, as shown below:

$$\frac{\mathrm{d}S}{\mathrm{d}t} = \frac{U_{\mathrm{max}}\left(\frac{QS_{\mathrm{i}}}{A}\right)}{K_{\mathrm{B}} + \left(\frac{QS_{\mathrm{i}}}{A}\right)} \tag{5}$$

where dS/dt is the substrate removal rate (kg m<sup>-3</sup> d<sup>-1</sup>),  $U_{\text{max}}$  is the constant of the maximum utilization rate (kg m<sup>-3</sup> d<sup>-1</sup>), A is the surface area of the disc (L), and  $K_{\text{B}}$  is the constant of the saturation value (kg m<sup>-3</sup> d<sup>-1</sup>). If the volume of the reactor (V) takes the place of the surface area (A), the Stover–Kincannon model can be modified as below:<sup>18</sup>

Review

$$\frac{\mathrm{d}S}{\mathrm{d}t} = \frac{U_{\mathrm{max}}\left(\frac{QS_{\mathrm{i}}}{V}\right)}{K_{\mathrm{B}} + \left(\frac{QS_{\mathrm{i}}}{V}\right)} \tag{6}$$

where the Stover-Kincannon model takes dS/dt as a function of loading rate of substrate at a steady  $= \frac{Q}{V} \times (S_{\rm i} - S_{\rm e})$ , so it can be further expressed as shown below in eqn (7):

$$\frac{V}{Q(S_{i} - S_{e})} = \frac{\frac{K_{b}V}{U_{\text{max}}}}{\frac{1}{QS_{i}}} + \frac{1}{U_{\text{max}}}$$
(7)

#### 2.4 Monod model

The Monod model was extensively employed.<sup>19</sup> The modified versions of the Monod equation were developed concerning the model anammox process in terms of the oxygen concentration, ammonia concentration and missing alkalinity:20

$$\frac{\mathrm{d}s}{\mathrm{d}t} = \frac{KS_{\mathrm{e}}}{K_{\mathrm{s}} + S_{\mathrm{e}}} \tag{8}$$

where K is the maximum substrate utilization rate (kg m<sup>-3</sup> d<sup>-1</sup>), and  $K_s$  is the half saturation concentration (g L<sup>-1</sup>).

#### 2.5 Other models used for the anammox-based process

Generally, the anammox bacteria cooperated with other functional bacteria to degrade the wastewater in the applied fields, such as SHARON and anammox process based on the continuity model.21 The ASM2, ASM2d and ASM3 models were also used to simulate the anammox process, which is enriched from municipal activated sludge.22 The more complex microbial communities with AOB, NOB DHB and anammox were simulated with complex models, as reported.23

## Anammox processes conducted in different reactors

In recent years, the interest in anammox has been increased significantly with more and more articles being published as time has passed, as showed in Fig. 1a. Since 2005, an average of 78 more papers has been published every year. In 2014, 300 papers were published. Fig. 1b shows the number of anammox processes conducted in different reactors, as previously reported. The sequencing batch reactor (SBR) was recognized as the most dominantly employed bioreactor, which was the topic in one third of published papers, followed by the upflow anaerobic sludge blanket (UASB), membrane bio-reactor (MBR), expanded granular sludge bed (EGSB), continuous stirred-tank reactor (CSTR), sequencing biofilm batch reactor (SBBR) and upflow anaerobic fixed bed (UAFB), subsequently. While the number of applied UASBs was two-thirds of that of applied SBRs, both SBRs and UASBs were the most popular reactors conducted for the anammox process. Many advantages of the reactor are summarized in Table 1. The high NLR (nitrogen

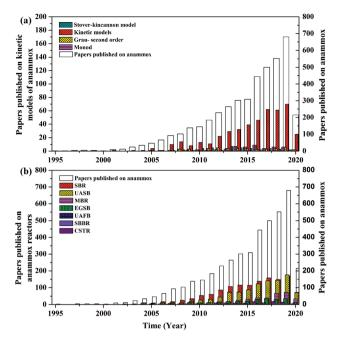


Fig. 1 Published papers in each year: (a) kinetic models used in the anammox process and (b) enrichment reactors. (Web of Scopus, access data: 2020.04.06).

loading rate) and NRR (nitrogen removal ratio), enrichment granular sludge, fast start up and high settleability can be obtained when the UASB or EGSB is applied. However, the MBR (with a long sludge retention time (SRT)) brought a fast startup of the process and a high accumulation rate for anammox enrichment, which was commonly evaluated with special purposes (Table 1). The general comparison of the anammox process conducted in different processes is shown in Table 2. The contents regarding the general process descriptions, applications, advantages and disadvantages, and design criteria are given for each technology based on previous research studies as the referenced applications. The advantages and disadvantages of each reactor constructed for anammox are listed in Table 2. Biofilm, granule and flocculent were the three main kinds of anammox conducted in different reactors, among which the biofilm and granule were the most popular ones. A previous investigation showed that UASB and SBR were the most popular bioreactors that can make granules or keep high anammox biomass. The long retention time of the active sludge is the key factor to influence the successful development of a high-rate anaerobic wastewater treatment. The long retention time of sludge can be realized due to the specific reactor configuration design and fixed biomass in the form of static biofilms, particle-supported biofilms or granule sludge. It was observed that the UASB with upflow can easily change the sludge into granules. The high loading rate of UASB with high removal efficiency was often reported.7 In contrast, the engineering applications of anammox included more than 100 fullscale partial nitridation/anammox installations worldwide by

**Table 1** Anammox processes conducted in different configurations (most popular reactors) $^a$ 

	MBBR/SBR	production in formal production in the productio	High stability; fast enrichment; biofilm culturing	Costly to operate; biofilm fall off
	UAFB	The state of the s	High stability of process; fast start up/ enrichment; high sludge concentration; high NRR with free cell or/ granular sludge	Costly to operate; membrane cleaning; lighter, fluffer sludge flocs
	Nov-BFR		High stability; fast enrichment; biofilm culturing; high degree of automation	Costly to operate
	(G/F) MBR	temperation to the property of	High stability of process; fast start up/enrichment; high sludge concentration; high NRR with free cell or/granular sludge; high effluent quality; high degree of automation	Costly to operate; membrane cleaning and replacement; process sensitive to sustained peak hour flow; sophisticated operation
	SGBR/SASBR		High stability of process enrichment granular sludge; fast start up; high substrate con.; adjust process timing via PLC, convent operation	Costly to operate; sludge washout; negative effect on downstream processes; high peak flow may disrupt performance
	CSTR	Designation of the property of	Intensive mixing; ideal model for simulation	Low SRT; consume energy
	EGSB	Ckcuthion 25	High NLR and NRR; enrichment granular sludge; fast start up; high settleability	Costly to operate; sludge washout; sludge floatation consume energy
-	UASB	Particular of the state of the	High NLR and NRR; enrichment granular sludge; high settleability	Dead zone areas and substrate inhibition; influent hierarchy; sludge washout; sludge floatation with layer distribution
			Advantage	Disadvantage

<sup>a</sup> SGBR: static granular bed reactor; SASBR: static anaerobic sludge bed reactor; Nov-BFR: Noven biofilm reactor; MBBR: moving bed biofilm reactor.

Open Access Article. Published on 26 October 2020. Downloaded on 8/6/2025 12:02:07 PM.

Physical 3.0 Unported Licence.

**Table 2** Performance of anammox process conducted in different reactors $^a$ 

Reactor type	Inoculum sludge	Operation day (d)	$T\left(^{\circ}\mathrm{C}\right)$	Hd	Ammonium removal (%)	NLR (kg N m $^{-3}$ d $^{-1}$ )	$\mathrm{NH_4}^+$ -N influent (mg $\mathrm{L}^{-1}$ )	$NO_2^-$ -N influent (mg $L^{-1}$ )	Sludge concentration (VS L <sup>-1</sup> ) or anammox purity (%)	Reference
UASB	Anaerobic	400	$35\pm1$	7.0	86.5–92.3	6.4	1027	1409	I	46
UASB	granules Aerobic granules	300	30	7.0	06	0.5	200	220	ı	26
UASB	Nitrifying +	>1400	Normal	6.3-7.3	06>	9.5	400-550	575-175	20-60	47
HAGB	anammox	000	20.00	0 11	7	0.16	7 7 7	700		40
UASB	Nitriiying Anammov	220 235	30–33 35	7.5-8.0	97 99 29 (TNI)	0.16 1.03	115	130 575	91 2-92 4	48
OASB	granules	723	CC C	0.0-0.7	99.29 (114)	7.03	430	6/6	7.72–37.4	Į.
UASB	AN-GS A-AS	320	-35	7.3-7.9	95	1.25	I	I	1	50
UASB	Anaerobic	214/450	$35\pm1$	6.8-7	70–99.9	74.3–76.7	-200	240	$42-57 \mathrm{~g~VS~L}^{-1}$	7
	granular sludge anammox sludge									
1 L UASB	Synthetic	70	$35\pm1$	6.8-7.0	$93.2 \pm 7.1$		30-70	30-70	1	51
	medium									
SBR	AS biomass	200-600	25	8.0	1	I	I	1	1	52
SBR	Anammox	320	33	7.0-8.0	99–100	0.43	180	250	I	53
SBR	Activated sludge	365	$36\pm0.3$	7.5-8.2	6.66	1.6	1268	166.14	85.0	9
SBR	Anammox	400	$35\pm1$	0.7-7.0	(NT) 09	1.0	700	0	I	54
SBR	Anammox	400	$35\pm1$	7.5	78 (TN)	0.36	200-250	0	<35	25
SBR	Anammox	218	$30\pm1$	7.5-8.0	86	0.3	150	150	1	55
	granules	4	,			;	6			;
2 L SBR	Nitritation–	180	$33\pm1$		85–94	0.18 g N per g	200	I	1.8 g VSS per L	56
	anammox synthetic					vss per d			18–19% Ca. Jettenia (16.8%)	
	wastewater								and	
									Nitrosomonas (20.1%)	
18 L SBR	Raw	94	37	7.8–8.0		$10-33~{\rm g~m^{-3}~d^{-1}}$	183-200			57
Pa + AN	optoelectronic industrial									
2 I SBD	wastewater $0.6  \mathrm{kg  m^{-3}  d^{-1}}$	50 d start un	30	- - -	01 + 10 07	1 red N 2 9 0 5 0		N- ON	274 + 450% 2.3 %	O L
	piggery waste production/no dilution	do las accompany		- - -	1001	per d		roz r removed/ NH <sub>4</sub> –N removed molar ratio	TSS per L and 79% VSS/TSS	
								was 1.28 ± 14%		
3 L SBR CANON	Trace $N_2H_4$ (4 mg $L^{-1}$ ) was added into the influent	08	$31 \pm 1$	I	$70 \pm 7 \text{ (TN)}$	$0.33 \pm 0.06 \text{ kg N}$ per L per d	150 mg N per L	1	Ca. Scalindua, $3.14 \times 10^{9}$ to $5.86 \times 10^{10}$ copies per g (dry sludge)	59

Table 2 (Contd.)

Reactor type	Inoculum sludge	Operation day (d)	$T(^{\circ}\mathrm{C})$	Hd	Ammonium removal (%)	NLR (kg N m <sup>-3</sup> d <sup>-1</sup> )	$\mathrm{NH_4}^+\mathrm{-N}$ influent (mg $\mathrm{L}^{-1}$ )	$NO_2^{}N$ influent (mg $L^{-1}$ )	Sludge concentration (VS L <sup>-1</sup> ) or anammox purity (%)	Reference
MBBR	Synthetic wastewater 2 L of virgin carrier media	86–121	33.4-35	$7.5\pm0.1$	$0.57 - 0.64 \pm 0.17$	0.03-0.22	348.36–507	0.48-0.77	Ca. Brocadia fulgida shift to Ca. Kuenenia stuttgartiensis AOB1.83-1.4	09
10 L MBR	Synthetic wastewater		30	6.8–7.5	85% (TN)	1 g N per L per d	12.9 mM	3.4 mM (1.21)	Growth rate of $0.21 \text{ d}^{-1}$	2
15 L/8 L MBR	Synthetic wastewater	250	37	7.1–7.5			1680	1680	0.23 day as free cells	61
1.6 L MBR	Synthetic medium	63	$30\pm1$	$7.0\pm0.2$	82.14	293/1680	840	840	Ca. Brocadia 60%	62
1.8 L GSBF	Effluent of the Astage of the WWTP	20 °C/1–52 15 °C/60–127 10 °C/134–285	20 and 10	7-7.5	I	$50 \pm 7 \text{ mg N}$ per g VSS per d	0.4 g N per L per d	$50 \pm 7 \text{ mg N}$ per g VSS per	Ca. Brocadia 0.35 g TSS/12 g TSS	63
6 L SBBR	Synthetic ammonium-rich	30	$35\pm1$	74		ı	470	1	1	64
SBBRs	Synthetic	06	$35\pm1$	7.0-7.8	88	$1.62 { m kg \ N \ m}^{-3}$ ${ m d}^{-1}$		ı	Ca. Anammoxoglobus (DQ317601.1)	65
2.6 L FBR	Synthetic wastewater	65	$35\pm0.2$	$8\pm0.2$		0.05-0.06  kg N $m^{-3} d^{-1} 0.25$ $kg N m^{-3} d^{-1}$	$50~{ m mg~L}^{-1}$	$50~{ m mg~L}^{-1}$	Ca Kuenenia stuttgartiensis	99
EMBRs	1	50	$33\pm1$	$8.0\pm0.3$		0.8	1	1	I	29
5 L AnR	Synthetic medium	102	32	$7.8\pm0.3$	06	$0.30~{ m g~N~L^{-1}~d^{-1}}$	$1230 \pm 61$ mg ${ m L}^{-1}$	I	I	89

<sup>a</sup> NLR: nitrogen loading rate; anammox purity: the percentage of anammox in the biomass; MBBR: moving bed biofilm reactor; EMBRs: external MBR; FBR: fixed bed reactor; PAN-An R: partial nitrification and anammox reactor; GSBF: granular fluidized bed reactor; SGSR: stirred gas solid reactor.

2014. Most of them were conducted in the one-stage configuration, and the most commonly applied reactors were SBRs, followed by granular systems and MBBRs.<sup>24</sup>

# 4. Characteristic and stability analysis of the anammox process in different reactor setups

Different reactors used for the anammox process are summarized in Table 2. The performance such as the startup time, nitrogen-loading rate, removal efficiency, substrate concentration, and the purification of sludge is described and compared in detail. The most commonly used SBR reactor has an NLR that varied from 0.3 kg m<sup>-3</sup> d<sup>-1</sup> to 1.6 kg m<sup>-3</sup> d<sup>-1</sup> with the highest removal efficiency over 99%.6 The comparison of the most commonly used UASB and SBR processes with the maximum NRR and startup time is shown in Fig. 2. Generally, the UASB process can obtain a high NRR over 2 kg m<sup>-3</sup> d<sup>-1</sup>. However, that of the SBR reactor was lower than 2 kg m<sup>-3</sup> d<sup>-1</sup> with a shorter time for startup. By comparing the anammox sludge with an organic C content lower than 35%25 and a content higher than 99%,6 it was found that the anammox sludge with higher purity can obtain a higher nitrogen removal efficiency. Similarly, the UASB reactors with different purities and operation conditions had relatively large differences in the NRRs, which might vary from 0.5 kg  $m^{-3}$   $d^{-1}$  (ref. 26) to 76 kg  $m^{-3}$   $d^{-1}$ . To data, the highest NRR obtained was 76 kg m<sup>-3</sup> d<sup>-1</sup> when the UASB reactor was fed with substrate of low concentration under short HRT.7 Other reactors for the anammox process were reported to have different NRRs varying from 0.3 kg m<sup>-3</sup> d<sup>-1</sup> to 1.62 kg m<sup>-3</sup>  $d^{-1}$  (Table 2).

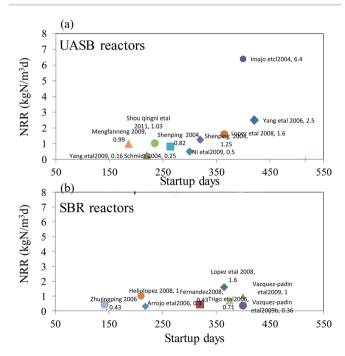


Fig. 2 The start up time and maximum NRR comparison of the anammox process of the most used reactors (a) UASB and (b) SBR.

Over the past twenty years, many studies carried out have focused on the optimization of the anammox process parameters. The relative issues involving the substrate inhibition, temperature effect, organic matter and salinity have been extensively investigated.27 The drawback of the anammox process with quite low bacteria growth rate can be overcome by MBR, which is more effective than most other reactors for enrichment.5 A reactor configuration with a high capacity of biomass retention is essential for the anammox process. Recently, a novel process conducted in an MBR with pure freecell suspension of highly active anammox was successful, with a higher growth rate than the specific maximum growth rate ever reported for the biomass, 0.21-0.23 d<sup>-1</sup>.5 This strategy has a number of potential capacities in the cultivation of seeding anammox in terms of practical engineering projects.<sup>2</sup> MBR or MBBR and Nov-BFR with carriers can accumulate a certain amount of anammox to keep the process stable. Additionally, inherent with each technology are the advantages and disadvantages of the process, and/or operation and maintenance. Discharging standards are often the primary consideration in selecting a treatment technology.

Anammox processes conducted in different reactors can accumulate different kinds of anammox bacteria following the substrata and operation conditions. Because of its potentials in nitrogen removal during the biological process, the high treatment performance and stability of the anammox process have been constantly studied for engineering application. Most of the lab-scale enrichment anammox bacteria were 'Ca. Brocadia' and 'Ca. Kuenenia', which are almost mono-species in the anammox process, illustrating a competition relationship of the anammox species owing to their different substrate affinities. It should be worth noting that under specific physiological conditions, Ca. Kuenenia outgrows 'Ca Brocadia', resulting in overgrowth when the substrate concentration is low.28,29 Meanwhile, the ecological roles of the functional microbe and their potentials should be extensively explored in order to attain new perspectives for further design, operation, and maintenance of the process.

Generally, a large number of gas bubbles will be generated in gas tunnels and gas pockets in some high-loading bioreactors inoculated with anammox bacteria of high activity. It is speculated that the gas bubbles entrapped in the gas pockets might be a pivotal factor to cause sludge floatation, especially in the upflow reactor, such as a UASB or an EGSB. After the hollows are filled with gas bubbles, the anammox granules will unavoidably float and be washed out of the reactor, leading to a failure of the anammox process. The granule floatation can be undoubtedly responsible for instability, or even failure of the anammox reactor. <sup>30,31</sup> The existence of this washout obstacle compels the implementation of a large number of studies in pursuit of a feasible way to overcome this obstacle.

## 5. Process-kinetic analysis of different anammox processes

Bibliometric analysis showed that the investigation on the reactor-kinetic models in the published paper was only one-

Open Access Article. Published on 26 October 2020. Downloaded on 8/6/2025 12:02:07 PM.

This article is licensed under a Creative Commons Attribution-NonCommercial 3.0 Unported Licence.

 Table 3
 Comparison of the kinetics used for the anammox reactor<sup>a</sup>

						First-order	ie.		Grau second-order	ıd-order	Mo Kir	Modified Stover– Kincannon	ĺ	Monod					
Reactor	V(L)	$T \\ (^{\circ}C)$	Substrate	Inoculum	$\begin{array}{c} NLR \\ (g\ L^{-1}\ d^{-1}) \end{array}$	HRT (d)	$k_1$ $(1/d)$	a (1)	a (1/d) b	$k_2 $ (1/d) $R^2$	$^2$ $R_{ m m}$	$K_{ m B}$	$R^2$	$K_{ m s} \ ({ m g~L}^{-1})$	$M_{ m max} \ (1/{ m d})$	$K_{\rm d}$ $(1/d)$	Y (mg VSS per mg N)	$R^2$	Ref.
ILAB	24/20	) 30 ± 1	$24/20 30 \pm \text{Synthetic}$ 1 wastewater	PN-anammox granular	$420 \pm 30$ NH <sub>3</sub> -	1.0-	6.99	0.6102 1.09	.09 0.02		2.064 0.9954 22.29 27.25 0.981	29 27.2		0.002446 0.007408 0.0059 0.3511	0.007408	0.0059	0.3511	0.71-	34
Upflow filter		35		Cultured activated	N mg L :: 0.93-7.34	9.08-0.6	0.44	0.172 1	1.4 0.96	I	0.985 12.4	4 12	0.979	I	I	I	I	I	69
ANMR		35		sludge Flocculent anammox	0.107-0.746 0.6-3.0	0.6-3.0	5.31	0.707 0	0.11 1.11	I	0.995 7.89	9 8.98	0.999	0.192	0.169		I	0.599	35
ANMR		35		sludge Flocculent anammox	115–297/ 153–313	0.6-2.9	5.305	0.706 0	0.11 1.11	0.	0.9954 8.98	8 7.89	0.9986 0.192	0.192		0.1693		0.599	49
MAR	0.8/	25	Salty synthetic		0.08-1.94	0.25-1.0	7.44	0.756 0	0.06 1.14	1	0.991 6.41	1 7.37	0.993	0.107	0.952	I	0.952	0.993	11
AUF		35		suuge Cultured activated sludge	270-305	0.08-0.6		П	1.4 0.96		0.9855 12	12.4	0.9792						12
UABF		35		Anammox granules	360-700	1–0.25 h		3	0.04 1.06		0.999 35.7	7 38.1	0.999						36
UABF		35		Anammox	4/3-924	1-0.25 h		0	0.05 1.04		0.998 20.7	7 21.6	866.0						37
UASB	$\leftarrow$	25	Synthetic wastewater	Preservation treatments-4 + distilled	50-300/	3-9.62 h					55.5	5 56.6	66.0						38
UASB	$\vdash$	25	Synthetic wastewater	Preservation treatments-40 + dimethyl	50-300/	3-9.65 h		J	0.999 1.165		0.9916 66.7	7 67.9	0.992						38
UASB	20	37	Synthetic wastewater	Anammox	167–278/ 191–411	0.2-3.2	11.64	0.8043 0	11.64 0.8043 0.09 1.03	0.	0.9985 27.8	8 27.5	666.0						49
SUASB	8.6	$\begin{array}{c} 35 \pm \\ 1 \end{array}$		Nitrifying sludge and mature anammox granule	5.63	2.5-24 h					14.8	8 14.5	686.0						20

Open Access Article. Published on 26 October 2020. Downloaded on 8/6/2025 12:02:07 PM.

Price of the Access Article is licensed under a Creative Commons Attribution-NonCommercial 3.0 Unported Licence.

Table 3 (Contd.)

						First-order	er	Grau second-order	ıd-order	Modified Stover– Kincannon	Monod				
Reactor	V(L)	$_{(^{\circ}\mathrm{C})}^{T}$	Substrate	Inoculum	$\begin{array}{c} \rm NLR \\ (g~L^{-1}~d^{-1}) \end{array}$	HRT (d)	$k_1 $ (1/d) $R^2$	a (1/d) b	$k_2$ (1/d) $R^2$	$R_{ m m}$ $K_{ m B}$ $R^2$	$K_{ m s}$ $M_{ m max}$ $(g~{ m L}^{-1})$ $(1/{ m d})$	$K_{ m d}$		$Y$ (mg VSS per mg $R^2$	Ref.
UASB	1	$\begin{array}{c} 35 \pm \\ 1 \end{array}$	Synthetic wastewater	$0.16 \times 10^{0.24}$ kg Sm <sup>3</sup>	14.6					95.29 84.03 0.9758	~				71
UASB	1	$\begin{array}{c} 35 \pm \\ 1 \end{array}$		d Iwould Copper(11) recovery		0.4-2.4 h				151.5 157.9 0.73					72
UASB	1	35 ± 1 35 ±		OTC recovery Re-startup		0.4-2.4 h				212.8 228.4 0.746 49.5 56.8 0.985					72
UASB	1.5	35 ± ± ± ± ± ± ± ± ± ± ± ± ± ± ± ± ± ± ±		Re-startup						454.5 528 0.995					41
UASB	1.5	35 H	synthetic wastewater Synthetic	Re-startup						364.0 447.7 0.99 476.2 553 0.996					41 41
UASB	1.5	35 ± 1		Re-startup						1.9 153.7					41
UASB	н н	35 ± 1 35 ±	Synthetic wastewater Synthetic	Single feed Multi feed	70–266	1.52- 2.06 h 1.52-				15 17.5 0.934 27.5 37.5 0.932					42
UASB	50	37	Synthetic	Activated sludge Anammox	0.15-2.8 $0.28-1$	0.2–3.2	11.6 0.804	1.03	0.999	12.1 11.4 0.999 27.8 27.5 0.999	0.092 0.225	25 —	I	0.773	16 49
recycled PN reactor	ro C	$\begin{array}{c} 28 \ \pm \\ 2 \end{array}$		granular Lab-scale fill-draw						13.9 30 0.96					73
UAF	2.5	36	Reject water wtp	Mesophilic digester of a municipal						31.2 42.1 0.97					73
UAF	2	30	Synthetic wastewater	Wastewater treatment plant	0.93- 7.34 g L <sup>-1</sup>	2-14.4	0.4395 0.175	0.4395 0.175 1.397 0.964	4 0.986	12.4 12 0.979					12
ILAR	3.8	$30 \pm 1$	30 ± Synthetic 1 wastewater	Municipal wastewater treatment plant	$({ m NH_4})_2{ m SO_4}$ 0.39–6.96 g ${ m L^{-1}}$	12-21 h				5.77 5.39 0.9572					74

<sup>a</sup> LAB: internal-loop airlift bio-particle reactor; ANMR: non-woven membrane reactor; MAR: marine anammox reactor; VAF: upflow anaerobic filter;  $R^2$ : correlation coefficient;  $k_1$  and  $k_2$  is the substrate removal rate constant (1/d) of each equation.

**RSC Advances** 

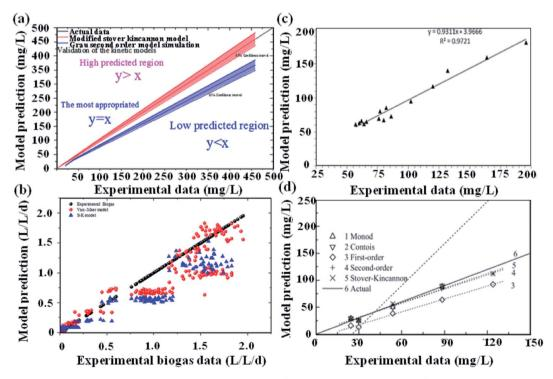
Review

tenth of the total. Meanwhile, the Stover-Kincannon model was the most commonly used one, which was followed by the Monod model and the Grau-second model (Fig. 1b). It was confirmed by many studies that the anammox bacteria were very sensitive to operational conditions, such as dissolved oxygen, temperature, pH and composition of organic matters. Unfavorable conditions will largely reduce the activity of the anammox bacteria, and eventually cause a failure in bioreactor performance. Therefore, it is of practical significance to effectively augment the activity of the anammox bacteria in order to achieve a high-rate process under the mainstream conditions, which might cause a large decrease in the specific activity of anammox. Most of the literature reached a consensus in that the process control for anammox is a prerequisite to practically ensure the successful performance under unstable influent conditions.32

The common bioreactors have certain shortcomings since different reactors have different optimal operating conditions. For instance, the UASB reactor often encounters unsatisfactory substrate removal efficiency, severe sludge washout, and large dead zone areas. An EGSB is costly in term of the huge consumption of energy and operation cost. In addition, a biofilm reactor has a long sludge age and sporadic sludge flotation. The main objectives of process modeling are to control and evaluate the performance of the process, as well as to optimize the system design and scale up the pilot plant investigations.<sup>33</sup> For example, the concentrations and activities of anammox measured in different reactors could be used in conjunction with models to control the process parameters, involving the influent loading rate and hydraulic residence time in order to

maximize nitrogen removal. To date, process control is widely considered in the literature as an essential factor to guarantee good performance in various bioreactors.

Modeling and parameter identification are subjects with wide ranges, offering a realm of approaches and methods. In many practical industrial projects, most knowledge is available in the form of heuristic rules achieved from rich experience in a variety of processes. Until now, the successful application of anammox in practical projects is still facing huge challenges. The kinetics involves operational and environmental factors, affecting the utilization rates of the substrates. By means of the kinetics evaluation, the optimization on the plant design and prediction of the performance of treatment plants can be conducted,14,33 and the process models relating to the anammox process can be further discussed (Table 3).11,14,34-38 Furthermore, the anammox enrichment culture can be significantly promoted because the kinetics can provide a convincing basic recipe for dealing with the operational and environmental factors affecting the performance of substrate removal.11 It is well known that many mathematical models, such as first-order substrate removal models, Grau second-order substrate removal models, Stovere-Kincannon models, and Monod models are widely adopted in the field of wastewater treatment (Table 3). For example, the first-order and second-order substrate removal models are effective for estimating the kinetic constants in anammox processes. 14,39,40 In addition, the Monod model was initially applied to represent the growth of microorganisms, and widely employed to express the degradation kinetics. Moreover, the Stovere-Kincannon model is one of the most expensively developed mathematical models for



Reactor-kinetic validation assessment. (a),  $N_2$  gas production (b), 3 substrate consumption (c), 45 and the model comparison (d). 15,45

This article is licensed under a Creative Commons Attribution-NonCommercial 3.0 Unported Licence. Open Access Article. Published on 26 October 2020. Downloaded on 8/6/2025 12:02:07 PM.

Table 4 Comparison of	' kinetic models applie	Comparison of kinetic models applied to anammox reactors						
Models	Reactor	Inoculum	NLR (g $L^{-1} d^{-1}$ )	HRT (d)	Constants of models		$R^2$	Reference
First-order model	Upflow filter	Cultured activated sludge	0.93-7.34	9.0-80.0	0.44		0.172	69
	ANMR	Flocculent anammox sludge	0.107-0.746	0.6-3.0	5.31		0.707	35
	UASB	Activated sludge	0.15-2.8	0.2 - 3.2	11.6		0.804	16
	MAR	Cultured anammox sludge	0.08 - 1.94	0.25 - 1.0	7.44		0.756	11
	UASB	Anammox granules	167–278	0.2-3.2	11.64		0.8043	49
			191-411					
	UASB	Activated sludge	0.93-7.34	1.5-12	0.458		0.43	13
	UASB	Anaerobic digestion sludge	0.93-7.34	1.5-12	0.561		0.04	13
	UASB	)	0.93-7.34	1.5-12	0.798		0.18	13
					a	q		
Grau second-order	Upflow filter	Cultured activated sludge	0.93-7.34	9.0-80.0	1.4	0.964	0.985	69
model	ANMR	Flocculent anammox sludge	0.107-0.746	0.6-3.0	0.105	1.11	0.995	35
	UASB	Activated sludge	0.15-2.8	0.2 - 3.2	0.0936	1.03	0.999	16
	MAR	Cultured anammox sludge	0.08-1.94	0.25 - 1.0	0.0554	1.136	0.991	11
	AUF	Synthetic medium		10.1 - 1.99		1.397	0.964	12
	ANMR	Flocculent anammox sludge	115–297	0.6 - 2.9	0.1054	1.1101	0.9954	14
			153-313					
	UASB	Anammox granules	167–278	0.2 - 3.2	0.09361	1.0287	0.9985	15
			191–411					
		Activated sludge	0.93-7.34	1.5-12	0.087	1.13	0.93	13
	UASB	Anaerobic digestion sludge	0.93-7.34	1.5-12	0.051	1.14	86.0	13
			0.93-7.34	1.5-12	0.091	1.20	0.97	13
					$R_{ m m}$	$K_{ m B}$		
Modified stover-	Upflow filter	Cultured activated sludge	0.93-7.34	9.08-0.0	12.4	12	0.979	69
Kincannon model	ANMR	Flocculent anammox sludge	0.107 - 0.746	0.6 - 3.0	7.89	8.98	0.999	35
	UASB	Activated sludge	0.15-2.8	0.2 - 3.2	11.4	12.1	0.999	16
	MAR	Cultured anammox sludge	0.08 - 1.94	0.25 - 1.0	6.41	7.37	0.993	11
	AUF	Anammox sludge		10.1 - 1.99	12	12.4	0.979	12
	ANMR	Flocculent anammox sludge	115–297	0.6 - 2.9	8.98	7.89	0.9986	14
	UASB	Anammox granules	167–278	0.2 - 3.2	12.1	11.4	0.999	15
			191–411					
		Activated sludge	0.93-7.34	1.5-12	0.892	1.019	0.94	13
	UASB	Anaerobic digestion sludge	0.93-7.34	1.5-12	1	1.110	0.98	13
			0.93-7.34	1.5-12	3.33	4.037	86.0	13
					$R_{ m m}$	$K_{ m s}$		
Monod model	ANMR	Flocculent anammox sludge	0.107-0.746	0.6-3.0	0.169	0.192	0.599	35
	EGSB	Anammox granules	0.76-22.87	0.06 - 0.33	0.632	0.208	0.986	75
	UASB	Activated sludge	0.15-2.8	0.2 - 3.2	0.225	0.092	0.773	16
	MAR	<b>Cultured anammox sludge</b>	0.08 - 1.94	0.25 - 1.0	0.952	0.107	0.993	11
	UASB	Anammox granules	167–278 191–411	0.2-3.2	0.2246	0.0924	0.7725	15
	UASB	Activated sludge	0.93-7.34	1.5-12	I	1	I	13
		Anaerobic digestion sludge						

**RSC Advances** Review

Table 5 Most popular kinetic models used for the activity simulation<sup>6</sup>

Simulation equations	Referen
$q = rac{Sq_{ ext{max}}}{K_{ ext{s}} + S + rac{S^2}{K_{ ext{I}}}}$	76
$q = q_{ ext{max}}igg( \expigg( -rac{S}{K_{ ext{I}}} igg) - \expigg( -rac{S}{K_{ ext{S}}} igg) igg)$	77
$q = q_{ ext{max}} igg( 1 - \expigg( -rac{S}{K_{ ext{S}}} igg) igg)$	78
$r = \frac{Sr_{\text{max}}}{K_{\text{s}} + S + \frac{S^2}{K_{\text{IH}}}}$	79
$r = \frac{Sr_{\text{max}}(1 - S/S_{\text{m}})^n}{K_{\text{s}} + S}$	80
$r = \frac{Sr_{\text{max}}(1 - S/S_{\text{m}})^n}{S + K_{\text{s}}(S/S_{\text{m}})^m}$	81
$r = \frac{Sr_{\text{max}}}{K_{\text{s}} + S} \exp\left(-\frac{S}{k_{\text{in}}}\right)$	82

<sup>a</sup> Where q is the specific substrate conversion rate constant  $(d^{-1})$ ;  $q_{\text{max}}$  is the maximum specific substrate conversion rate constant ( $d^{-1}$ );  $K_S$  is the half saturation constant ( $mg N L^{-1}$ );  $K_I$  is the inhibition constant ( $mg N L^{-1}$ ) is the inhibition constant ( $mg N L^{-1}$ ). per L);  $K_{IH}$  is the inhibition constant of Haldane (mg N per L);  $k_{ip}$  is the inhibition constant of Aiba;  $r_{\text{max}}$  is the maximum specific activity (mg L<sup>-1</sup>);  $S_{\text{m}}$  is the maximum removal efficiency (mg L<sup>-1</sup> d<sup>-1</sup>).

determining the kinetic constants in immobilized bioreactors. Also, it was reported that the Stovere-Kincannon model has been investigated in continuously operated mesophilic and thermophilic upflow anaerobic filters for the treatment of soybean wastewater, paper pulp liquors, and simulated starch wastewater, and the determination of kinetic constants in a packed bed reactor for decolonization.11

A detailed comparison of different substrate removal kinetic models for anammox reactors is listed in Table 4. Compared with the various processes conducted in the UASB, MAR, ANMR and up-filters, the result of the first-order simulation showed that the UASB had the highest  $K_1$  of 11.64 (d<sup>-1</sup>) with  $R^2$  being 0.80, and the up-filter had the lowest  $K_1$  of 0.43 (d<sup>-1</sup>) with  $R^2$ being  $0.439.^{12,15}$  All of the first-order simulations proved that  $R^2$ was low, indicating the poor fitting of the data. While these data simulated by second-order simulation proved a higher  $R^2$ , which was 0.99 or 0.98, respectively. Meanwhile, the modified Stover-Kincannon also gave a high R<sup>2</sup> of 0.98 in a UAF system. 12 In the UASB system, among the most commonly used modified Stover-Kincannon model,  $R_{\text{max}}$  varied from 15 to 476, as reported due to the different operational conditions.41,42 The difference in the  $U_{\text{max}}$  values was probably due to the different adopted reactor configurations, different treated wastewater characteristics and developed microorganisms in various studies. The Stover-Kincannon model was suitable for the kinetic analysis of a complicated anaerobic process. This is partially due to the simplification of this model without diffusion of the modeling substrate, hydraulic dynamics and other

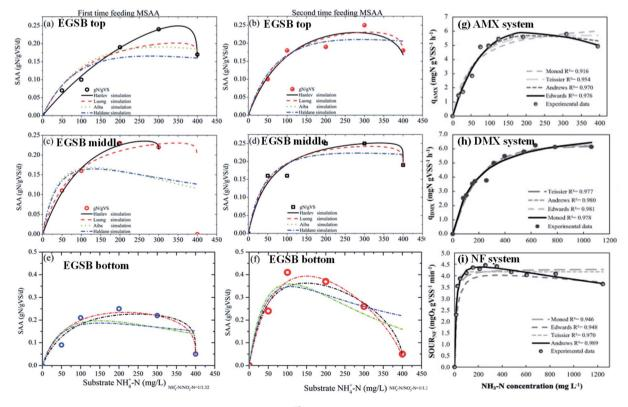


Fig. 4 SAA kinetic simulation of the EGSB-anammox biomass  $(a-f)^{13}$  and the different systems of anammox (g), DMX-deammonification system (h), and NF-nitrifying system (i).43

Review

parameters, which might be key factors for the reactor performance, but were difficult to measure. The methods of validity assessment between the experiment and prospect can be conducted by the linear regression equation, y = x (Fig. 3). The modified Stover-Kincannon model and the Grau second-order model are both practical because in the case that  $U_{\text{max}}$  is equal to  $k_{\rm B}$ , the Grau second-order model can be transformed to the modified Stover-Kincannon model. Thus, the total nitrogen concentration in the effluent predicted by the Grau secondorder and modified Stover-Kincannon models may display high correlation with actual measured data. Conversely, the Monod model and the first-order model were proven to be not feasible in many cases. The Grau second-order model and the modified Stover-Kincannon model were both acceptable to predict the total nitrogen concentration in the effluent since their plot lines nearly coincided with the actual line (Fig. 3). The process kinetic models also illustrated that the substrate concentration and granule size should be carefully controlled as the main process parameters. Different types of kinetic models should be used to obtain the appropriate model. For the activity test simulations, most popular kinetic models used for the activity simulation are shown in Table 5. The specific anammox activity (SAA) kinetic simulation of the EGSB-anammox biomass (a-f)13 and the differences between the anammox (g), DMXdeammonification system (h), and the NF-nitrifying system (i)43 were compared and verified (Fig. 4). Other simple kinetic ASM1 models for granular biomass floatation were also investigated.44 Among the kinetic models, the basic Monod equation for the DMX process, the extended Edwards and Luong equation for the AMX process, and the Andrews equation for the NF process were used and validated to be the most appropriate

equations for the process. A simplified kinetic model lacks the capacity of expressing the detailed mechanism, but it can be used to properly describe the main characteristics of a reaction. A good model not only provides a better understanding of the complex biological and chemical fundamentals, but is also fundamental for the process design, start-up, dynamics predictions, and process control and optimization. Obviously, the simplified models with limited variables, which are confirmed suitable for practical engineering applications, were proved to be powerful tools for anammox at low growth rates. Although different kinetic models were investigated to describe the anammox process carried out in different reactors, the modified Stover-Kincannon and Grau second-order models seemed to be the most suitable for describing nitrogen removal.4,12,37 However, these models still had problems since the limitations of these kinetic models cannot describe cellular metabolism and regulation. Moreover, these models did not give any insight to the variables that could influence cell growth. In addition, these models shall be further modified when the special phase of the process was simulated to get the actual kinetics. More analysis methods and technologies for a more in-depth study shall be extensively carried out with the purpose of improving the understanding of the reaction mechanisms and microbial community dynamics.

#### Conclusions

In the review, the process-kinetics of different anammox configurations with process performance was investigated. Among the configurations, SBR, UASB and MBR were the most commonly used and favored for bacterial accumulation. The simulation models of the kinetics were proved as valuable information for process construction and rector operation. The kinetic model validation proved that the modified Stover-Kincannon model and Graus second-order model could be appropriate for different reactor anammox processes. Rather than the correlation coefficient, the validation revealed that the modified Stover-Kincannon model was more appropriate for nitrogen removal kinetics in most configurations. Based on the simulation of correlated indexes, the activity kinetic models illustrated that the modified Han-levenspiel, Luong and Andrews models were the most appropriate kinetic models for the activity simulation in the anammox process. The appreciate configurations could improve the denitrification efficiency, and contribute to the biomass enrichment in the projects of engineering application.

#### Conflicts of interest

There are no conflicts of interest to declare.

## Acknowledgements

This work was supported by the National Natural Science Foundation of China (Grant No. 51608304) and the Scientific and Technological Projects of Henan Province (Grant No. 172102210420).

#### References

- 1 D. Zhang, S. Xu, P. Antwi, L. Xiao, W. Luo, Z. Liu, J. Li, H. Su, C. Lai and F. Ayivi, Accelerated start-up, long-term performance and microbial community shifts within a novel upflow porous-plated anaerobic reactor treating nitrogen-rich wastewater *via* ANAMMOX process, *RSC Adv.*, 2019, 9, 26263–26275.
- 2 S. He, Q. Niu, H. Ma, Y. Zhang and Y.-Y. Li, The Treatment Performance and the Bacteria Preservation of Anammox: A Review, *Water, Air, Soil Pollut.*, 2015, **226**, 1–16.
- 3 M. Strous, J. G. Kuenen and M. S. M. Jetten, Key physiology of anaerobic ammonium oxidation, *Appl. Environ. Microbiol.*, 1999, **65**, 3248–3250.
- 4 S. Q. Ni, P. H. Lee, A. Fessehaie, B. Y. Gao and S. W. Sung, Enrichment and biofilm formation of Anammox bacteria in a non-woven membrane reactor, *Bioresour. Technol.*, 2010, **101**, 1792–1799.
- 5 T. Lotti, R. Kleerebezem, C. Lubello and M. Van Loosdrecht, Physiological and kinetic characterization of a suspended cell anammox culture, *Water Res.*, 2014, **60**, 1–14.
- 6 H. Lopez, S. Puig, R. Ganigue, M. Ruscalleda, M. D. Balaguer and J. Colprim, Start-up and enrichment of a granular

anammox SBR to treat high nitrogen load wastewaters, *J. Chem. Technol. Biotechnol.*, 2008, **83**, 233–241.

**RSC Advances** 

- 7 C. Tang, P. Zheng, C. Wang, Q. Mahmood, J. Zhang, X. Chen, L. Zhang and J. Chen, Performance of high-loaded ANAMMOX UASB reactors containing granular sludge, *Water Res.*, 2011, 45, 135–144.
- 8 Q. Niu, S. He, Y. Zhang, Y. Zhang, M. Yang and Y.-Y. Li, Bio-kinetics evaluation and batch modeling of the anammox mixed culture in UASB and EGSB reactors: batch performance comparison and kinetic model assessment, *RSC Adv.*, 2016, 6, 3487–3500.
- 9 Y. Wang, Q. Niu, X. Zhang, L. Liu, Y. Wang, Y. Chen, M. Negi, D. Figeys, Y.-Y. Li and T. Zhang, Exploring the effects of operational mode and microbial interactions on bacterial community assembly in a one-stage partial-nitridation anammox reactor using integrated multi-omics, *Microbiome*, 2019, 7, 122.
- 10 C. Mansfeldt, S. Achermann, Y. J. Men, J. C. Walser, K. Villez, A. Joss, D. R. Johnson and K. Fenner, Microbial residence time is a controlling parameter of the taxonomic composition and functional profile of microbial communities, *ISME Journal*, 2019, 13, 1589–1601.
- 11 X. W. Huang, Q. Y. Wei, K. Urata, Y. Tomoshige, X. H. Zhang and Y. Kawagoshi, Kinetic study on nitrogen removal performance in marine anammox bacterial culture, *J. Biosci. Bioeng.*, 2014, 117, 285–291.
- 12 R. C. Jin and P. Zheng, Kinetics of nitrogen removal in high rate anammox upflow filter, *J. Hazard. Mater.*, 2009, **170**, 652–656.
- 13 Q. Niu, Y. Zhang, H. Ma, S. He and Y.-Y. Li, Reactor kinetics evaluation and performance investigation of a long-term operated UASB-anammox mixed culture process, *Int. Biodeterior. Biodegrad.*, 2016, **108**, 24–33.
- 14 S. Q. Ni, P. H. Lee and S. W. Sung, The kinetics of nitrogen removal and biogas production in an anammox non-woven membrane reactor, *Bioresour. Technol.*, 2010, **101**, 5767–5773.
- 15 S. Ni, S. Sung, Q. Yue and B. Gao, Substrate removal evaluation of granular anammox process in a pilot-scale upflow anaerobic sludge blanket reactor, *Ecol. Eng.*, 2012, **38**, 30–36.
- 16 P. Grau, M. Dohanyos and J. Chudoba, Kinetics of multicomponent substrate removal by activated sludge, *Water Res.*, 1975, **9**, 637–642.
- 17 K. Kapdan and S. Aslan, Application of the Stover-Kincannon kinetic model to nitrogen removal by Chlorella vulgaris in a continuously operated immobilized photobioreactor system, *J. Chem. Technol. Biotechnol.*, 2008, **83**, 998–1005.
- 18 H. Q. Yu, F. Wilson and J. H. Tay, Kinetic analysis of an anaerobic filter treating soybean waste-water, *Water Res.*, 1998, 32, 3341–3352.
- 19 J. Monod, The Growth of Bacterial Cultures, *Annu. Rev. Microbiol.*, 1949, **3**, 371–394.
- 20 A. Dapena-Mora, J. Campos, A. Mosquera-Corral, M. Jetten and R. Méndez, Stability of the ANAMMOX process in a gas-lift reactor and a SBR, *J. Biotechnol.*, 2004, **110**, 159–170.

- 21 E. I. Volcke, M. C. van Loosdrecht and P. A. Vanrolleghem, Continuity-based model interfacing for plant-wide simulation: A general approach, *Water Res.*, 2006, **40**, 2817–2828.
- 22 A. Dapena-Mora, S. W. Van Hulle, J. Luis Campos, R. Méndez, P. A. Vanrolleghem and M. Jetten, Enrichment of Anammox biomass from municipal activated sludge: experimental and modelling results, *J. Chem. Technol. Biotechnol.*, 2004, **79**, 1421–1428.
- 23 A. Gali, J. Dosta, M. Van Loosdrecht and J. Mata-Alvarez, Two ways to achieve an anammox influent from real reject water treatment at lab-scale: Partial SBR nitrification and SHARON process, *Process Biochem.*, 2007, 42, 715–720.
- 24 S. Lackner, E. M. Gilbert, S. E. Vlaeminck, A. Joss, H. Horn and M. C. M. van Loosdrecht, Full-scale partial nitridation/anammox experiences An application survey, *Water Res.*, 2014, 55, 292–303.
- 25 J. R. Vazquez-Padin, M. Figueroa, I. Fernandez, A. Mosquera-Corral, J. L. Campos and R. Mendez, Post-treatment of effluents from anaerobic digesters by the Anammox process, *Water Sci. Technol.*, 2009, 60, 1135–1143.
- 26 B. J. Ni, Y. P. Chen, S. Y. Liu, F. Fang, W. M. Xie and H. Q. Yu, Modeling a Granule-Based Anaerobic Ammonium Oxidizing (ANAMMOX) Process, *Biotechnol. Bioeng.*, 2009, 103, 490–499.
- 27 J.-w. CHEN, P. ZHENG, C.-j. TANG and Y. YU, Effect of Low pH on the Performance of High-loaded ANAMMOX Reactor [J], J. Chem. Eng. Chin. Univ., 2010, 2, 026.
- 28 J. van de Vossenberg, D. Woebken, W. J. Maalcke, H. J. Wessels, B. E. Dutilh, B. Kartal, E. M. Janssen-Megens, G. Roeselers, J. Yan and D. Speth, The metagenome of the marine anammox bacterium 'Candidatus Scalindua profunda'illustrates the versatility of this globally important nitrogen cycle bacterium, Environ. Microbiol., 2013, 15, 1275–1289.
- 29 S. Ding, P. Zheng, H. Lu, J. Chen, Q. Mahmood and G. Abbas, Ecological characteristics of anaerobic ammonia oxidizing bacteria, *Appl. Microbiol. Biotechnol.*, 2013, 97, 1841–1849.
- 30 H. F. Lu, P. Zheng, Q. X. Ji, H. T. Zhang, J. Y. Ji, L. Wang, S. Ding, T. T. Chen, J. Q. Zhang, C. J. Tang and J. W. Chen, The structure, density and settleability of anammox granular sludge in high-rate reactors, *Bioresour. Technol.*, 2012, 123, 312–317.
- 31 J. W. Chen, Q. X. Ji, P. Zheng, T. T. Chen, C. H. Wang and Q. Mahmood, Floatation and control of granular sludge in a high-rate anammox reactor, *Water Res.*, 2010, 44, 3321–3328.
- 32 J. A. Tora, J. Lafuente, C. Garcia-Belinchon, L. Bouchy, J. Carrera and J. A. Baeza, High-throughput nitridation of reject water with a novel ammonium control loop: Stable effluent generation for anammox or heterotrophic denitritation, *Chem. Eng. J.*, 2014, 243, 265–271.
- 33 M. Isik and D. T. Sponza, Substrate removal kinetics in an upflow anaerobic sludge blanket reactor decolorising simulated textile wastewater, *Process Biochem.*, 2005, 40, 1189–1198.

Review

34 G. Abbas, L. Wang, W. Li, M. Zhang and P. Zheng, Kinetics of nitrogen removal in pilot-scale internal-loop airlift bioparticle reactor for simultaneous partial nitrification and anaerobic ammonia oxidation, *Ecol. Eng.*, 2015, 74, 356–363.

- 35 I. K. Kapdan, Kinetic analysis of dyestuff and COD removal from synthetic wastewater in an anaerobic packed column reactor, *Process Biochem.*, 2005, **40**, 2545–2550.
- 36 A. A. Babaei, R. Azadi, N. Jaafarzadeh and N. Alavi, Application and kinetic evaluation of upflow anaerobic biofilm reactor for nitrogen removal from wastewater by Anammox process, *Iran. J. Environ. Health Sci. Eng.*, 2013, 10, 2–7.
- 37 N. Alavi, R. Azadi, N. Jaafarzadeh and A. A. Babaei, Kinetics of Nitrogen Removal in an Anammox Up-Flow Anaerobic Bioreactor for Treating Petrochemical Industries Wastewater (Ammonia Plant), *Asian J. Chem.*, 2011, 23, 5220–5224.
- 38 Y. Ji and R. Jin, Effect of different preservation conditions on the reactivation performance of anammox sludge, *Sep. Purif. Technol.*, 2014, 133, 32–39.
- 39 T. T. Chen, P. Zheng, L. D. Shen, S. Ding and Q. Mahmood, Kinetic characteristics and microbial community of Anammox-EGSB reactor, J. Hazard. Mater., 2011, 190, 28–35.
- 40 B. K. Acharya, H. Pathak, S. Mohana, Y. Shouche, V. Singh and D. Madamwar, Kinetic modelling and microbial community assessment of anaerobic biphasic fixed film bioreactor treating distillery spent wash, *Water Res.*, 2011, 45, 4248–4259.
- 41 G. F. Yang and R. C. Jin, Reactivation of effluent granular sludge from a high-rate Anammox reactor after storage, *Biodegradation*, 2013, **24**, 13–32.
- 42 B.-S. Xing, T.-Y. Qin, S.-X. Chen, J. Zhang, L.-X. Guo and R.-C. Jin, Performance of the ANAMMOX process using multi-and single-fed upflow anaerobic sludge blanket reactors, *Bioresour. Technol.*, 2013, 149, 310–317.
- 43 C. Marina, A. Kunz, M. Bortoli, L. A. Scussiato, A. Coldebella, M. Vanotti and H. M. Soares, Kinetic models for nitrogen inhibition in ANAMMOX and nitrification process on deammonification system at room temperature, *Bioresour. Technol.*, 2016, 202, 33–41.
- 44 J. L. Campos, A. V. del Rio, A. Pedrouso, P. Raux, E. A. Giustinianovich and A. Mosquera-Corral, Granular biomass floatation: A simple kinetic/stoichiometric explanation, *Chem. Eng. J.*, 2017, 311, 63–71.
- 45 S. Tomar and S. K. Gupta, Investigating the role of cosubstrate-substrate ratio and filter media on the performance of anammox hybrid reactor treating nitrogen rich wastewater, *J. Biosci. Bioeng.*, 2016, **121**, 310.
- 46 U. Imajo, T. Tokutomi and K. Furukawa, Granulation of Anammox microorganisms in up-flow reactors, *Water Sci. Technol.*, 2004, **49**, 155–163.
- 47 W. R. L. van der Star, W. R. Abma, D. Blommers, J. W. Mulder, T. Tokutomi, M. Strous, C. Picioreanu and M. C. M. Van Loosdrecht, Startup of reactors for anoxic ammonium oxidation: Experiences from the first full-scale anammox reactor in Rotterdam, *Water Res.*, 2007, 41, 4149–4163.

- 48 Z. Q. Yang, S. Q. Zhou and Y. B. Sun, Start-up of simultaneous removal of ammonium and sulfate from an anaerobic ammonium oxidation (anammox) process in an anaerobic up-flow bioreactor, *J. Hazard. Mater.*, 2009, **169**, 113–118.
- 49 S. Ni, B. Gao, C. Wang, J. Lin and S. Sung, Fast start-up, performance and microbial community in a pilot-scale anammox reactor seeded with exotic mature granules, *Bioresour. Technol.*, 2011, **102**, 2448–2454.
- 50 P. SHEN, J. ZUO and Y. YANG, A Study on Start-up and Operation of Anaerobic Ammonia Oxidation Reactors Inoculated with Different Seed Sludge, *China Biogas*, 2004, 3, 3–7.
- 51 C.-J. Tang, P. Zheng, L.-Y. Chai and X.-B. Min, Characterization and quantification of anammox start-up in UASB reactors seeded with conventional activated sludge, *Int. Biodeterior. Biodegrad.*, 2013, **82**, 141–148.
- 52 K. Pynaert, B. F. Smets, S. Wyffels, D. Beheydt, S. D. Siciliano and W. Verstraete, Characterization of an autotrophic nitrogen-removing biofilm from a highly loaded lab-scale rotating biological contactor, *Appl. Environ. Microbiol.*, 2003, **69**, 3626–3635.
- 53 I. Fernández, J. Vázquez-Padín, A. Mosquera-Corral, J. Campos and R. Méndez, Biofilm and granular systems to improve Anammox biomass retention, *Biochem. Eng. J.*, 2008, 42, 308–313.
- 54 J. Vazquez-Padin, I. Fernadez, M. Figueroa, A. Mosquera-Corral, J. L. Campos and R. Mendez, Applications of Anammox based processes to treat anaerobic digester supernatant at room temperature, *Bioresour. Technol.*, 2009, 100, 2988–2994.
- 55 B. Arrojo, A. Mosquera-Corral, J. L. Campos and R. Mendez, Effects of mechanical stress on Anammox granules in a sequencing batch reactor (SBR), *J. Biotechnol.*, 2006, 123, 453–463.
- 56 Z.-r. Chu, K. Wang, X.-k. Li, M.-t. Zhu, L. Yang and J. Zhang, Microbial characterization of aggregates within a one-stage nitridation-anammox system using high-throughput amplicon sequencing, *Chem. Eng. J.*, 2015, 262, 41–48.
- 57 A. Daverey, S.-H. Su, Y.-T. Huang, S.-S. Chen, S. Sung and J.-G. Lin, Partial nitrification and anammox process: a method for high strength optoelectronic industrial wastewater treatment, *Water Res.*, 2013, 47, 2929–2937.
- 58 D. Scaglione, E. Ficara, V. Corbellini, G. Tornotti, A. Teli, R. Canziani and F. Malpei, Autotrophic nitrogen removal by a two-step SBR process applied to mixed agro-digestate, *Bioresour. Technol.*, 2015, 176, 98–105.
- 59 P. Xiao, P. Lu, D. Zhang, X. Han and Q. Yang, Effect of trace hydrazine addition on the functional bacterial community of a sequencing batch reactor performing completely autotrophic nitrogen removal over nitrite, *Bioresour. Technol.*, 2015, 175, 216–223.
- 60 H. Park, S. Sundar, Y. Ma and K. Chandran, Differentiation in the microbial ecology and activity of suspended and attached bacteria in a nitridation-anammox process, *Biotechnol. Bioeng.*, 2015, **112**, 272–279.

61 W. R. van der Star, A. I. Miclea, U. G. van Dongen, G. Muyzer, C. Picioreanu and M. van Loosdrecht, The membrane bioreactor: a novel tool to grow anammox bacteria as free cells, Biotechnol. Bioeng., 2008, 101, 286-294.

**RSC Advances** 

- 62 A. Gonzalez-Martinez, F. Osorio, A. Rodriguez-Sanchez, M. V. Martinez-Toledo, J. Gonzalez-Lopez, T. Lotti and M. C. M. van Loosdrecht, Bacterial community structure of a lab-scale anammox membrane bioreactor, Biotechnol. Prog., 2015, 31, 186-193.
- 63 T. Lotti, R. Kleerebezem, C. van Erp Taalman Kip, T. L. Hendrickx, J. Kruit, M. Hoekstra and M. C. van Loosdrecht, Anammox growth on pretreated municipal wastewater, Environ. Sci. Technol., 2014, 48, 7874-7880.
- 64 Q. Kong, J. Zhang, M. Miao, L. Tian, N. Guo and S. Liang, Partial nitrification and nitrous oxide emission in an intermittently aerated sequencing batch biofilm reactor, Chem. Eng. J., 2013, 217, 435-441.
- 65 Y.-C. Yu, D.-W. Gao and Y. Tao, Anammox start-up in sequencing batch biofilm reactors using different inoculating sludge, Appl. Microbiol. Biotechnol., 2013, 97, 6057-6064.
- 66 T. Wang, H. Zhang, F. Yang, Y. Li and G. Zhang, Start-up and long-term operation of the Anammox process in a fixed bed reactor (FBR) filled with novel non-woven ring carriers, Chemosphere, 2013, 91, 669-675.
- 67 Y. Tao, D.-W. Gao, H.-Y. Wang, M. de Kreuk and N.-Q. Ren, Ecological characteristics of seeding sludge triggering a prompt start-up of anammox, Bioresour. Technol., 2013, 133, 475-481.
- 68 S. M. Kotay, B. L. Mansell, M. Hogsett, H. Pei and R. Goel, oxidation Anaerobic ammonia (ANAMMOX) side-stream treatment of anaerobic digester filtrate process performance and microbiology, Biotechnol. Bioeng., 2013, **110**, 1180-1192.
- 69 C. P. Grady Jr, L. J. Harlow and R. R. Riesing, Effects of growth rate and influent substrate concentration on effluent quality from chemostats containing bacteria in pure and mixed culture, Biotechnol. Bioeng., 1972, 14, 391-410.
- 70 Y.-X. Ji, B.-S. Xing, G.-F. Yang, W.-M. Ni, L.-X. Guo and R.-C. Jin, Performance and hydrodynamic features of a staged up-flow ANAMMOX sludge bed (SUASB) reactor, Chem. Eng. J., 2014, 253, 298-304.
- 71 R.-C. Jin, G.-F. Yang, Q.-Q. Zhang, C. Ma, J.-J. Yu and B.-S. Xing, The effect of sulfide inhibition on the ANAMMOX process, Water Res., 2013, 47, 1459-1469.

- 72 Q.-Q. Zhang, G.-F. Yang, H. Wang, K. Wu, R.-C. Jin and P. Zheng, Estimating the recovery of ANAMMOX performance from inhibition by copper (II) and oxytetracycline (OTC), Sep. Purif. Technol., 2013, 113, 90-103.
- 73 L. Zhang, J. C. Yang and K. Furukawa, Stable and high-rate nitrogen removal from reject water by partial nitrification and subsequent anammox, J. Biosci. Bioeng., 2010, 110, 441-448.
- 74 B.-S. Xing, Y.-X. Ji, G.-F. Yang, H. Chen, W.-M. Ni and R.-C. Jin, Start-up and stable operation of partial nitridation prior to ANAMMOX in an internal-loop airlift reactor, Sep. Purif. Technol., 2013, 120, 458-466.
- 75 M. S. M. Jetten, O. Sliekers, M. Kuypers, T. Dalsgaard, L. van Niftrik, I. Cirpus, K. van de Pas-Schoonen, G. Lavik, B. Thamdrup, D. Le Paslier, H. J. M. Op den Camp, S. Hulth, L. P. Nielsen, W. Abma, K. Third, P. Engstrom, J. G. Kuenen, B. B. Jorgensen, D. E. Canfield, J. S. S. Damste, N. P. Revsbech, J. Fuerst, J. Weissenbach, M. Wagner, I. Schmidt, M. Schmid and M. Strous, Anaerobic ammonium oxidation by marine and freshwater planctomycete-like bacteria, Appl. Microbiol. Biotechnol., 2003, 63, 107-114.
- 76 J. F. Andrews, A mathematical model for the continuous culture of microorganisms utilizing inhibitory substrates, Biotechnol. Bioeng., 1968, 10, 707-723.
- 77 V. H. Edwards, The influence of high substrate concentrations on microbial kinetics, Biotechnol. Bioeng., 1970, 12, 679-712,
- 78 G. Teissier, Growth of bacterial populations and the available substrate concentration, Rev. Sci. Instrum., 1942, 3208, 209-214.
- 79 E. F. Armstrong, Enzymes By J.B.S. Haldane, M.A. Monographs on Biochemistry, Edited by R.H.A. Plimmer, D.Sc., and Sir F. G. Hopkins, M.A., M.B., D.Sc., F.R.S. Pp. vii+235. London: Longmans, Green & Co., 1930. Price 14s, J. Chem. Technol. Biotechnol., 2010, 49, 919-920.
- 80 J. H. T. Luong, Kinetics of ethanol inhibition in alcohol fermentation, Biotechnol. Bioeng., 1985, 3, 280-285.
- 81 K. Han and O. Levenspiel, Extended monod kinetics for substrate, product, and cell inhibition, Biotechnol. Bioeng., 1988, 4, 430-447.
- 82 S. Aiba, M. Shoda and M. Nagatani, Kinetics of product inhibition in alcohol fermentation, Reprinted from Biotechnology and Bioengineering, 1968, X(Issue 6), 845-864; Biotechnol. Bioeng., 2000, 67, 671-690.