ORGANIC CHEMISTRY

CCS 中国化学会 CHEMICAL SOCIETY





FRONTIERS

RESEARCH ARTICLE

View Article Online
View Journal | View Issue



Cite this: *Org. Chem. Front.*, 2022, **9**, 4846

Metal-free thioesterification of α , β -unsaturated aldehydes with thiols†

Małgorzata Bołt, 🕩 Kamil Hanek and Patrycja Żak 🕩 *

For the first time, the synthesis of thioesters starting from enals and thiols has been performed in the presence of a bulky N-heterocyclic carbene (NHC) as a catalyst. This new method has been proved to be effective with a wide substrate scope giving selective thioesters in yields above 85% under mild and metal-free conditions. This green protocol does not require elevated temperatures, or addition of oxidants or other additives. The steric bulk of the carbene was found to markedly influence the reaction chemoselectivity. Bulky NHC carbene ligands, in contrast to those with less sterically developed ligands, completely change the chemoselectivity of the reaction leading to 1,2-addition products and not sulfa-Michael addition (SMA) adducts.

Received 27th April 2022, Accepted 17th June 2022 DOI: 10.1039/d2qo00678b

rsc.li/frontiers-organic

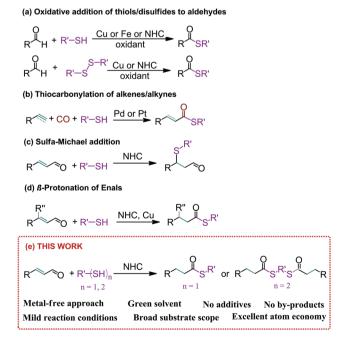
Introduction

Organosulfur compounds are prominent both in biological systems and organic synthesis and are found in a large number of applications in medicine, pharmaceutics, materials science and industry. One of the most interesting sulfur-containing groups is thioesters, which – due to their high reactivity – can serve as useful organic reactants and building blocks in a number of processes. Recently, much attention has been paid to polymer materials comprising a thioester group in the structure, which significantly improves their thermal properties. ^{3,4}

Thioesters can be synthesized by nucleophilic substitution of the carbonyl group of acyl chlorides, carboxylic acids or acid anhydrides with thiols or disulfides.⁵ Besides this, a bunch of synthetic methods, exploiting aldehydes as a carbonyl group source, have been developed⁶ (Scheme 1a). These reactions are carried out in the presence of transition metal catalysts based on iron or copper and very often they are characterized by mediocre effectiveness, difficult reaction conditions and indispensable use of oxidants.⁷⁻⁹ Alternatively, thioesters can be obtained in the presence of transition metal complexes as catalysts in thiocarbonylation of alkenes and alkynes^{10,11} (Scheme 1b), although in most cases these processes require harsh conditions, like high temperatures and/or elevated pressures.

Department of Organometallic Chemistry, Faculty of Chemistry, Adam Mickiewicz University in Poznan, Uniwersytetu Poznańskiego 8, 61-614 Poznan, Poland. E-mail: pkw@amu.edu.pl

†Electronic supplementary information (ESI) available. See DOI: https://doi.org/ 10.1039/d2q000678b Thioesters can also be successfully obtained in an organocatalytic manner. Among a large number of organocatalysts, N-heterocyclic carbene (NHC) ligand precursors constitute an important class of catalysts for this transformation. 12-14 Although they usually give high product yields, these methods still suffer from a number of drawbacks, such as the need for high temperature, long reaction time and inevitability of oxidant use. These routes are also limited to aryl and alkyl



Scheme ${\bf 1}$ C-S bond formation leading to thioesters (a, b, d, and e) and thioaldehydes (c).

aldehydes and cannot be applied for α,β-unsaturated compounds because these types of aldehydes react with thiols in the presence of NHC to give SMA adducts¹⁵⁻¹⁹ (Scheme 1c). According to the best of our knowledge, there is only one report on the synthesis of thioethers via β-protonation of α,β -unsaturated enals using mercaptans²⁰ (Scheme 1d). However, this process requires a large amount of base and/or strong Brønsted acid and the use of copper co-catalysts and 4 Å molecular sieves. Moreover, this protocol has been described only for a \beta-alkyl or CF3 substituted cinnamaldehyde, so it is difficult to say anything about its universality.

Because of great importance of thioester derivatives in various research fields, new and efficient synthetic protocols for their construction are highly desirable. In this report, we present a new method for thioester synthesis based on the reaction between enals and thiols in the presence of a bulky NHC ligand precursor. The designed and developed method is characterized by total atom economy and sustainability; besides, it can be performed under metal-free, mild conditions with excellent yields.

Results and discussion

We began our research aiming to get a product from a sulfa-Michael-type addition (SMA). We knew that this transformation can occur with α,β -unsaturated esters in the presence of NHC precursors and a strong base, in toluene. 14 We decided to apply similar conditions to the reaction between cinnamaldehyde (1a) and benzyl mercaptan (2a) in the presence of a bulky NHC salt - IPr*Et·HCl (A). Firstly, we carried out the reaction with an equimolar ratio of the substrates: 10 mol% of the NHC precursor and 10 mol% of KHMDS as a base. The reaction was performed in toluene at room temperature and the reaction progress was monitored by GC-MS analysis, which revealed the formation of a product with an expected mass. Surprisingly, the ¹H NMR analysis did not confirm the structure of a SMA product. Instead, the obtained compound was identified as being consistent with the structure of 3a-a, which is a product of nucleophilic substitution of the carbonyl atom with hydrogenation of a double bond (Scheme 2).

This unexpected result prompted us to continue further investigation. We conducted a series of optimization tests to select the type and concentration of the NHC precursor and base to be used, and a suitable solvent; to identify the right sequence for reagent introduction; and to determine the possible influence of 4 Å molecular sieves on the reaction course.

Scheme 2 Thioesterification of cinnamaldehyde (1a) with benzyl mercaptan (2a).

All optimization tests were performed for the model reaction as shown in Scheme 1. The results are collected in Tables 1-4.

At first, the optimum concentrations of the NHC precursor and KHMDS were established, so as to ensure high conversion of the reagents (Table 1). As presented in Table 1, conducting the reaction in the presence of 10 mol% of NHC precursor A and 10 mol% of KHMDS resulted in 72% conversion of substrate 1a (Table 1, entry 2). To increase the conversion of the substrates, we decided to check if the earlier generation of free carbene would have any influence on the reaction efficiency. Indeed, when the NHC precursor was mixed only with KHMDS for 30 minutes before substrate addition, the reaction occurred with an excellent conversion within 10 hours (Table 1, entry 3). We found that the reduction of the concentration of the imidazolium salt and base to 5 mol% would decrease the substrate

Table 1 Optimization of the concentration of the NHC precursor and

Entry	A [mol%]	KHMDS [mol%]	Time [h]	Conv. of 1a ^d [%]
1 ^a	20	20	9	98
2	10	10	12	72
3 ^a	10	10	10	98
$4^{a,b}$	10	10	24	96
5 ^a	5	5	24	45
6 ^c	10	10	24	5
7	_	10	24	5

Reaction conditions: toluene, RT, [1a]:[2a] = 1:1, argon. a Carbene was generated for 30 minutes before substrate addition. ^b 4 Å molecular sieves were added. c Reaction conducted under air. d Determined by GC-MS analysis.

Table 2 Optimization of the type of NHC precursor

Entry	NHC	Time [h]	Conv. of 1a ^a [%]	Product 3a-a: 3a-a' ^a
1	A	10	98	100:0
2	В	24	31	60:40
3	C	24	72	91:9
4	D	24	25	50:50
5	E	24	42	52:48
6	F	48	4	_
7	G	24	37	0:100

Reaction conditions: toluene, RT, [1a]:[2a] = 1:1, [NHC·HX] = 10 mol%, [KHMDS] = 10 mol%, argon. ^a Determined by GC-MS analysis and confirmed by ¹H NMR spectroscopy of the crude reaction

Table 3 Optimization of the type of base

Entry	Base	Time [h]	Conv. of $\mathbf{1a}^{c}$ [%]	Product 3a-a: 3a-a"
1	KHMDS	10	98	100:0
2^a	KHMDS	10	97	100:0
3	DABCO	12	93	100:0
4	K_2CO_3	24	4	100:0
5	Cs_2CO_3	24	50	100:0
6	tBuOK	24	50	70:30
7	NEt_3	12	100	100:0
8	_	24	0	_
9^b	_	7	99	100:0

Reaction conditions: toluene, RT, argon, [1a]:[2a] = 1:1, [A] = 10 mol%, [base] = 10 mol%. ^a 20 mol% of KHMDS was used. ^b Freshly isolated carbene IPr*Et was used as a catalyst. CDetermined by GC-MS analysis and confirmed by ¹H NMR spectroscopy of the crude reaction mixture.

Table 4 Optimization of the solvents

Entry	Solvent	Time [h]	Conv. of 1a ^b [%]	Product 3a-a: 3a-a'
1	Toluene	10	98	100:0
2	MTBE	12	90	100:0
3	THF	24	98	100:0
4	Acetone	12	100	100:0
5	DCE	48	27	65:35
6	DCM	48	16	60:40
7	iPrOH	24	57	75:25
8	$\mathrm{H_2O}^a$	24	62	50:50
9	Hexane	24	50	90:10

Reaction conditions: RT, argon, [A] = 10 mol%, [KHMDS] = 10 mol%, [1a]:[2a] = 1:1. a Distilled water was previously degassed by three freeze-thaw cycles. b Determined by GC-MS analysis and confirmed by ¹H NMR spectroscopy of the crude reaction mixture.

conversion by half (Table 1, entry 5), while an increase in their concentration to 20 mol% caused only a slight acceleration of the process (Table 1, entry 1). The presence of molecular sieves in the reaction had no effect on the overall efficiency (Table 1, entry 4). We also tested the reaction under air conditions but it produced only traces of the desired product, which confirmed that the process has to be carried out under an inert atmosphere (Table 1, entry 6). Finally, we confirmed that the presence of the NHC precursor is necessary for the reaction to proceed (Table 1, entry 7).

As the next step, the effects of using several different NHC precursors were examined to investigate the influence of various stereoelectronic properties on the reaction course. The previously optimized conditions were applied (Table 1, entry 3). The results are presented in Table 2.

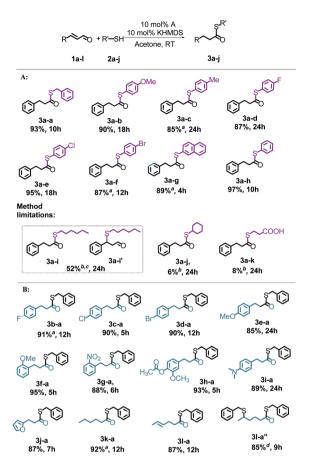
As shown in Table 2, from among seven tested pre-catalysts, only one - superbulky A - was found to lead to the formation of product 3a-a with quantitative conversion of the reactants (Table 2, entry 1). The use of the other precursors directed the reaction to the Michael-addition product (3a-a') (Table 2, entry 7) or to a mixture of adducts 3a-a and 3a-a' (Table 2, entries 2-6). Moreover, imidazolium (B, C, E, F), benzimidazolium (D) and triazolium (G) showed mediocre or weak activity under the given reaction conditions.

Finally, we tested the effects of different bases and solvents on the reaction outcome to determine the influence of different conditions on the reaction progress (Tables 3 and 4).

From among the tested bases, KHMDS, DABCO and triethylamine provide the most effective course of the reaction, as they ensure almost quantitative conversion of substrate 1a and lead selectively to product 3a-a (Table 3, entries 1, 3 and 7). The process occurred selectively also in the presence of potassium and cesium carbonates, but then the conversion of the substrates dropped down to 4% and 50%, respectively (Table 3, entries 4 and 5). Potassium tert-butoxide also gave insufficient reactant conversion and more importantly, led to a mixture of products 3a-a and 3a-a' at the ratio of 70 to 30 (Table 3, entry 6). Finally, we confirmed that the presence of base is necessary for the reaction to proceed (Table 3, entry 8). Moreover, to better understand the role of the base in the process we performed a test with previously isolated carbene, IPr*Et, which turned out to proceed smoothly with high conversion (Table 3, entry 9). Moreover, a twofold excess of the base was found to have no effect on the course of the process (Table 3, entry 2). Therefore, we think that the role of base in the reaction is limited only to the generation of free carbene.

The test reactions performed in different solvents confirmed that the choice of reaction medium has a significant impact on the process. Polar aprotic solvents, such as MTBE and THF, provide similar results to toluene, selectively giving product 3a-a (Table 4, entries 2 and 3). The use of acetone also allowed the reaction to run with excellent efficiency, which is particularly important due to the fact that acetone is considered to be a green-solvent, and thus the described method gains a more sustainable meaning (Table 4, entry 4). Both halogenated hydrocarbons and polar protic solvents showed rather weak performances, since their use led to low conversions and a mixture of products (Table 4, entries 5-8). On the other hand, the application of non-polar solvents, such as hexane, gave high selectivity, but the product yield remained insufficient (Table 4, entry 9).

Having the optimized conditions in hand, th range of substrates was extended to determine the versatility of the method (Scheme 3). In the first series of experiments, we probed the reactivity of a broad range of commercially available thiols (2aj) toward cinnamaldehyde (1a). As shown in Scheme 3A, the proposed method can be successfully applied for the tested aldehyde and a series of aryl thiols with both electron-withdrawing and electron-donating substituents. Most of the products were obtained with excellent isolated yields (>85%) under very mild conditions and with 100% atom economy,



Scheme 3 Substrate scope (experimental conditions: (1a-l): (2a-j) = 1:1, [A] = 10 mol%, [KHMDS] = 10 mol%, acetone, RT, argon). Isolated yields and reaction times are given under the structure of each product. ^a Reaction performed at 40 °C; ^b yields of **3a-i**, **3a-j** and **3a-k** were determined by GC-MS; ca mixture of 3a-i and 3a-i' was detected in a ratio 1:1; d (1a):(2l) = 1:2.

which makes the reaction sustainable and environmentally friendly. When using 4-methylphenylthiol (2c), 4-bromophenylthiol (2f) and 2-naphthalenethiol (2g) a slightly increased temperature was necessary to obtain the expected products in quantitative yields. Besides its attractive advantages (room temperature in most cases, acetone as the solvent, low concentration of NHC, equimolar ratios of reagents, and high conversions), the proposed method has some limitations. Alkyl thiols containing both primary and secondary carbon connected to thiol groups, such as n-hexanethiol (2i) and cyclohexanethiol (2j), gave the product in much lower yield (3a-i and 3a-j). When using 2i, we observed 52% conversion of the substrates and the formation of an equimolar mixture of products 3a-i and 3a-i', while 2j led only to trace amounts of the product. Also, with 3-mercaptopropionic acid (2k), the reaction occurred with a very low conversion (3a-k).

In the second series of experiments, the catalytic properties of salt A were evaluated in the thioesterification of a series of α,β -unsaturated aldehydes (1a-1) with benzyl mercaptan (2a) (Scheme 3B). Highly gratifyingly, quantitative conversions were

achieved within a reasonable period of time, irrespective of the nature of the aldehyde substituent. For all the substrates tested, only 4-fluoro-cinnamaldehyde (1b) and 1-hexanal (1k) required a slightly increased temperature (40 °C). Apart from these, we did not observe a meaningful difference in the reaction course for the variety of substrates used. As presented in Scheme 3B, hex-4-en-1-al (2l), having two conjugated double bonds in its structure, was also applied in the reaction showing high activity leading to a desired product (31-a). Under the optimized reaction conditions, only the α,β -unsaturated bond underwent the reaction, while the double bond between γ and δ carbons remained unreacted. We found that the use of a two-fold excess of thiol (1a) relative to hex-4-en-1-al (21) and increase of the reaction temperature to 40 °C permit effective functionalization of the two unsaturated bonds, leading to a product containing two sulfur atoms (31-a"). This opens the possibility of synthesising organosulfur materials that may comprise different sulfur groups to meet different needs.

The successful catalytic thioesterification between equimolar amounts of α,β -unsaturated aldehyde and thiol prompted us to carry out reactions with dithiol to probe the feasibility of a procedure leading to bis-functionalized organosulfur derivatives. In this procedure, we treated 1 equiv. of 1,4benzenedithiol (4) and 2 equiv. of the selected aldehydes (1ag) with NHC carbene generated from salt A and the reaction mixtures were stirred at 40 °C until full conversions of the reagents were detected by GC-MS (Scheme 4).

Interestingly, and highly gratifyingly, quantitative conversions were achieved within a reasonable period of time, irrespective of the nature of the aldehyde substituent. According to the best of our knowledge, the obtained derivatives (5a-f) are new compounds. It should be emphasized that all products, except 5b and 5c, precipitated in the reaction medium

Scheme 4 Thioesterification of α,β -unsaturated aldehydes (1a-f) with 1.4-benzenedithiol (4) (experimental conditions: (1a-f): (4) = 2: 1. [A] = 10 mol%, [KHMDS] = 10 mol%, acetone, 40 °C, argon). Isolated yields and reaction times are given under the structure of each product.

Scheme 5 Deuterium-labeling experiment.

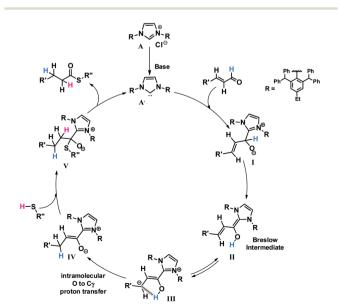
and their isolation required only filtration and washing with acetone.

To get some insight into the reaction mechanism, a deuterium-labeling experiment using phenylmethanethiol-d (2a') and cinnamaldehyde (1a) was performed (Scheme Phenylmethanethiol-d was obtained according to the known method described before with 67% of deuterium incorporation.

The experiment was conducted under standard conditions leading to full conversion of the reactants after 12 hours. GC-MS analysis revealed the formation of the expected product with the appropriate mass. ¹H NMR analysis of the obtained compound showed partial disappearance of the multiplet between 2.87 and 2.91 ppm, which, based on the ¹H, ¹³C HMBC spectrum, can be assigned to alpha protons (for details see the ESI†). We did not observe any deuterium incorporation into the beta position, which confirmed the formation of the 3a'-a product.

Based on the previous research concerning ester synthesis from α,β-unsaturated aldehydes and alcohols catalyzed by NHC²¹⁻²⁷ and on the deuterium-labelling experiment, we proposed a mechanism, which is depicted in Scheme 6.

The first step in the proposed mechanism is the generation of free carbene A' through deprotonation of salt A. Then, carbene A' reacts with the α,β -unsaturated aldehyde to give intermediate I, which then undergoes proton-transfer giving the Breslow intermediate (II). 28-30 Intermediate II may remain in equilibrium with homoenolate form III.31 In the next stage,



Scheme 6 Proposed mechanism

we suggest the occurrence of a direct proton transfer from the hydroxyl group to the y carbon atom, which was earlier described in the literature. 32,33 A similar process has been proposed by Chen et al. for thioester synthesis; however, in this case, the use of a proton-shuttling agent was necessary for this transfer to occur.²⁰ We suppose that a bulky catalyst can promote intramolecular proton transfer because of the steric hindrance, and thus no proton shuttler is needed for this step. Finally, intermediate IV reacts with thiol leading to V, which after subsequent imidazole elimination generates the reaction product and regenerates the catalyst.

Conclusions

To sum up, we have designed a new method for thioester synthesis catalyzed by a bulky NHC carbene. The reaction has been applied for a wide range of thiols and enals giving desired products with excellent yields and chemoselectivity. However, the other less bulky NHCs tested in this reaction proved to be unsuitable for this reaction, leading to a mixture of products in poor yields. From the point of view of the utility of the presented protocol in organic synthesis, the results show many advantages. The process features high atomeconomy (the lack of by-products, equimolar ratios of substrates, ease of product isolation and purification), excellent yields and a wide substrate scope. The proposed method allows one to obtain thioesters under metal-free conditions, by using green-solvents and at room temperature, which makes it sustainable and environmentally friendly. It is worth emphasizing that the methodology presented in this article provides the possibility of obtaining a new class of organosulfur compounds with potential for practical applications.

4. Experimental

General methods and chemicals

All syntheses and catalytic tests were carried out under dry argon, using standard Schlenk-line and vacuum techniques. ¹H NMR and ¹³C NMR spectra were recorded in CDCl₃ on a Varian 400 operated at 402.6 and 101.2 MHz, respectively. ¹⁹F NMR spectra were recorded in CDCl₃ on a Varian Mercury 300 operated at 282.6 MHz. HMBC spectra were recorded on a Bruker Avance DRX 600, operated at a frequency of 600.13 MHz (1H). GC-MS analyses were performed on a Varian Saturn 2100T equipped with a DB-1 capillary column (30 m in length and 0.25 mm in internal diameter) and an ion trap detector. Thin layer chromatography (TLC) was conducted on plates coated with a 250 µm thick silica gel layer and column chromatography was performed on silica gel 60 (70-230 mesh).

NHC carbene precursors³⁴⁻³⁷ and phenylmethanethiol-d³⁸ were prepared according to literature procedures. All the other reagents were commercially available and used as received. All the solvents, except THF, were dried over CaH2 prior to use and stored over 4 Å molecular sieves under argon.

Dichloromethane was additionally passed through an alumina column and degassed by repeated freeze-pump-thaw cycles. THF was dried over sodium benzophenone ketyl and freshly distilled prior to use.

4.2. General procedure for catalytic tests

4.2.1. Thioesterification of α,β-unsaturated aldehydes (1a-1) with thiols (2a-i). An oven-dried 5 mL glass reactor equipped with a magnetic stirring bar was charged under argon with the NHC carbene precursor (7.8 mg, 7.94×10^{-6} mol), KHMDS $(1.6 \text{ mg}, 7.94 \times 10^{-6} \text{ mol})$ and acetone (0.5 mL). The reaction mixture was stirred at RT and after 30 minutes thiol (7.94 × 10^{-5} mol), aldehyde (7.94 × 10^{-5} mol) and internal standard (decane or dodecane, 20 µL) were added. The reaction course was monitored by GC-MS.

4.2.2. Thioesterification of α,β-unsaturated aldehydes (1af) with 1,4-benzenedithiol (4). An oven-dried 5 mL glass reactor equipped with a magnetic stirring bar was charged under argon with the NHC carbene precursor (15.6 mg, 1.59 \times 10^{-5} mol), KHMDS (3.2 mg, 1.59 \times 10^{-5} mol) and acetone (0.5 mL). The reaction mixture was stirred at RT for 30 minutes. Then 1,4-benzenedithiol (7.94 \times 10⁻⁵ mol), aldehyde $(1.59 \times 10^{-4} \text{ mol})$ and internal standard (decane or dodecane, 20 µL) were added under argon. The reaction mixture was heated at 40 °C. Conversion of the substrates was monitored by GC-MS.

4.3. General procedure for the synthesis of thioesters

4.3.1. Synthesis of products 3 depicted in Scheme 3. A flame-dried glass reactor equipped with a magnetic stirring bar and connected to the gas and vacuum line was charged with the NHC carbene precursor (38.8 mg, 3.97×10^{-5} mol), KHMDS (7.9 mg, 3.97×10^{-5} mol) and acetone (1 mL) under argon. After 30 minutes of vigorous stirring the solution at RT, thiol (3.97 \times 10⁻⁴ mol) and aldehyde (3.97 \times 10⁻⁴ mol) were added. The reaction mixture was stirred at RT until a full conversion of the substrates was detected by GC-MS. The solvent was then evaporated under vacuum and the residue was purified by column chromatography on silica gel using dichloromethane or a 1:1 v/v mixture of n-hexane and dichloromethane as eluents. Evaporation of the solvents afforded analytically pure compounds.

4.3.2. Synthesis of products 5 depicted in Scheme 4. A flame-dried glass reactor equipped with a magnetic stirring bar and connected to the gas and vacuum line was charged with the NHC carbene precursor (77.6 mg, 7.94×10^{-5} mol), KHMDS (15.8 mg, 7.94×10^{-5} mol) and acetone (1 mL) under argon. After 30 minutes of vigorous stirring the solution at RT, 1,4-benzenedithiol (3.97 \times 10⁻⁴ mol) and aldehyde (7.94 \times 10⁻⁴ mol) were added. The reaction mixture was stirred at 40 °C until a full conversion of the substrates was detected by GC-MS. All the products, except 5b and 5c, precipitated as white solids, which were filtered off, washed with acetone and dried under reduced pressure. Compounds 5b and 5c were purified by column chromatography on silica gel using dichloromethane or a 1:1 v/v mixture of n-hexane and dichloromethane as eluents. Evaporation of the solvents afforded analytically pure compounds.

4.4. Synthesis of 3a-a on a preparative scale

A 10 mL high-pressure Schlenk vessel equipped with a magnetic stirring bar and connected to the gas and vacuum line was charged with the NHC carbene precursor A (381.3 mg, 3.90×10^{-4} mol), KHMDS (77.8 mg, 3.90×10^{-4} mol) and acetone (2 mL) under argon. The reaction mixture was stirred at RT and after 1 hour benzyl mercaptan (0.46 mL, 3.90×10^{-3} mol) and cinnamaldehyde (0.49 mL, 3.90×10^{-3} mol) were added. The reaction mixture was stirred at 40 °C for 24 h. Then, the solvent was evaporated under vacuum and the residue was purified using column chromatography (silica gel 60/petroleum ether: DCM = 5:1). Evaporation of the solvent gave the analytically pure product (yellow liquid, 0.90 g, 90%).

4.5. Deuterium-labeling experiment

A 10 mL high-pressure Schlenk vessel connected to the gas and vacuum line was charged under argon with the NHC carbene precursor (38.8 mg, 3.97×10^{-5} mol), KHMDS (7.9 mg, 3.97×10^{-5} mol) and acetone (0.5 mL). The reaction mixture was stirred at RT and after 30 minutes phenylmethanethiol-d (46.5 μ L, 3.97 \times 10⁻⁴ mol) and cinnamaldehyde (50 μ L, 3.97 \times 10⁻⁴ mol) were added. The reaction was stirred at RT in a closed vessel for 12 h. Then the solvent was evaporated under vacuum and the resulting product was isolated and purified by chromatography (silica gel 60/n-hexane: DCM = 1:5). Evaporation of the solvent gave the analytically pure product.

Author contributions

Conceptualization of paper, design of the experiments and supervision of the research, P.Z.; preparation of NHC precursors and performance of half of the experiments, M.B.; performance of half of the experiments and isolation of all products, K.H.; analysis of data, P.Z; writing original draft, P.Z. and M.B. All authors have read and agreed to the published version of the manuscript.

Conflicts of interest

There are no conflicts to declare.

Acknowledgements

The authors gratefully acknowledge the financial support from the Ministry of Education and Science (project Diamond Grant No. DI2017 002647). P. Ż. acknowledges the financial support from the National Science Centre (Poland) (SONATA Project No. UMO-2016/23/D/ST5/00417). The authors are grateful to Mrs Bożena Wyrzykiewicz from the Faculty of Chemistry of Adam Mickiewicz University in Poznan for carrying out ²H NMR measurements.

References

- 1 P. Chauhan, S. Mahajan and D. Enders, Organocatalytic Carbon-Sulfur Bond-Forming Reactions, Chem. Rev., 2014, 114,8807-8864.
- 2 V. Hirschbeck, P. H. Gehrtz and I. Fleischer, Metal-Catalyzed Synthesis and Use of Thioesters: Recent Developments, Chem. - Eur. J., 2018, 24, 7092-7107.
- 3 H. Mutlu, E. B. Ceper, X. Li, J. Yang, W. Dong, M. M. Ozmen and P. Theato, Sulfur Chemistry in Polymer and Materials Science, Macromol. Rapid Commun., 2019, 40, 1800650.
- 4 S. Aksakal, R. Aksakal and C. R. Becer, Thioester functional polymers, Polym. Chem., 2018, 9, 4507-4516.
- 5 M. Kazemi and L. Shiri, Thioesters synthesis: recent adventures in the esterification of thiols, J. Sulfur Chem., 2015, 36, 613-623.
- 6 N. H. Jabarullah, K. Jermsittiparsert, P. A. Melnikov, A. Maseleno, A. Hosseinian and E. Vessally, Methods for the direct synthesis of thioesters from aldehydes: a focus review, J. Sulfur Chem., 2020, 41, 96-115.
- 7 C.-L. Yi, Y.-T. Huang and C.-F. Lee, Synthesis of thioesters through copper-catalyzed coupling of aldehydes with thiols in water, Green Chem., 2013, 15, 2476.
- 8 Y.-T. Huang, S.-Y. Lu, C.-L. Yi and C.-F. Lee, Iron-Catalyzed Synthesis of Thioesters from Thiols and Aldehydes in Water, J. Org. Chem., 2014, 79, 4561-4568.
- 9 H.-S. Jhuang, Y.-W. Liu, D. M. Reddy, Y.-Z. Tzeng, W.-Y. Lin and C.-F. Lee, Microwave-assisted Synthesis of Thioesters from Aldehydes and Thiols in Water: Thioesters Can be Prepared in 5 Min, J. Chin. Chem. Soc., 2018, 65, 24-27.
- 10 F. Zhao, H.-Q. Geng and X.-F. Wu, Palladium-Catalyzed Thiocarbonylation of Alkenes toward Linear Thioesters, ACS Catal., 2021, 11, 3614-3619.
- 11 X. Wang, B. Wang, X. Yin, W. Yu, Y. Liao, J. Ye, M. Wang, L. Hu and J. Liao, Palladium-Catalyzed Enantioselective Thiocarbonylation of Styrenes, Angew. Chem., Int. Ed., 2019, **58**, 12264-12270.
- 12 T. Uno, T. Inokuma and Y. Takemoto, NHC-catalyzed thioesterification of aldehydes by external redox activation, Chem. Commun., 2012, 48, 1901.
- 13 S. Singh and L. D. S. Yadav, The direct thioesterification of aldehydes with disulfides via NHC-catalyzed carbonyl umpolung strategy, Tetrahedron Lett., 2012, 53, 5136-5140.
- 14 J. Chung, U. R. Seo, S. Chun and Y. K. Chung, Poly(3,4dimethyl-5-vinylthiazolium)/DBU-Catalyzed Thioesterification of Aldehydes with Thiols, ChemCatChem, 2016, 8, 318-321.
- 15 J. Chen, S. Meng, L. Wang, H. Tang and Y. Huang, Highly enantioselective sulfa-Michael addition reactions using N-heterocyclic carbene as a non-covalent organocatalyst, Chem. Sci., 2015, 6, 4184-4189.
- 16 Y.-Z. Li, Y. Wang, G.-F. Du, H.-Y. Zhang, H.-L. Yang and L. He, N-Heterocyclic-Carbene-Catalyzed Sulfa-Michael additions, Asian J. Org. Chem., 2015, 4, 327-332.

- 17 P. Yuan, S. Meng, J. Chen and Y. Huang, Asymmetric Sulfa-Michael Addition of α,β-Unsaturated Esters/Amides Using a Chiral N-Heterocyclic Carbene as a Noncovalent Organocatalyst, Synlett, 2016, 27, 1068–1072.
- 18 Z.-S. Cong, Y.-G. Li, G.-F. Du, C.-Z. Gu, B. Dai and L. He, N-Heterocyclic carbene-catalyzed sulfa-Michael addition of enals, Chem. Commun., 2017, 53, 13129-
- 19 Z.-N. Feng, J.-Y. Luo, Y. Zhang, G.-F. Du and L. He, N-Heterocyclic carbene-catalyzed diastereoselective synthesis of sulfenylated indanes via sulfa-Michael-Michael (aldol) cascade reactions, Org. Biomol. Chem., 2019, 17, 4700-4704.
- 20 J. Chen, P. Yuan, L. Wang and Y. Huang, Enantioselective β-Protonation of Enals via a Shuttling Strategy, J. Am. Chem. Soc., 2017, 139, 7045-7051.
- 21 S. S. Sohn and J. W. Bode, Catalytic Generation of Activated Carboxylates from Enals: A Product-Determining Role for the Base, Org. Lett., 2005, 7, 3873-3876.
- 22 A. Chan and K. A. Scheidt, Conversion of α,β-Unsaturated Aldehydes into Saturated Esters: An Umpolung Reaction Catalyzed by Nucleophilic Carbenes, Org. Lett., 2005, 7, 905-908.
- 23 B. E. Maki, E. V. Patterson, C. J. Cramer and K. A. Scheidt, Impact of Solvent Polarity on N-Heterocyclic Carbene-Catalyzed β -Protonations of Homoenolate Equivalents, Org. Lett., 2009, 11, 3942-3945.
- 24 M. H. Wang, D. Barsoum, C. B. Schwamb, D. T. Cohen, B. C. Goess, M. Riedrich, A. Chan, B. E. Maki, R. K. Mishra and K. A. Scheidt, Catalytic, Enantioselective β-Protonation through a Cooperative Activation Strategy, J. Org. Chem., 2017, 82, 4689-4702.
- 25 N. Wang, J. Xu and J. K. Lee, The importance of N-heterocyclic carbene basicity in organocatalysis, Org. Biomol. Chem., 2018, 16, 8230-8244.
- 26 X. Li, J. Xu, S.-J. Li, L.-B. Qu, Z. Li, Y. R. Chi, D. Wei and Y. Lan, Prediction of NHC-catalyzed chemoselective functionalizations of carbonyl compounds: a general mechanistic map, Chem. Sci., 2020, 11, 7214-7225.
- 27 A. Biswas, J.-M. Neudörfl, N. E. Schlörer and A. Berkessel, Acyl Donor Intermediates in N-Heterocyclic Carbene Catalysis: Acyl Azolium or Azolium Enolate?, Angew. Chem., Int. Ed., 2021, 60, 4507-4511.
- 28 M. Pareek, Y. Reddi and R. B. Sunoj, Tale of the Breslow intermediate, a central player in N-heterocyclic carbene organocatalysis: then and now, Chem. Sci., 2021, 12, 7973-7992.
- 29 A. Wessels, M. Klußmann, M. Breugst, N. E. Schlörer and A. Berkessel, Formation of Breslow Intermediates from N-Heterocyclic Carbenes and Aldehydes Involves Autocatalysis by the Breslow Intermediate, and Hemiacetal, Angew. Chem., Int. Ed., 2022, 61, e202117682.
- 30 S.-L. Liu, X. Liu, Y. Wang and D. Wei, Unraveling the mechanism and substituent effects on the N-heterocyclic carbene-catalyzed transformation reaction of enals and imines, Mol. Catal., 2022, 519, 112122.

- 31 J. Mahatthananchai and J. W. Bode, The effect of the N-mesityl group in NHC-catalyzed reactions, Chem. Sci., 2012, 3, 192-197.
- 32 Y. Reddi and R. B. Sunoj, Origin of Stereoselectivity in a Chiral N-Heterocyclic Carbene-Catalyzed Desymmetrization of Substituted Cyclohexyl 1,3-Diketones, Org. Lett., 2012, 14, 2810-2813.
- 33 A. Berkessel, V. R. Yatham, S. Elfert and J.-M. Neudörfl, Characterization of the Key Intermediates of Carbene-Catalyzed Umpolung by NMR Spectroscopy and X-Ray Diffraction: Breslow Intermediates, Homoenolates, and Azolium Enolates, Angew. Chem., Int. Ed., 2013, 52, 11158-11162.
- 34 V. Sh. Saberov, D. A. Evans, N. I. Korotkikh, A. H. Cowley, T. M. Pekhtereva, A. F. Popov and O. P. Shvaika, Exceptionally efficient catalytic hydrodechlorination of persistent organic pollutants: application of new sterically shielded palladium carbene complexes, Dalton Trans., 2014, 43, 18117-18122.

- 35 M. Hans, J. Lorkowski, A. Demonceau and L. Delaude, Efficient synthetic protocols for the preparation of common N-heterocyclic carbene precursors, Beilstein J. Org. Chem., 2015, 11, 2318-2325.
- 36 R. Saravanakumar, V. Ramkumar and S. Sankararaman, Synthesis and Structure of 1,4-Diphenyl-3-methyl-1,2,3triazol-5-ylidene Palladium Complexes and Application in Catalytic Hydroarylation of Alkynes, Organometallics, 2011, 30, 1689-1694.
- 37 D. Canseco-Gonzalez, A. Gniewek, M. Szulmanowicz, H. Müller-Bunz, A. M. Trzeciak and M. Albrecht, PEPPSI-Type Palladium Complexes Containing Basic 1,2,3-Triazolylidene Ligands and Their Role in Suzuki-Miyaura Catalysis, Chem. - Eur. J., 2012, 18, 6055-6062.
- 38 A. Guerrero-Corella, A. M. Martinez-Gualda, F. Ahmadi, E. Ming, A. Fraile and J. Alemán, Thiol-ene/oxidation tandem reaction under visible light photocatalysis: synthesis of alkyl sulfoxides, Chem. Commun., 2017, 53, 10463-10466.