ChemComm

Accepted Manuscript



This is an *Accepted Manuscript*, which has been through the Royal Society of Chemistry peer review process and has been accepted for publication.

Accepted Manuscripts are published online shortly after acceptance, before technical editing, formatting and proof reading. Using this free service, authors can make their results available to the community, in citable form, before we publish the edited article. We will replace this Accepted Manuscript with the edited and formatted Advance Article as soon as it is available.

You can find more information about *Accepted Manuscripts* in the **Information for Authors**.

Please note that technical editing may introduce minor changes to the text and/or graphics, which may alter content. The journal's standard <u>Terms & Conditions</u> and the <u>Ethical guidelines</u> still apply. In no event shall the Royal Society of Chemistry be held responsible for any errors or omissions in this *Accepted Manuscript* or any consequences arising from the use of any information it contains.



www.rsc.org/chemcomm

ChemComm

Cite this: DOI: 10.1039/c0xx00000x

www.rsc.org/xxxxxx

ARTICLE TYPE

Oxidative Coupling of Methylamine with Aminyl Radical: Direct Amidation Catalyzed by I₂/TBHP with HCl

Lingfeng Gao, Haoming Tang and Zhiyong Wang*

s Received (in XXX, XXX) Xth XXXXXXX 20XX, Accepted Xth XXXXXXXX 20XX DOI: 10.1039/b00000

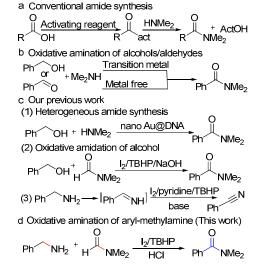
Oxidative coupling of methylamines with aminyl radical to construct amides was developed by virtue of I_2 /TBHP catalyst under acidic condition via the two cleavages of the sp³ C-N

¹⁰ bond of aryl-methylamines and the sp² C-N bond of Nsubstituted formamides respectively. This transition-metalfree protocol provides a novel synthetic tool for the construction of N-substituted amide and a series of arylamides can be easily obtained with good yields.

¹⁵ Amides are prevalent structural units that are found in biologically relevant molecules, such as proteins, natural products, pharmaceuticals, and functional materials.¹ As a result, the construction of amides bond has attracted ²⁰ considerable attention and a series of efficient methods have been developed.^{2,3} The traditional synthetic approach is the coupling of carboxylic acid with an amine via various activating reagents of carboxylic acid. Usually, a stoichiometric amount of activating reagents lead to low atom

- ²⁵ efficiency and great environmental pollution (Scheme 1, a).^{2a} Other alternatives, such as the hydration of nitriles,⁴ rearrangement of oximes,⁵ and acylation of amines,⁶ the crosscoupling of formamides with aryl/alkyl halides,⁷ the modified staudinger reaction,⁸ carbonylation of alkenes or alkynes,⁹
- ³⁰ have also proven to be efficient methods for the construction of the amide bond. In recent years, with the aim to construct an amide bond with a clean atom-economical manner, transition metal (Ru, Rh, Pd, Au and Cu) catalyzed oxidative coupling between alcohols/aldehydes and amines also
- ³⁵ provided elegant and direct access to amides.¹⁰ Moreover, there are some new developments of metal-free oxidative coupling between alcohols/aldehydes and various amines sources (Scheme 1b).¹¹

With the aim to construct an amide bond in a clean ⁴⁰ synthetic method, our group has developed two new protocols for the direct synthesis of benzamide from alcohol by using a Au/DNA nanohybrid catalyst (Scheme 1, c, (1)) and I₂/TBHP (tert-butyl hydroperoxide)/NaOH respectively (Scheme 1, c, (2)).^{10f,11c} On the other hand, very recently, our group reported ⁴⁵ a novel protocol for cyanobenzene via an oxidation of arylmethylamine by using I₂-TBHP-pyridine catalyst (Scheme 1, c, (3)).^{12a} Herein, as a logical extension of our two direct syntheses of benzamides, and encouraged by our previous work on I₂/TBHP catalysis,¹² we developed a metal-free ⁵⁰ oxidative coupling of aryl-methylamine with N-substituted formamide with good to excellent yield under mild condition. To the best of our knowledge, this is the first example of direct amidation via oxidative coupling of arylmethylamine with N-substituted formamides in one step.



Scheme 1 Typical pathways for the N,N-dimethyl-substituted amide synthesis.

Based on the reaction condition of our previous amidation of alcohol with N-substituted formamides (Scheme 1, c), initially, ⁶⁰ we focused in the I₂/TBHP/base catalyzed amidation of benzylamine (**1a**) with DMF.^{11c} A series of bases including inorganic base such as NaOH, KOH, LiOH·H₂O, K₂CO₃ and organic base such as pyridine and Et₃N were examined in the reaction. However, all of the attempts only got a trace amount ⁶⁵ of benzamide (**3aa**) (Table S1, entries 1-6). In the absence of any base, unexpectedly, the corresponding amide **3aa** was obtained in 38% yield when benzylamine was treated with DMF. This indicated that the base played a negative effect in this transformation. Therefore a variety of acids instead of ⁷⁰ base were added to the reaction mixture. For instance, HCl, HNO₃ and H₂SO₄ were added to the reaction respectively (Table S1, entries 8, 12, 13). As we expected, the reaction

13).

yield was increased up to 54% when 0.5mL of HCl (36 wt.% aqueous solution) were added into the reaction mixture. (Table S1, entry 8). Afterwards, different acids, such as HNO₃ and H_2SO_4 , were screened in this reaction. However, the ^s addition of other acids did not give a higher yield. This indicated that HCl was the best acid for this transformation. The optimization of the HCl addition showed that the 0.1 mL of HCl is the best addition amount in our reaction scale. Subsquently, the ratio of I₂ /TBHP /HCl was investigated, as

- ¹⁰ shown in Table S2. The reaction gave the highest yield when 0.1 mL HCl was added to the reaction mixture in the presence of 25 mol% iodine and 4 equiv. of TBHP (Table S1, entry 12). More addition of HCl resulted in the decrease of the yield, perhaps due to the partial decomposition of amide. It was
- ¹⁵ noted that other oxidants, such as $K_2S_2O_8$, H_2O_2 , DTBP (ditertbutyl peroxide) m-CPBA and DDQ, were also employed in the reaction. No any improvement of this reaction was observed regardless of the addition of inorganic or organic oxidants, The experimental results indicated that only TBHP
- ²⁰ gave the highest reaction yield (Table S1, entries 15-19). Finally, the reaction temperature was also optimized. Enhancing the reaction temperature can promote the reaction while the reaction temperature beyond 80 °C would incur a lower yield due to the partial formation of benzoic acid from ²⁵ benzaldehyde. Therefore the optimal reaction temperature was
- 80 °C.

Table 1.	Synthesis of amides fr	om various benzylamines and DMF ^a
----------	------------------------	--

-			
R¹ [^] NH₂	0 + H [⊥] NMe ₂ <u>I₂</u> /		O ↓ NMe₂
1a-1m	2a -	80°C	3aa-3ma
Entry	R ¹	Product	Yield/% ^b
1	C ₆ H ₅	3aa	82
2	3-CH ₃ C ₆ H ₅	3ba	72
3	4-CH ₃ C ₆ H ₅	3ca	85
4	2-CH3OC6H5	3da	65
5	$4-CH_3OC_6H_5$	3ea	77
6	4-CF ₃ C ₆ H ₅	3fa	73
7	4-FC ₆ H ₅	3ga	82
8	4-CIC ₆ H ₅	3ha	75
9	2-BrC ₆ H ₅	3ia	66
10	1-naphthaly	3ja	71
11	2-furyl	3ka	62
12	2-pyridyl	3la	65
13	2-thienyl	3ma	58

Reaction conditions: (a) benzylamine (107.1mg, 1 mmol), DMF (1 mL), 30 I₂ (63.5 mg, 0.25 mmol), TBHP (360 mg, 4 eqiv., 70% cyclohexane solution), at 80 °C for 18 h. (b) isolated yield.

After the optimization, the best reaction condition was established as blow: I_2 (25 mol%) as the catalyst, TBHP (4 equivalents, 70% cyclohexane solution) as the oxidant, DMF ³⁵ (lmL) as both the nitrogen source and the solvent, concentrated HCl (0.1 mL) as the additive and the reaction being carried out at 80 °C for 18 h (Table 1). With the optimal reaction condition in hand, the generality of this direct amidation of aryl-methylamine was investigated as shown in

⁴⁰ Table 1. The reaction proceeded smoothly with different substrates to transform a wide range of N,N-dimethylsubstituted amides in moderate to good yields. It was found

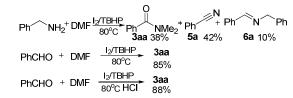
that electronic properties of benzylamines had little influence on the reaction (Table 1). For instance, either electron-45 donating substituted (Table 1, entries 2, 3, 5) or electronwithdrawing substituted benzylamines (Table 1, entries 6-8) afforded amides with good to excellent yields. In contrast, the steric effects of substituents had a great influence on the reaction. The reaction proceeded efficiently when meta- and 50 para-substituted benzylamines were employed (Table 1, entries 2, 3, 5, 6, 7, 8). However, ortho-substituent had a negative effect on the transformation, which resulted in the lower yields (Table 1, entries 4 and 9). It is worth noting that halo-substituted benzylamines were well tolerated and the ⁵⁵ halo-substituents survive the raction (Table 1, entries 7, 8, 9). This provided the chance for further transformations to various molecules. On the other hand, the phenyl group in the benzylamine can be replaced by other aryl group. For example, when the phenyl group was replaced by a naphthyl group, the 60 corresponding amide **3ma** can be obtained in 71% yield (Table 1, entry 10). Similarly, heteroaryl methylamine can be the reaction substrates in this reaction to afford the corresponding product with good yields (Table 1, entries 11-

65	Table 2. Reactions	of benzylamin	e with N-substituted	formamides.

Ph 1a	NH₂+H NR 2a	¹ R ² ^{I₂/}	TBHP/HCI 80 °C PI	0 → NR ¹ R ² 3an-3ar
Entry	R ¹	R ²	Product	Yield/% ^b
1	Et	Et	3an	75
2	CH ₃	н	3ao	63
3	Ph	н	3ap	72
4	piperidine	-	3aq	65
5	morpholine	_	3ar	58

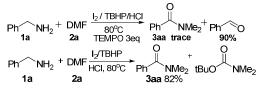
(a) benzylamine (107.1mg, 1 mmol), N-substituted formamides (1 mL), I_2 (63.5 mg, 0.25 mmol), TBHP (360 mg, 4eqiv., 70% cyclohexane solution), at 80 °C for 18 h. (b) Isolated yield.

further establish the general utility of this 70 To transformation, we examined the scope of N-substituted formamides. As shown in Table 2, when other N-substituted formamides were employed, the corresponding amides were also obtained in moderate to good yields. For example, N,N-75 diethyl-formamides with 1a could give corresponding N,Ndiethyl-benzamide 3an in 75% yield. More importantly, the challenging substrate N-methylformamide and N-phenyl formamide worked well in the reaction to give the product 3ao and **3ap** in a yield of 63% and 72% respectively (Table 2, so entries 2 and 3) Also, the piperidine benzylamide and morpholine benzylamide can be easily obtained by virtue of this preparation with good yields (Table 2, entries 4 and 5). Normally they are very important intermediates in drug synthesis.



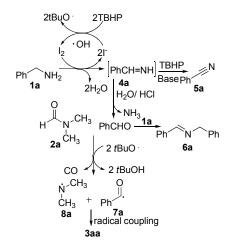
Scheme 2. Control experiments for the reaction mechanism.

Next, we investigated the mechanism of the reaction. Firstly, we wanted to figure out the function of additive HCl. When benzylamine was treated with DMF in the absence of HCl, only 38% amide **3aa** was obtained. Nevertheless, the amide **5 3aa** was achieved in a yield of 85% when benzaldehyde was treated with DMF in the absence of HCl(Scheme 2). Under the standard condition, in contrast, benzaldehyde substrate can give the amide **3aa** in a yield of 88%. This indicates that the HCl played an important role in the oxidation of the ¹⁰ methylamine rather than in the amidation step.



Scheme 3. Control experiments for the reaction mechanism.

When 3 equivalents of 2,2,6,6-Tetramethylpiperidine-1-oxyl (TEMPO) was added, only a trace amount of amide **3aa** was ¹⁵ detected while benzaldehyde was obtaind with 90% yield (Scheme 3). On the other hand, under the standard reaction condition, *tert*-butyl-N,N-dimethylcarbamate was detected on GC-MS, as shown in Figure S4. This indicated that the TBHP produced a radical to initiate the reaction via a cleavage of O-²⁰ O bond.



Scheme 4. A proposed mechanism accounting for the formation of **3aa**.

On the basis of the control experiments and previous ²⁵ studies, ^{11d,12a} a possible reaction mechanism was proposed as shown in Scheme 4. Initially, benzylamine (**1a**) is oxidized to phenylmethanimine (**4a**) under catalysis of I₂/TBHP.^{13,14} Then, I⁻ is oxidized to I₂ by *tert*-butyl hydroperoxide to realize the catalytic cycle. The imine **4a** is hydrolyzed into benzaldehyde ³⁰ catalyzed by HCl. Under the base condition or in the absence of HCl, the imine **4a** can be transformed into cyanobenzene **5**

- See Figure S2) and N-benzyl imine **6a** (See Figure S1). Simultaneously, the *tert*-butoxyl radical traps the H of benzaldehyde to form the benzoyl radical **7a**.^{11c,15} Meanwhile,
- ³⁵ the aminyl radical **8a** is generated from DMF with the assistance of the generated *tert*-butoxyl radical,¹⁶ subsequent cross-coupling of the benzoyl radical **7a** with the aminyl radical **8a** leads to formation of the corresponding amide **3aa**.

In conclusion, the first oxidative coupling of aryl-⁴⁰ methylamines and N-substituted formamides has been developed. The reaction was catalyzed by I₂/ TBHP via the two cleavage of the sp³ C-N bond of aryl-methylamines and the sp² C-N bond of N-substituted formamides. This transition-metal-free protocol provides a novel synthetic tool ⁴⁵ for the construction of N-substituted amide, especially N,Ndimethyl-substituted amides. Further studies to clearly understand the mechanism are ongoing in our laboratory. We are grateful to National Nature Science Foundation of China (2127222, 91213303, 21172205, J1030412). ⁵⁰ Notes and references

Hefei National Laboratory for Physical Sciences at Microscale, CAS Key Laboratory of Soft Matter Chemistry & Collaborative Innovation Center of Suzhou Nano Science and Technology, University of Science and Technology of China, Hefei, 230026, P. R. China. Fax: (+86) 551-6360-

55 3185; E-mail: zwang3@ustc.edu.cn.

† Electronic Supplementary Information (ESI) available: Experimental Details, characterization of catalysts and characterization of products. See DOI: 10.1039/b000000x/

- (a) J. M. Humphrey, A. R. Chamberlin, *Chem. Rev.*, 1997, 97, 2243-2266; (b) J. S. Carey, D. Laffan, C. Thomson, M. T. Williams, *Org. Biomol. Chem.*, 2006, 4, 2337-2347; (c) A. Sood, R. Panchagnula, *Chem. Rev.*, 2001, 101, 3275-3304; (d) T. Cupido, J. T. Puche, J. Spengler, F. Albericio, *Curr. Opin. Drug Discovery Dev.*, 2007, 10, 768-783; (e) M. A. Mintzer, E. E. Simanek, *Chem. Rev.*, 2009, 109, 259-302.
- 2 (a) R. M. Al-Zoubi, O. Marion, D. G. Hall, Angew. Chem., 2008, 120, 2918-2921; Angew. Chem. Int. Ed., 2008, 47, 2876-2879; (b) E. Valeur and M. Bradley, Chem. Soc. Rev., 2009, 38, 606-631; (c) C. L. Allen and J. M. J. Williams, Chem. Soc. Rev., 2011, 40, 3405-3415; (d) C. L. Allen, A. R. Chhatwal, J. M. J. Williams, Chem. Commun., 2012, 48, 666-668.
- (a) T. Naota, S. Murahashi, *Synlett.*, 1991, 693-694; (b) P. E. Dawson, T. W. Muir, I. Clark-Lewis, S. B. Kent, *Science*, 1994, 266, 776-779; (c) N. Shangguan, S. Katukojvala, R. Greenerg, L. J.
- Williams, J. Am. Chem. Soc., 2003, 125, 7754-7755; (d) C. Gunanathan, Y. B. David, D. Milstein, Science, 2007, 317, 790-792;
 (e) T. Zweifel, J. V. Naubron, H. Grützmacher, Angew. Chem., 2009, 121, 567-571; Angew. Chem. Int. Ed., 2009, 48, 559-563; (f) K. Yamaguchi, H. Kobayashi, T. Oishi, N. Mizuno, Angew. Chem., 2012, 124, 559 562; Angew. Chem. Int. Ed., 2012, 51, 544-547.
- 4 (a) S. -I. Murahashi, T. Naota, E. Saito, J. Am. Chem. Soc., 1986, 108, 7846-7847; (b) T. Ghaffar, A. W. Parkins, Tetrahedron Lett., 1995, 36, 8657-8660; (c) C. L. Allen, A. A. Lapkin, J. M. J. Williams, Tetrahedron Lett., 2009, 50, 4262-4264.
- 85 5 (a) S. Park, Y. Choi, H. Han, S. H. Yang, S. Chang, *Chem. Commun.*, 2003, 1936-1937; (b) N. A. Owston, A. J. Parker, J. M. J. Williams, *Org. Lett.*, 2007, **9**, 73-75; (c) N. A. Owston, A. J. Parker, J. M. J. Williams, *Org. Lett.*, 2007, **9**, 3599-3601.
- 6 (a) W. J. Yoo, C. J. Li, J. Am. Chem. Soc., 2006, 128, 13064-13065;
 (b) K. E. Kovi, C. Wolf, Org. Lett., 2007, 9, 3429-3432; (c) S. Seo, T. J. Marks, Org. Lett., 2008, 10, 317-319; (d) C. Zhang, Z. Xu, L. Zhang, N. Jiao, Angew. Chem., 2011, 123, 11284-11288; Angew. Chem. Int. Ed., 2011, 50, 11088-11092; (e) J. W. W. Chang, P. W. H. Chan, Angew. Chem., 2008, 120, 1154-1156; Angew. Chem. Int. Ed., 2008, 47, 1138-1140; (f) S. Kuwano, S. Harada, R. Oriez, K.
- *Ea.*, 2008, 47, 1135-1140; (1) S. Kuwano, S. Harada, K. Oriez, K. Yamada, *Chem. Commun.*, 2012, 48, 145-147.
 (a) R. F. Cunico, B. C. Maity, *Org. Lett.*, 2002, 4, 4357-4360; (b) R.
- (a) K. F. Cunico, B. C. Maity, Org. Lett., 2002, 4, 4537-4500, (b) K.
 Cunico, B. C. Maity, Org. Lett., 2003, 5, 4947-4950; (c) J. H. Ju, M.
 Jeong, J. Moon, H. M. Jung, Lee, Org. Lett., 2007, 9, 4615-4618.
- (a) E. Saxon, C. R. Bertozzi, *Science*, 2000, 287, 2007-2010; (b) B.
 L. Nilsson, L. L. Kiessling, R. T. Raines, *Org. Lett.*, 2000, 2, 1939-1941; (c) F. Damkaci, P. DeShong, *J. Am. Chem. Soc.*, 2003, 125, 4408-4409.
 - 9 (a) A. Yamamoto, Y. Kayaki, K. Nagayama, I. Shimizu, Synlett.,

2000, 925-937; (b) Y. Uenoyama, T. Fukuyama, O. Nobuta, H. Matsubara, I. Ryu, *Angew. Chem.*, 2005, **117**, 1099-1102; *Angew. Chem. Int. Ed.*, 2005, **44**, 1075-1078; (c) S. H. Cho, E. J. Yoo, I. Bae, S. Chang, *J. Am. Chem. Soc.*, 2005, **127**, 16046-16047; (d) T.

- ⁵ Fujihara, Y. Katafuchi, T. Iwai, J. Terao, Y. Tsuji, *J. Am. Chem. Soc.*, 2010, **132**, 2094-2098; (e) W. Wei, X. Y. Hu, X. W. Yan, Q. Zhang, M. Cheng, J. X. Ji, *Chem. Commun.*, 2012, **48**, 305-307.
- 10 Transition metal (Ru, Rh, Pd, Au and Cu) catalyzed oxidative coupling between alcohols/ aldehydes and amines, see: Ru: (a) N. A.
- Owston, A. J. Parker, and J. M. J. Williams, Org. Lett., 2007, 9, 3599-3601; (b) L. U. Nordstrøm, H. Vogt, R. Madsen, J. Am. Chem. Soc., 2008, 130, 17672-17673; (c) Z. Q. Fu, J. B. Lee, B. J. Kang, and S. H. Hong, Org. Lett., 2012, 23, 6028-6031; Rh: (d) K. Fujita, Y. Takahashi, M. Owaki, K. Yamamoto, R. Yamaguchi, Org. Lett.,
- 2004, 6, 2785-2788; (e) Y. Zhang, C. Chen., S. C. Ghosh, Y. Li, S. H. Hong, *Organometallics*, 2010, 29, 1374-1378; Au: (f) Y. Wang, D. P. Zhu, L. Tang, S. J. Wang, Z. Y. Wang, *Angew. Chem. Int. Ed.*, 2011, 50, 8917-8921; Cu: (g) S. H. Cho, E. J. Yoo, I. Bae, and S. Chang, *J. Am. Chem. Soc.*, 2005, 127, 16046-16047; Pd: (h) K. Hosoi, K. Nozaki, and T. Hiyama, *Org. Lett.*, 2002, 4, 2849-2851.
- (a) W. J. Yoo, C. J. Li, J. Am. Chem. Soc., 2006, **128**, 13064 13065;
 (b) Z. J. Liu, J. Zhang, S. L. Chen, E. B. Shi, Y. Xu and X. B. Wan, Angew. Chem. Int. Ed., 2012, **51**, 3231- 3235;
 (c) K. Xu, Y. B. Hu, S. Zhang, Z. G. Zha and Z. Y. Wang, Chem. Eur. J., 2012, **18**, 9793- 9797.
- (a) J. T. Zhang, Z. T. Wang, Y. Wang, C. F. Wan, X. Q. Zheng and Z. Y. Wang, *Green Chem.*, 2009, **11**, 1973-1978; (b) Y. Z. Yan, Z. Y. Wang, *Chem. Commun.*, 2011, **47**, 9513-9515; (c) Y. Z. Yan, Y. H. Zhang, C. T. Feng, Z. G. Zha, Z. Y. Wang, *Angew. Chem. Int. Ed.*, 2012, **51**, 8077-8081.
- 35 McLaughlin, G. Chiou, H. Choi, S. H. El-Khalafy and M. P. Doyle, J. Org. Chem., 2011, 76, 2585-2593.
- 14 For reviews of iodine-mediated catalytic cycles, see: (a) P. T. Parvatkar, P. S. Parameswaran, S. G. Tilve, *Chem. Eur. J.*, 2012, **18**, 5460-5489; for examples of hypervalent-iodine catalysis, see: (b) S.
- 40 H. Cho, J. Yoon, S. Chang, J. Am. Chem. Soc., 2011, 133, 5996-6005; (c) H. J. Kim, J. Kim, S. H. Cho, S. Chang, J. Am. Chem. Soc., 2011, 133, 16382-16385.
- 15 For examples of the generation of acyl radicals from aldehydes, see: (a) G. A. DiLabio, K. U. Ingold, M. D. Roydhouse, J. C. Walton,
- Org. Lett., 2004, 6, 4319-4322; (b) M. Conte, H. Miyamura, S. Kobayashi, V. Chechik, Chem. Commun., 2010, 46, 145-147; (c) W. Wei, C. Zhang, Y. Xu, X. B. Wan, Chem. Commun., 2011, 47, 10827-10829; (d) W. P. Liu, Y. M. Li, K. S. Liu, Z. P. Li, J. Am. Chem. Soc., 2011, 133, 10756-10759.
- ⁵⁰ 16 For examples of the applications of N-centered radicals, see: (a) J. H. Horner, O. M. Musa, A. Bouvier, M. Newcomb, *J. Am. Chem. Soc.*, 1998, **120**, 7738-7748; (b) J. C. Walton, A. Studer, *Acc. Chem. Res.*, 2005, **38**, 794-802; (c) J. Guin, C. Muck-Lichtenfeld, S. Grimme, A. Studer, *J. Am. Chem. Soc.*, 2007, **129**, 4498-4503; (d) J. Guin, R.
- 55 Fröhlich, A. Studer, Angew. Chem., 2008, **120**, 791-794; Angew. Chem. Int. Ed., 2008, **47**, 779-782; (e) C. M. Chou, J. Guin, Chem. Asian J., 2011, **6**, 1197-1209.