
ChemComm

Accepted Manuscript



This is an *Accepted Manuscript*, which has been through the Royal Society of Chemistry peer review process and has been accepted for publication.

Accepted Manuscripts are published online shortly after acceptance, before technical editing, formatting and proof reading. Using this free service, authors can make their results available to the community, in citable form, before we publish the edited article. We will replace this Accepted Manuscript with the edited and formatted Advance Article as soon as it is available.

You can find more information about *Accepted Manuscripts* in the **Information for Authors**.

Please note that technical editing may introduce minor changes to the text and/or graphics, which may alter content. The journal's standard <u>Terms & Conditions</u> and the <u>Ethical guidelines</u> still apply. In no event shall the Royal Society of Chemistry be held responsible for any errors or omissions in this *Accepted Manuscript* or any consequences arising from the use of any information it contains.



Journal Name

RSCPublishing

COMMUNICATION

Cite this: DOI: 10.1039/x0xx00000x

Unprecedented directed lateral lithiations of tertiary carbons on NHC platforms†

Received ooth January 2012, Accepted ooth January 2012

DOI: 10.1039/x0xx00000x

www.rsc.ora/

Andreas A. Danopoulos,*** Pierre Braunstein,** Elixabete Rezabal* and Gilles Frison**

Unexpected and unprecedented directed remote lateral lithiation at one CH(CH₃)₂ of the 3-(2,6-di-isopropylphenyl) wingtip took place upon the reaction of functionalised N-heterocyclic carbene-type molecules with excess of LiCH₂SiMe₃, leading to dilithiated dianionic 4-amido-N-heterocyclic carbenes. DFT calculations show that the nature of the isolated species are under thermodynamic control.

Organolithium species, formed by the reaction of a lithiating reagent (e.g. alkyl Li) with C-H bonds of a (hetero)aromatic ring that is substituted by a directing group G, are at the core of a powerful synthetic methodology for the selective functionalisation of aromatics by metalation/lithiation. ¹⁻³ G can direct deprotonationmetalation at various types of C-H bonds (as summarised in Scheme 1), most importantly adjacent aromatic C-H bonds (orthometalation), benzylic C-H bonds of an alkyl substituent ortho- to G (lateral, exocyclic metalations) and exocyclic C-H bonds at remote positions, including C-H bonds at neighbouring aromatic rings. The regioselectivity of lithiation, dictated by the competition of *ortho-vs*. lateral- and ortho- vs. remote-lithiation is dependent on many factors, e.g. the nature of alkyl Li, temperature, solvents, co-ligands etc.4 The role of polymetallic aggregates on the regioselectivity control in directed metalations has been reviewed,⁵ while superbasic reagents produce mixtures of metalated products after long reaction times. 6 Directed remote lateral benzylic deprotonation leading to isolable carbanionic lithium complexes is unknown.

The derivatisation of imidazole-type NHC molecules *via* direct metalation followed by quenching with electrophiles is attracting current interest since the report on lithiation of IPr (IPr = N,N'-bis-di*iso*propylphenyl-imidazol-2-ylidene) at the C4 by *n*-BuLi⁷ and the related direct zincation by alkali metal mediated zincation.⁸ Backbone metalation of the imidazole C4 in amido-functionalised NHC complexes of lanthanides by potassium reagents leading to heterometallic potassium lanthanide aggregates was also reported.⁹

Herein, we report unprecedented directed remote lateral lithiation at one $o\text{-}CH(\text{CH}_3)_2$ of a DiPP wingtip in NHC-type molecules. The reactions are fast and quantitative in THF at room temperature, which is to be contrasted to the widely known

disfavored lateral lithiation at alkyl-substituted benzylic positions, ascribable to steric and electronic reasons. The only examples of lateral benzylic lithiation of *o-i*Pr to form *tert*. carbanions have recently been reported. ^{10, 11}

Scheme 1. Directed lithiations (top) and directed remote lithiations (bottom) at aromatic rings.

Reaction of the tautomeric mixture of 4-amido-imidazoliums ($\mathbf{1}^{Cy}$) and 4-amino-carbenes ($\mathbf{2}^{Cy}$) (for $\mathbf{1}^{Cy} \rightleftharpoons \mathbf{2}^{Cy}$, $K_{RT} \cong 0.33$)¹² in THF with 2 equiv. Me₃SiCH₂Li gave $\mathbf{3}^{Cy}$ (Scheme 2(*i*) and Fig. 1A), after crystallisation from THF/pentane, that features the monomeric, overall *dianionic* NHC ligand co-ordinated to two Li ions: one bound to N_{exo} (crystallographic Li2) and the second (crystallographic Li1) bound to the CMe₂ of a tertiary carbanion (henceforth Li atoms bound to CMe₂ are denoted as Li*); in $\mathbf{3}^{Cy}$, Li* is also bound to the C_{NHC} .‡ The coordination of both Li atoms is completed by THF coligands. Remarkably, and in contrast to the NHC ring metalation examples cited above, ^{7,8} the second equivalent of Me₃SiCH₂Li did not metalate the remaining endocyclic C-H but rather the remote lateral $CH(CH_3)_2$ of the DiPP ring.

The angles at Li1 are affected by the formation of the chelate ring (i.e. short Li1- $C_{\rm NHC}$ and unequal angles at $C_{\rm NHC}$). The planarity at the $N_{\rm exo}$ is consistent with an amido functionality bound to Li2, which also interacts with the $C_{\rm ipso}$ of the metalated ring (ca. 3.028 Å). With the aim to replace a Li cation with Me₃Si, 1 equiv. Me₃SiCl was added to a solution of $3^{\rm Cy}$ in ether. Instead, recrystallisation from pentane at -40 °C gave $4^{\rm Cy}$ (Scheme 2(ii) and Fig. 1B).‡ $4^{\rm Cy}$ adopts in the solid state a dimeric structure with bridging Li1 and

ChemComm Page 2 of 3

Li3 bound to the C_{NHC} and interacting with the π -electrons of the metalated rings; no THF co-ligand is bound to Li1/Li3 atoms (see ESI). In contrast to 3^{Cy} , the Li* (Li2/Li4) is now bound to the N_{exo} , resulting in a 'zwitterionic-type' electronic arrangement, with the anionic locus around the N_{exo} -Li*-CMe₂ moiety and the cationic locus centered at Li1/Li3.

COMMUNICATION

$$\begin{array}{c} R \\ R \\ N \end{array} \begin{array}{c} R \\ N \end{array}$$

Scheme 2. Reagents and conditions: (i) 2 equiv. Me₃SiCH₂Li, THF, RT, 83% yield, crystals from THF/pentane; (ii) 1 equiv. Me₃SiCl, ether, RT, 64-74% yield, crystals from pentane; (iii) 2 equiv. Me₃SiCH₂Li, THF, RT, 77% yield, crystals from THF.‡

Dimer 4^{Cy} can be viewed as a contact ion pair lithium lithiate. ¹³ Although the details have not yet been elucidated, it appears that Me₃SiCl and/or Et₂O trigger partial THF dissociation which in turn leads to reorganisation of the lithiated species.

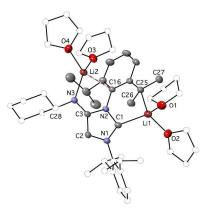


Figure 1A. The structure of 3^{Cy} that features the monomeric, overall *dianionic* NHC ligand co-ordinated to two Li ions.‡

Whereas C_{NHC} -bound Li* was observed in $\mathbf{3}^{Cy}$, lithiation of $(\mathbf{1}^{t-Bu-Ph} \succeq \mathbf{2}^{t-Bu-Ph})$, $(K_{RT} = 0)$, resulted in the dilithiated $\mathbf{5}^{t-Bu-Ph}$ with N_{exo} -bound Li* (Scheme 2(iii) and ESI).‡

Unexpectedly, in all the dilithiated species isolated, the Li- C_{NHC} distances 14 are significantly shorter than those of the Li*- C_{Me_2} . However, metrical data trends cannot be unequivocally rationalised due to the influence of differing number of coordinated ether-type co-ligands at the various Li centres. In contrast, the Li- N_{exo} bond distances show little variation falling within the range of 3-coordinate anionic N-Li distances (average 1.985 Å) and consistent with Li- N_{amido} description and planarity at N_{exo} . The structural features in the lithiated ring are also worth noting: the CCMe₂ substructure is planar (sums of angles at CCMe₂ 354.65°-358.40°) and the endocyclic C-C distances are unequal, with C- C_{Me_2} distances short (1.385(3)-1.417(3) Å), and distances of $C_{C_{Me_2}}$ to the other endocyclic C atoms significantly longer than typical aromatic bonds. This motif points to partial de-aromatisation and

contribution of a dimethyl-methylene-cyclohexadienyl form (Fig. S6 in ESI).‡ The Li* is part of a distorted lithia-cyclopropenyl ring involving the *C-C*Me₂ unit. Similar distortions were observed in the only other metalated DiPP ring reported recently. ¹⁰, ¹¹

Journal Name

Diverse types of directing groups have been studied in conjunction to C-H lithiations, including electrophilic (*e.g. sec.* and *tert.* amides -C(=O)NHR, -C(=O)NRR', esters C(=O)OR, acids C(=O)OH, imidazolines, *etc.*) or non-electrophilic (*e.g.* -OR, -NH₂, -NHR, *etc.*). ¹⁵ Insight into the nature of the directing group involved (Scheme 3) and the factors responsible for the formation of 3^{Cy} and 5^{t-Bu-Ph} was gained by DFT studies.

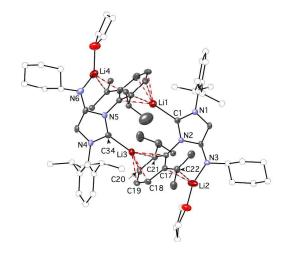


Figure 1B. The dimeric structure of 4^{Cy}.‡

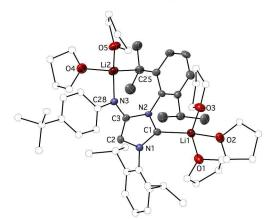


Figure 2. The structure of the dilithiated complex 5^{t-Bu-Ph}; only one disordered t-Bu and THF containing O3 and O5 are shown.‡

Scheme 3.

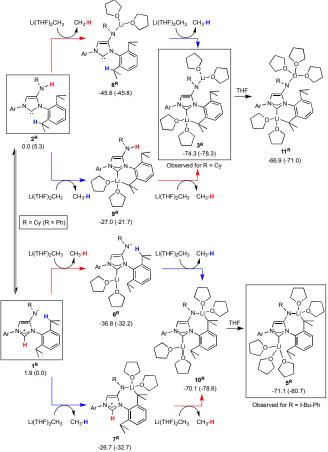
Starting from the tautomers $\mathbf{1}^R$ and $\mathbf{2}^R$ (R = Cy, ¹² Ph¹⁶), the energies of the products obtained by the sequential reaction with one and two LiCH₃(THF)₂ were computed (Scheme 4). For both substituents the most stable products from the first lithiation were the amido-carbenes $\mathbf{8}^R$, after N_{exo}-lithiation of the $\mathbf{2}^R$ tautomers. In the subsequent lithiation, for R = Cy, $\mathbf{3}^{Cy}$ (Li* bound to C_{NHC}) is the

Journal Name COMMUNICATION

ChemComm

most stable, while for $R=Ph,\, 10^{Ph}$ (Li* bound to N_{exo} and two THF molecules/Li) is slightly more stable than the 3^{Ph} analogue. Addition of one more THF ligand to the three coordinate Li of 3^R and 10^R confirms that 5^{Ph} is the most stable for R=Ph. These results agree with experimental data and suggest that the nature of products is controlled thermodynamically. Since for R=Ph, the most stable species after the first lithiation cannot be considered direct precursor (e.g. by sequential deprotonation) to the observed product, (an) equilibri(um)a along the reaction path should be established to account for the final result. This hypothesis was tested by calculating the transition state between simplified models of 3^R and 10^R . The low energy barrier between these two isomers (5.4 kcal/mol) demonstrates that, independently of the reaction pathway, the most stable isomers are accessible as products (see Fig. S8).

Page 3 of 3



Scheme 4. Reaction paths computed at the IEFPCM(THF)/M06-2X/6-31++G(d,p) level. Relatives energies in kcal/mol for R = Cy (Ph in bracket).

In contrast to the common metalation of the *o*-methyls of the mesityl wingtips in NHC complexes, metalation of -CH(CH₃)₂ of the DiPP wingtips (leading to -CH(CH₃)(CH₂M) is also very rare. ^{17,18} The unique reactivity described herein involving -CH(CH₃)₂ metalation of the DiPP wingtips opens new perspectives, in particular in view of the widespread use of this substituent in NHC chemistry. Metal catalysed functionalisation of the *i*-Pr of the DiPP to allyl or alkene complexes, *via* initial C-H metalation has also been rarely observed. ¹⁹

For comparison, when organopotassium bases in excess were reacted with the analogous tautomeric mixture of 4-amido-imidazolium and 4-amino-carbene, remote metalation did not occur and the excess of base (benzyl potassium) was incorporated into an organometallic copolymeric structure. ¹²

In conclusion, we have described unprecedented lithiation reactions of the tertiary C in CH(CH₃)₂ of the DiPP wingtip in a remote substituted amido NHC, and rationalised the observed reactivity and regioselectivity by DFT methods. The scope of the reaction, its underlining mechanism and its potential as a tool for accessing new NHC ligands and complexes is now being studied in our laboratory.

The USIAS, CNRS, Région Alsace and Communauté Urbaine de Strasbourg are thanked for the award of fellowships and a Gutenberg Excellence Chair (2010–11) to AAD. We thank the CNRS, the MESR (Paris), the UdS and the ucFRC, (www.icfrc.fr) for funding and the Service de Radiocristallographie (UdS) for the crystal structures. The computational work was performed using HPC resources from GENCI-CINES/IDRIS (Grant 2014-x2014 086894).

Notes and references

- ^a Institute for Advanced Study (USIAS), Université de Strasbourg (UdS), 4 rue Blaise Pascal, 67081 Strasbourg Cedex, France.
- ^b Laboratoire de Chimie de Coordination, Institut de Chimie (UMR 7177 CNRS), UdS, 4 rue Blaise Pascal, 67081 Strasbourg Cedex, France.
- ^c Laboratoire de Chimie Moléculaire, Ecole Polytechnique and CNRS, 91128 Palaiseau Cedex, France.
- † Warmly dedicated to Prof. D. M. P. Mingos on the occasion of his 70th birthday and for his outstanding contributions to chemistry.
- ‡ Electronic Supplementary Information (ESI) available: Experimental and X-ray crystallographic data. CCDC 1020248 ($\mathbf{3}^{\text{Cy}}$), 1020257 ($\mathbf{4}^{\text{Cy}}$), 1020254 ($\mathbf{5}^{\text{rBu-Ph}}$ ·THF). See DOI: 10.1039/c000000x/
- J. Clayden, The Chemistry of Organolithium Compounds, Wiley, Chichester, 2004.
- M. C. Whisler, S. MacNeil, V. Snieckus and P. Beak, *Angew. Chem. Int. Ed.*, 2004, 43, 2206-2225.
- D. Tilly, J. Magolan and J. Mortier, Chem. Eur. J., 2012, 18, 3804-3820
- 4 J. T. B. H. Jastrzebski, A. M. Arink, H. Kleijn, T. W. Braam, M. Lutz, A. L. Spek and G. van Koten, J. Am. Chem. Soc., 2013, 135, 13371-13378.
- 5 H. J. Reich, Chem. Rev., 2013, 113, 7130-7178.
- 6 D. Wilhelm, T. Clark, P. v. R. Schleyer, J. L. Courtneidge and A. G. Davies, J. Am. Chem. Soc., 1984, 106, 361-367.
- Y. Wang, Y. Xie, M. Y. Abraham, P. Wei, H. F. Schaefer, P. von R. Schleyer and G. H. Robinson, *J. Am. Chem. Soc.*, 2010, **132**, 14370-14372.
- 8 D. R. Armstrong, S. E. Baillie, V. L. Blair, N. G. Chabloz, J. Diez, J. Garcia-Alvarez, A. R. Kennedy, S. D. Robertson and E. Hevia, *Chem. Sci.*, 2013, 4, 4259-4266.
- 9 P. L. Arnold and S. T. Liddle, *Organometallics*, 2006, **25**, 1485-1491.
- 10 A. Campbell Smith, M. Donnard, J. Haywood, M. McPartlin, M. A. Vincent, I. H. Hillier, J. Clayden and A. E. H. Wheatley, *Chem. Eur. J.*, 2011. 17, 8078-8084.
- 11 M. A. Vincent, A. Campbell Smith, M. Donnard, P. J. Harford, J. Haywood, I. H. Hillier, J. Clayden and A. E. H. Wheatley, *Chem. Eur. J.*, 2012, 18, 11036-11045.
- 12 A. A. Danopoulos and P. Braunstein, Chem. Commun., 2014, 50, 3055-3057.
- 13 C. Eaborn, P. B. Hitchcock, J. D. Smith and A. C. Sullivan, J. Chem. Soc., Chem. Commun., 1983, 827-828; W. Clegg, M. R. J. Elsegood, L. Horsburgh, R. E. Mulvey and M. J. Ross, Chem. Ber. 1997, 130, 621-631
- 14 S. Bellemin-Laponnaz and S. Dagorne, Chem. Rev., 2014, 114, 8747-8774.
- 15 J. C. Clayden in *Tetrahedron Organic Chemistry Series*, ed. J. C. Clayden, Elsevier, 2002, vol. Volume 23, pp. 9-109.
- 16 In the calculations, Ph is used as a model of the 4-t-Bu- C_6H_4 group.
- 17 C. Y. Tang, W. Smith, A. L. Thompson, D. Vidovic and S. Aldridge, Angew. Chem., Int. Ed., 2011, 50, 1359.
- 18 O. Rivada-Wheelaghan, B. Donnadieu, C. Maya and S. Conejero, Chem. Eur. J., 2010, 16, 10323-10326.
- 19 C. Y. Tang, W. Smith, D. Vidovic, A. L. Thompson, A. B. Chaplin and S. Aldridge, *Organometallics*, 2009, 28, 3059-3066.