Volume 12 Number 4 28 January 2021 Pages 1179-1570

# Chemical Science

rsc.li/chemical-science



ISSN 2041-6539



#### **EDGE ARTICLE**

Kazuya Yamaguchi, Kosuke Suzuki et al. A protecting group strategy to access stable lacunary polyoxomolybdates for introducing multinuclear metal clusters

# Chemical Science



# **EDGE ARTICLE**

View Article Online
View Journal | View Issue



Cite this: Chem. Sci., 2021, 12, 1240

dll publication charges for this article have been paid for by the Royal Society of Chemistry

Received 7th November 2020 Accepted 9th December 2020

DOI: 10.1039/d0sc06133f

rsc li/chemical-science

# A protecting group strategy to access stable lacunary polyoxomolybdates for introducing multinuclear metal clusters†

Chifeng Li,<sup>a</sup> Atsuhiro Jimbo,<sup>a</sup> Kazuya Yamaguchi (10 \*\* and Kosuke Suzuki (10 \*\* \*\* a

Although metal-containing polyoxomolybdates (molybdenum oxide clusters) exhibit outstanding catalytic properties, their precise synthetic method has not yet been developed. This is mainly because the very low stability of the multivacant lacunary polyoxomolybdates limited their use as synthetic precursors. Here, we present a "protecting group strategy" in polyoxometalate synthesis and successfully develop an efficient method for synthesising multinuclear metal-containing polyoxomolybdates using pyridine as a protecting group for unstable trivacant lacunary Keggin-type polyoxomolybdate  $[PMo_9O_{34}]^{9-}$ . Specifically, tetranuclear cubane- and planar-type manganese clusters were selectively synthesised in the polyoxomolybdates using the present method. The importance of this work is that, in addition to being the first practical way of utilizing multivacant lacunary polyoxomolybdates as precursors, this new "protecting group strategy" will make it possible to produce polyoxometalates with unexplored structures and properties.

## Introduction

Polyoxometalates (POMs) are attractive nanosized anionic metal oxide clusters that exhibit large structural diversity and have found applications in various fields including catalysis, analytical chemistry, medicine and optical materials.<sup>1,2</sup> Their properties, such as redox potentials and acidities, can be finely controlled by selecting their structures, constituent elements and oxidation states. In addition, the introduction of transition metals into POMs allows control of these properties and/or achieve synergetic properties that cannot be realised by POM skeletons alone. Among POMs, "polyoxomolybdates" (molybdenum oxide clusters) showed outstanding catalytic and electrochemical properties.3 Typically, the catalytic activities of polyoxomolybdates in oxidation reactions are superior to those of tungsten-based analogues. For example, vanadiumcontaining polyoxomolybdates exhibited higher catalytic activity for oxidative transformations of various organic compounds than their corresponding polyoxotungstates.4 The partial doping of Mo atoms into Weakley-type cobalt-containing

The controlled synthesis of multinuclear transition metalcontaining "polyoxotungstates" has been achieved using multivacant lacunary "polyoxotungstates" as inorganic ligands (or templates).6 For example, our group has developed a powerful method for the use of metastable multivacant lacunary polyoxotungstates in organic solutions. By introducing metal atoms into lacunary POMs in a controlled manner, we synthesised various metal-containing polyoxotungstates with unique catalytic, photocatalytic and magnetic properties. While considerable efforts have been made in POM synthesis, the precise synthesis of multinuclear transition metal-containing "polyoxomolybdates" has not yet been achieved. Typically, metalcontaining polyoxomolybdates have been synthesised by the one-step reaction of Mo atoms, heteroatoms (e.g. P, Si, Ge) and target metals (e.g. V) in aqueous solution (Fig. 1a).8 However, using this method, several structural isomers were formed, and it is difficult to control the position and number of introduced metals in polyoxomolybdates. Because lacunary polyoxomolybdates are extremely unstable, the reaction of multivacant lacunary polyoxomolybdates in aqueous solution typically results in an unexpected transformation into monovacant structures or fully occupied Keggin and Wells-Dawson type structures (Fig. 1b). 2e,6b,9 Therefore, the development of synthetic method for the controlled introduction of transition metals into lacunary polyoxomolybdates is undoubtedly both challenging and highly demanding.

Recently, we determined that the metastable Keggin-type trivacant lacunary phosphomolybdate can be considerably

polyoxotungstates can greatly improve their catalytic properties in water oxidation reaction.<sup>5</sup>

<sup>\*</sup>Department of Applied Chemistry, School of Engineering, The University of Tokyo, 7-3-1 Hongo, Bunkyo-ku, Tokyo 113-8656, Japan. E-mail: ksuzuki@appchem.t. u-tokyo.ac.jp; kyama@appchem.t.u-tokyo.ac.jp

<sup>&</sup>lt;sup>b</sup>Precursory Research for Embryonic Science and Technology (PRESTO), Japan Science and Technology Agency (JST), 4-1-8 Honcho, Kawaguchi, Saitama 332-0012, Japan

<sup>†</sup> Electronic supplementary information (ESI) available: Experimental details, Tables S1–S7, and Fig. S1–S6. CCDC 2041768 and 2041769. For ESI and crystallographic data in CIF or other electronic format see DOI: 10.1039/d0sc06133f

Edge Article Chemical Science

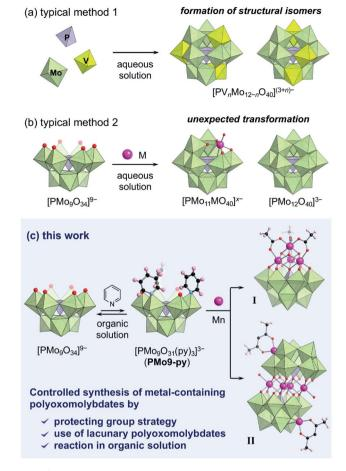


Fig. 1 Schematic diagram of the synthetic method of metal-containing polyoxomolybdates: (a) conventional one-step synthesis of phosphovanadomolybdates; (b) reaction of trivacant lacunary polyoxomolybdates and metal cations in aqueous solution. (c) This work: protecting group strategy for the selective synthesis of metal-containing polyoxomolybdates using a pyridine-protected trivacant lacunary polyoxomolybdate in organic solution.

stabilised by simply coordinating pyridine molecules at the vacant sites, and it can be isolated as  $[PMo_9O_{31}(py)_3]^{3-}$  (py = pyridyl,  $PMo9\text{-py}).^{10}$  The pyridyl groups can protect the highly reactive vacant sites and suppress the unexpected structure transformation and dimerisation of lacunary species. Notably, the introduced pyridyl groups are moderately labile; therefore, PMo9-py can be used as a precursor for the synthesis of POMorganic hybrid architectures. Based on these results, here we envisioned that PMo9-py is a promising precursor for the controlled synthesis of metal-containing polyoxomolybdates.

In this study, we present a "protecting group strategy" in POM synthesis and establish methods for the synthesis of multinuclear metal clusters using the pyridine-protected A- $\alpha$ -Keggin-type trivacant lacunary polyoxomolybdate **PMo9-py** as a precursor. By reacting **PMo9-py** with manganese species in organic solution, two types of multinuclear manganese clusters [*i.e.* tetranuclear cubane- (I) and a planar-type (II) manganese clusters] were selectively synthesised (Fig. 1c). This method fully utilised **PMo9-py** as a well-defined precursor and performed the

synthesis in organic solution, which avoided the complex equilibria in aqueous media. Pyridine molecules acted as protecting groups of unstable lacunary polyoxomolybdates for the selective introduction of multinuclear metal clusters. To our knowledge, this is the first report of a successful synthesis of multinuclear transition metal clusters using multivacant lacunary polyoxomolybdates.

#### Results and discussion

#### Synthesis of a tetranuclear cubane-type manganese cluster

First, we investigated the reaction of trivacant lacunary polyoxomolybdate  $TPP_3H_6[PMo_9O_{34}]$  (TPP = tetraphenylphospho $nium)^{10}$  and  $Mn(OAc)_3$  (OAc = acetate) in organic solution such as acetonitrile and acetone. However, owing to its low stability even in organic solution, cold-spray ionisation (CSI)-mass spectrometry revealed that the structure transformation of [PMo<sub>9</sub>O<sub>34</sub>]<sup>9-</sup> promptly proceeded to form a complex mixture including a fully occupied Keggin-type structure [PMo<sub>12</sub>O<sub>40</sub>]<sup>3-</sup>, a mononuclear manganese-containing structure [PMo<sub>11</sub>- $MnO_{39}$ <sup>4-</sup>, and other unidentified species (Fig S1a†). In contrast, when the pyridine-coordinating trivacant lacunary Keggin-type polyoxomolybdate  $[PMo_9O_{31}(py)_3]^{3-}$  (PMo9-py) and Mn(OAc)3 were reacted in a mixture of dichloromethane and acetonitrile (1/1, v/v) at 0 °C for 2 h, the CSI-mass spectrum showed a set of signals centred at m/z = 2902.9 that were assignable to  $[TPP_3H_1PMo_9O_{37}Mn_4(CH_3COO)_3]^-$  (theoretical m/ z: 2902.7, Fig. S1b†), which supported the formation of the cubane-type structure I. Additionally, brown crystals of I suitable for crystallographic analysis were obtained from the solution (see ESI† for details). The X-ray crystallographic analysis revealed that the anion structure of I was a monomeric structure that consisted of four Mn atoms, where three Mn atoms occupied the vacant sites of a [B-α-PMo<sub>9</sub>O<sub>34</sub>]<sup>9-</sup> unit, and the other Mn atom was stranded on the top of three Mn atoms (Fig. 2a, S2 and Tables S1-S3†). These Mn atoms were bridged by three acetate ligands, which formed a {Mn<sub>4</sub>O<sub>3</sub>(OAc)<sub>3</sub>} cubane-like core.11 These results showed that pyridyl ligands successfully acted as protecting groups for the unstable lacunary polyoxomolybdate and they prevented the structure transformation of lacunary polyoxomolybdate frameworks. Although cubanetype structures in Dawson- and Keggin-type polyoxotungstates as well as polyoxovanadates have been reported,12 this is the first report of cubane-type structure in polyoxomolybdates.

The bond valence sum (BVS) values of the three Mn atoms on the vacant sites were in the range of 3.03–3.05, while that of the Mn atom on the top was 4.02, which showed the mixed-valence cubane-type structure  $\{Mn^{3+}{}_{3}Mn^{4+}O_{3}(OAc)_{3}\}$  (Fig. 2c and Table S2†). The BVS values of Mo atoms (6.00-6.17) and P atom (4.95) revealed that their valences were +6 and +5, respectively. The  $Mn^{4+}$  atom was likely formed by aerobic oxidation during the reaction in air. The average distance between three  $Mn^{3+}$  atoms and  $Mn^{4+}$  atom at the top is 2.787 Å (Table S3†). Considering that the distances in previously reported cubane-type structures in polyoxotungstates were in the range of 2.801–2.837 Å,  $Mn^{4+}$  at the top of the core of I is slightly more closely positioned to the  $\{PMo_9\}$  unit (Table S6†). The electrospray ionisation (ESI)-mass

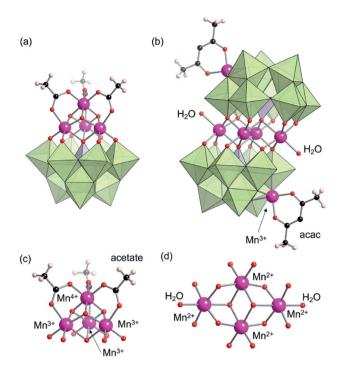


Fig. 2 Crystal structures of the anion parts of (a) I and (b) II. The bottom figures are the selected views of manganese oxide clusters of (c) I and (d) II. Magenta, black, pink and red spheres represent Mn, C, H and O atoms, respectively; light green and light purple polyhedra represent  $\{MoO_6\}$  and  $\{PO_4\}$ , respectively.

spectrum of **I** in acetonitrile showed signal sets centred at m/z=1960.257, which were assignable to [TPP<sub>6</sub>HPMo<sub>9</sub>O<sub>37</sub>Mn<sub>4</sub>(-OAc)<sub>3</sub>]<sup>2+</sup> (theoretical m/z: 1960.262, Fig. 3a). The ESI-mass spectrum indicated that the anion structure of **I** was stable and remained in solution. By combining the X-ray crystallographic analysis, ESI mass spectrum, cyclic voltammogram, TG analysis (Fig. S4a†) and elemental analysis, the formula of **I** was revealed as TPP<sub>3</sub>H<sub>2</sub>[Mn<sup>3+</sup><sub>3</sub>Mn<sup>4+</sup>O<sub>3</sub>(OAc)<sub>3</sub>(B- $\alpha$ -PMo<sub>9</sub>O<sub>34</sub>)]·(H<sub>2</sub>O)·(CH<sub>3</sub>CN).

### Synthesis of a tetranuclear planar-type manganese cluster

Besides the cubane-type structure, another important structure in multinuclear transition metal-containing POMs is the Weakley-type structure with planar-type tetranuclear cores. 1,2,13 During the formation of the structure of I, bridging acetate ligands may have prevented the further dimerisation into a Weakley-type structure. Therefore, the type of ligands of manganese precursors may be essential in controlling the structures of products. As expected, we successfully synthesised a Weakley-type structure by reacting PMo9-py and Mn(acac)<sub>2</sub> (acac = acetylacetonate) in 1,2-dichloroethane at 50 °C for 2 h (see ESI† for details). X-ray crystallographic analysis revealed that the anion structure of II consisted of six Mn atoms and two  $[B-\alpha-PMo_9O_{34}]^{9-}$  units (Fig. 2b, S3, Tables S1, S4 and S5†). Four Mn atoms in a planar configuration formed a {Mn<sub>4</sub>O<sub>14</sub>(H<sub>2</sub>O)<sub>2</sub>} core and the core was sandwiched between two [B-α-PMo<sub>9</sub>O<sub>34</sub>]<sup>9-</sup> units, which was identical to the Weakley-type structures. 14,15 Two {Mn(acac)} units capped the edge of each  $[B-\alpha-PMo_9O_{34}]^{9-}$ 

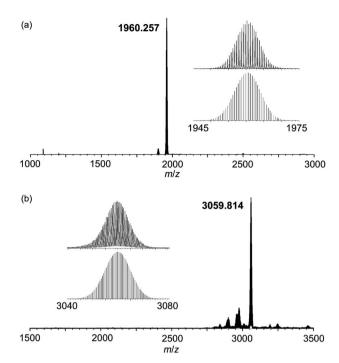


Fig. 3 Positive-ion ESI-mass spectra of (a) I and (b) II in acetonitrile. Insets: (a) spectrum in the range of m/z 1945–1975, and simulated patterns for [TPP<sub>6</sub>HPMo<sub>9</sub>O<sub>37</sub>Mn<sub>4</sub>(OAc)<sub>3</sub>]<sup>2+</sup> (m/z: 1960.262); (b) spectrum in the range of m/z 3040–3080 and simulated patterns for [TPP<sub>8</sub>{Mn(acac)}<sub>2</sub>Mn<sub>4</sub>(PMo<sub>9</sub>O<sub>34</sub>)<sub>2</sub>]<sup>2+</sup> (m/z: 3059.837).

unit. The BVS of Mo atoms (5.96-6.08) and P atoms (4.70) indicated the respective valences of +6 and +5 (Table S4†). The BVS values of sandwiched tetranuclear Mn atoms were in the range of 2.04-2.09, which indicated that the valences of sandwiched tetranuclear Mn atoms were +2, which was similar to the case in other Mn-containing Weakley-type structures. The Mn atoms in two {Mn(acac)} units showed BVS values of 3.08 (Table S4†). These results indicated that manganese atoms in the capping {Mn(acac)} units were oxidised from Mn2+ to Mn3+ during the reaction, possibly by O2 in air. This conclusion is supported by the fact that when the reaction was performed under an Ar atmosphere, the crystals with a Weakley-type structure were not obtained. The bond length of Mn2-O7 was 2.239 Å, which was slightly longer than that of other similar structures (Fig. 2c and Table S5†). According to BVS calculations, the two terminal O atoms on the sandwiched Mn atoms were aqua (H<sub>2</sub>O) ligands, judging by the BVS value of 0.28 (Fig. 2d and Table S4†). Although few Weakley-type polyoxomolybdates have been reported, all of them were synthesised by hydrothermal reactions of simple inorganic compounds; 15a,b,c thus, the use of multivacant lacunary polyoxomolybdates as precursors is unprecedented.

The ESI-mass spectrum of **II** in acetonitrile showed signal sets centred at m/z = 3059.814, which were assignable to  $[TPP_8\{Mn(acac)\}_2Mn_4(PMo_9O_{34})_2]^{2+}$  (theoretical m/z: 3059.837, Fig. 3b). Two aqua ligands on the edge of the sandwiched tetranuclear Mn core were dissociated from the POM framework under the ESI-mass measurement conditions. The ESI-mass

Edge Article Chemical Science

spectrum revealed that the anion structure of **II** was stable and remained in solution. Therefore, we investigated the electrochemical properties of **II**. The cyclic voltammogram (0.5 mM **II**, 100 mM TBAClO<sub>4</sub> in CH<sub>3</sub>CN, TBA = tetra-*n*-butylammonium, Fig. S5b†) showed three pairs of quasi-reversible peaks, with oxidation peaks observed at 0.25, 0.50 and 0.88 V *versus* Ag/Ag<sup>+</sup>, respectively. These redox pairs can be assigned to Mn<sup>2+</sup>/Mn<sup>3+</sup>, Mn<sup>2+</sup>/Mn<sup>3+</sup>, and Mn<sup>3+</sup>/Mn<sup>4+</sup> ([M(acac)]<sup>2+</sup>), respectively. By combining the X-ray crystallographic analysis, ESI-mass spectrum, cyclic voltammogram, TG analysis (Fig. S4b†) and elemental analysis, it was revealed that the formula of **II** was TPP<sub>5.5</sub>H<sub>0.5</sub>[{Mn<sup>3+</sup>(acac)}<sub>2</sub>Mn<sup>2+</sup><sub>4</sub>(H<sub>2</sub>O)<sub>2</sub>(B- $\alpha$ -PMo<sub>9</sub>O<sub>34</sub>)<sub>2</sub>]-·(C<sub>2</sub>H<sub>4</sub>Cl<sub>2</sub>)·3(H<sub>2</sub>O).

# Conclusions

In conclusion, we developed a new method of synthesising POMs by employing a "protecting group strategy" for unstable lacunary POMs. Specifically, using a pyridine-protected multivacant lacunary Keggin-type polyoxomolybdate as a precursor in organic solution, we overcame the low stability of lacunary polyoxomolybdates, which enabled the successful synthesis of two types of tetranuclear Mn clusters, i.e. cubane- (I) and planartype (II) structures. These two Mn clusters possess structures that are similar to the previously reported structures on polyoxotungstates, which exhibited high catalytic activity in water oxidation or single-molecule magnetic properties. 10,11 The synthetic method developed in this report represents the first practical way of utilising multivacant lacunary polyoxomolybdates as precursors. We believe that this new synthesis method will take POM synthesis to the next stage to produce POMs with unexplored structures and properties.

## Conflicts of interest

There are no conflicts to declare.

# Acknowledgements

We gratefully acknowledge financial support from JST PRESTO Grant Number JPMJPR18T7, JST CREST Grant Number JPMJCR17P4. JSPS KAKENHI Grant Numbers 20H02749, 20H04659 and the JSPS Core-to-Core program.

# Notes and references

1 (a) M. T. Pope, Heteropoly and Isopoly Oxometalates, Springer, Berlin, 1983; (b) C. L. Hill and C. M. Prosser-McCartha, Coord. Chem. Rev., 1995, 143, 407; (c) C. L. Hill in Comprehensive Coordination Chemistry II, ed. J. A. McCleverty and T. J. Meyer, Elsevier Pergamon, Amsterdam, 2004, vol. 4, p. 679; (d) H. N. Miras, J. Yan, D.-L. Long and L. Cronin, Chem. Soc. Rev., 2012, 41, 7403; (e) O. Oms, A. Dolbecq and P. Mialane, Chem. Soc. Rev., 2012, 41, 7497; (f) Advances in Inorganic Chemistry, ed. R. van Eldik and L. Cronin, Elsevier Academic Press,

- Amsterdam, 2017, vol. 69; (g) N. I. Gumerova and A. Rompel, *Nat. Rev. Chem.*, 2018, 2, 0112.
- 2 (a) N. Mizuno and M. Misono, Chem. Rev., 1998, 98, 199; (b) M. Sadakane and E. Steckhan, Chem. Rev., 1998, 98, 219; (c) U. Kortz, A. Müller, J. Van Slageren, J. Schnack, N. S. Dalal and M. Dressel, Coord. Chem. Rev., 2009, 253, 2315; (d) C. Streb, Dalton Trans., 2012, 41, 1651; (e) H.-J. Lv, Y. V. Geletii, C.-C. Zhao, J. W. Vickers, G.-B. Zhu, Z. Luo, J. Song, T.-Q. Lian, D. G. Musaev and C. L. Hill, Chem. Soc. Rev., 2012, 41, 7572; (f) Y. Zhou, G.-J. Chen, Z.-Y. Long and J. Wang, RSC Adv., 2014, 4, 42092; (g) S.-S. Wang and G.-Y. Yang, Chem. Rev., 2015, 115, 4893; (h) I. A. Weinstock, R. E. Schreiber and R. Neumann, Chem. Rev., 2018, 118, 2680; (i) K. Suzuki, N. Mizuno and K. Yamaguchi, ACS Catal., 2018, 8, 10809.
- 3 (a) A. M. Khenkin, G. Leitus and R. Neumann, J. Am. Chem. Soc., 2010, 132, 11446; (b) B. Nohra, H. E. Moll, L. M. R. Albelo, P. Mialane, J. Marrot, C. Mellot-Draznieks, M. O'Keeffe, R. N. Biboum, J. Lemaire, B. Keita, L. Nadjo and A. Dolbecg, *I. Am. Chem. Soc.*, 2011, **133**, 13363; (c) J.-S. Qin, D.-Y. Du, W. Guan, X.-J. Bo, Y.-F. Li, L.-P. Guo, Z.-M. Su, Y.-Y. Wang, Y.-Q. Lan and H.-C. Zhou, J. Am. Chem. Soc., 2015, 137, 7169; (d) J. Lehmann, A. Gaita-Arinno, E. Coronado and D. Loss, Nat. Nanotechnol., 2007, 2, 312; (e) V. Prabhakaran, B. L. Mehdi, J. J. Ditto, M. H. Engelhard, B.-B. Wang, K. D. D. Gunaratne, D. C. Johnson, N. D. Browning, G. E. Johnson and J. Laskin, Nat. Commun., 2016, 7, 11399; (f) N. Kawasaki, H. Wang, R. Nakanishi, S. Hamanaka, R. Kitaura, H. Shinohara, T. Yokoyama, H. Yoshikawa and K. Awaga, Angew. Chem., Int. Ed., 2011, 50, 3471; (g) H. Tanaka, M. Akai-Kasaya, A. TermehYousefi, L. Hong, L.-X. Fu, H. Tamukoh, D. Tanaka, T. Asai and T. Ogawa, Nat. Commun., 2018, 9, 2693; (h) Y.-R. Wang, Q. Huang, C.-T. He, Y.-F. Chen, J. Liu, F.-C. Shen and Y.-Q. Lan, Nat. Commun., 2018, 9, 4466.
- 4 (a) K. Nomiya, K. Yagishita, Y. Nemoto and T. Kamataki, J. Mol. Catal. A: Chem., 1997, 126, 43; (b) S. Shinachi, H. Yahiro, K. Yamaguchi and N. Mizuno, Chem.-Eur. J., 2004, 10, 6489; (c) J. Das and K. M. Parida, J. Mol. Catal. A: Chem., 2007, 264, 248; (d) K. Yajima, K. Yamaguchi and N. Mizuno, Chem. Commun., 2014, 50, 6748; (e) K. Yamaguchi, N. Xu, X. Jin, K. Suzuki and N. Mizuno, Chem. Commun., 2015, 51, 10034; (f) C. Li, K. Suzuki, K. Yamaguchi and N. Mizuno, New J. Chem., 2017, 41, 1417.
- 5 M. Martin-Sabi, J. Soriano-López, R. S. Winter, J.-J. Chen, L. Vilà-Nadal, D.-L. Long, J. R. Galán-Mascarós and L. Cronin, *Nat. Catal.*, 2018, 1, 208.
- 6 (a) A. Proust, R. Thouvenot and P. Gouzerh, Chem. Commun.,
  2008, 16, 1837; (b) A. Dolbecq, E. Dumas, C. R. Mayer and
  P. Mialane, Chem. Rev., 2010, 110, 6009; (c) A. Proust,
  B. Matt, R. Villanneau, G. Guillemot, P. Gouzerh and
  G. Izzet, Chem. Soc. Rev., 2012, 41, 7605; (d) K. Kastner,
  J. T. Margraf, T. Clark and C. Streb, Chem.-Eur. J., 2014, 20,
  12269; (e) K. Kastner, J. Forster, H. Ida, G. N. Newton,
  H. Oshio and C. Streb, Chem.-Eur. J., 2015, 21, 7686.

7 (a) T. Minato, K. Suzuki, K. Yamaguchi and N. Mizuno, Angew. Chem., Int. Ed., 2016, 55, 9630; (b) K. Suzuki, R. Sato and N. Mizuno, Chem. Sci., 2013, 4, 596; (c) K. Suzuki, F. Tang, Y. Kikukawa, K. Yamaguchi and N. Mizuno, Angew. Chem., Int. Ed., 2014, 53, 5356; (d) T. Minato, K. Suzuki, Y. Ohata, K. Yamaguchi and N. Mizuno, Chem. Commun., 2017, 53, 7533; (e) T. Minato, K. Suzuki, K. Yamaguchi and N. Mizuno, Chem.-Eur. J., 2017, 23, 14213; (f) T. Minato, Y. Ohata, K. Ishii, K. Yamaguchi, N. Mizuno and K. Suzuki, J. Mater. Chem. C, 2019, 7, 12918; (g) K. Yonesato, H. Ito, H. Itakura, D. Yokogawa, T. Kikuchi, N. Mizuno, K. Yamaguchi and K. Suzuki, J. Am. Chem. Soc., 2019, 141, 19550; (h) K. Yonesato, H. Ito, D. Yokogawa, K. Yamaguchi and K. Suzuki, Angew. Chem., Int. Ed., 2020, 59, 16361.

**Chemical Science** 

- 8 V. F. Odyakov, E. G. Zhizhina, Y. A. Rodikova and L. L. Gogin, Eur. J. Inorg. Chem., 2015, 3618.
- 9 Polyoxomolybdates typically show complex equilibria in aqueous media, where various species, such as [P<sub>2</sub>Mo<sub>5</sub>O<sub>23</sub>]<sup>6-</sup>, [PMo<sub>6</sub>O<sub>25</sub>]<sup>9-</sup>, [A-α-PMo<sub>9</sub>O<sub>34</sub>]<sup>9-</sup>, [PMo<sub>11</sub>O<sub>39</sub>]<sup>7-</sup>, [PMo<sub>12</sub>O<sub>40</sub>]<sup>3-</sup>, and [P<sub>2</sub>Mo<sub>18</sub>O<sub>62</sub>]<sup>6-</sup>, have been identified in an equilibrium mixture in aqueous solvents: (*a*) J. A. Rob van Veen, O. Sudmeijer, C. A. Emeis and H. de Wit, *J. Chem. Soc. Dalton Trans.*, 1986, 1825; (*b*) L. Pettersson, I. Andersson and L. Óhman, *Inorg. Chem.*, 1986, 25, 4726; (*c*) C. Marchal-Roch, E. Ayrault, L. Lisnard, J. Marrot, F.-X. Liu and F. Sécheresse, *J. Cluster Sci.*, 2006, 17, 283; (*d*) F. Li and L. Xu, *Dalton Trans.*, 2011, 40, 4024.
- 10 C. Li, N. Mizuno, K. Yamaguchi and K. Suzuki, J. Am. Chem. Soc., 2019, 141, 7687.
- 11 (a) M. W. Wemple, H.-L. Tsai, K. Folting, D. N. Hendrickson and G. Christou, *J. Am. Chem. Soc.*, 1995, **117**, 7275; (b)

- M. W. Wemple, D. M. Adams, K. S. Hagen, K. Folting, D. N. Hendrickson and G. Christou, *J. Chem. Soc., Chem. Commun.*, 1995, 1591; (*c*) G. Aromí, M. W. Wemple, J. S. Aubin, K. Folting, D. N. Hendrickson and G. Christou, *J. Am. Chem. Soc.*, 1998, **120**, 5850; (*d*) Z.-J. Liu, X.-L. Wang, C. Qin, Z.-M. Zhang, Y.-G. Li, W.-L. Chen and E.-B. Wang, *Coord. Chem. Rev.*, 2016, **313**, 94.
- (a) X. Fang, M. Speldrich, H. Schilder, R. Cao, K. P. O'Halloran, C. L. Hill and P. Kögerler, *Chem. Commun.*, 2010, 46, 2760; (b) R. Al-Oweini, B. S. Bassil, J. Friedl, V. Kottisch, M. Ibrahim, M. Asano, B. Keita, G. Novitchi, Y. Lan, A. Powell, U. Stimming and U. Kortz, *Inorg. Chem.*, 2014, 53, 5663; (c) B. Schwarz, J. Forster, M. K. Goetz, D. Yîcel, C. Berger, T. Jacob and C. Streb, *Angew. Chem., Int. Ed.*, 2016, 55, 6329.
- 13 T. J. R. Weakley, H. T. Evans, J. S. Showell, G. F. Tourne and C. M. J. Tourne, J. Chem. Soc., Chem. Commun., 1973, 139.
- 14 (a) C. J. Gomez-Garcia, E. Coronado, P. Gomez-Romero and N. Casa-Pastor, *Inorg. Chem.*, 1993, 32, 3378; (b) U. Kortz, S. Isber, M. H. Dickman and D. Ravot, *Inorg. Chem.*, 2000, 39, 2915; (c) U. Kortz, S. Nellutla, A. C. Stowe, N. S. Dalal, U. Rauwald, W. Danquah and D. Ravot, *Inorg. Chem.*, 2004, 43, 2308; (d) H. Lv, J. Song, H. Zhu, Y. V. Geletii, J. Bacsa, C. Zhao, T. Lian, D. G. Musaev and C. L. Hill, *J. Catal.*, 2013, 307, 48; (e) J. Wang, P. Ma, Y. Shen and J. Niu, *Cryst. Growth Des.*, 2008, 8, 3130.
- 15 (a) S. Li, J. Zhao, P. Ma, J. Du, J. Niu and J. Wang, *Inorg. Chem.*, 2009, 48, 9819; (b) S. Zhou, B. Liu, T. Shi, X.-M. Li and Y.-G. Chen, *Inorg. Chem.*, 2015, 54, 7165; (c) H. Xu, X.-M. Liu, T. Su, W.-C. Chen and Z.-M. Su, *Dalton Trans.*, 2020, 49, 977.