## Chemical Science



## **PERSPECTIVE**

View Article Online



Cite this: Chem. Sci., 2022, 13, 8491

d All publication charges for this article have been paid for by the Royal Society of Chemistry

Received 9th May 2022 Accepted 28th June 2022

DOI: 10.1039/d2sc02573f

rsc.li/chemical-science

## Radical transformations for allene synthesis

Yajun Li<sup>®ab</sup> and Hongli Bao<sup>®</sup>\*ac

Allenes are valuable organic molecules that feature unique physical and chemical properties. They are not only often found in natural products, but also act as versatile building blocks for the access of complex molecular targets, such as natural products, pharmaceuticals, and functional materials. Therefore, many remarkable and elegant methodologies have been established for the synthesis of allenes. Recently, more and more methods for radical synthesis of allenes have been developed, clearly emphasizing the associated great synthetic values. In this perspective, we will discuss recent important advances in the synthesis of allenes via radical intermediates by categorizing them into different types of substrates as well as distinct catalytic systems. The mechanistic studies and synthetic challenges will be highlighted.

### Introduction

Allenes represent an important class of organic molecules that feature unique twisted orthogonal  $\pi$ -systems. They are not only key moieties found in many natural products and pharmaceuticals, but also serve as versatile synthons in the fields of modern organic synthesis and bioactive molecule design (Fig. 1).2 Since the first allene synthesis by Burton and Pechmann in 1887,<sup>3</sup> a wide array of approaches for allene synthesis have been well documented, such as prototropic isomerization of alkynes, sigmatropic rearrangement of propargylics, addition to 1,3-enynes, 1,2-eliminations, nucleophilic substitutions, and other efficient methods. As a consequence of their rapid growth in recent decades, allene synthesis has been covered by quite some remarkable and elegant reviews.4 With the aim of developing more and more reliable methods, the applications of radical species in the synthesis of allenes have been rapidly booming, and the potential of this radical strategy has been nicely certificated recently. This perspective highlights the selected updated examples of radical synthesis of allenes to declare the current status of this area.5

radical strategy can be generally realized through the following approaches. (1) Radical 1,4-addition to 1,3-enynes: different from classic methods for the synthesis of allenes that usually introduce only one functional group into products, radical 1,4difunctionalization of 1,3-enynes has the advantage to simultaneously incorporate two functional groups into allenes. (2) Radical synthesis of allenes from propargylic compounds, such

as propargyl bromides, propargyl amides, propargylic carbonates, and propargylic C-H bonds. (3) Radical 1,2-eliminations: for example, radical 1,2-elimination of vinylsulfoxides by Malacria et al. about two decades ago.6 (4) Further functionalization of the allenyl C-H bond. These radical protocols have the advantages not only to expand reaction diversity by employing different type of partners and catalysts, but also to provide some remarkable virtues for the synthesis of value-added allenes that are otherwise challenging to be constructed, finally making them excellent supplements to classical non-radical strategies for the synthesis of allene.

## Radical synthesis of allenes from 1,3enynes

1,3-Enynes are common and useful building blocks in organic synthesis. For examples, with the assistance of organometallic reagents, the groups of Ma,7 Kambe,8 Yoshida,9 and Kimura10 have built elegant methods for the synthesis of allenes through nucleophilic 1,4-difunctionalization, respectively. In this part, we will disclose their applications in radical synthesis of allenes. Generally, the addition of a radical to the C-C double bond of an 1,3-enyne generates a propargylic radical species,

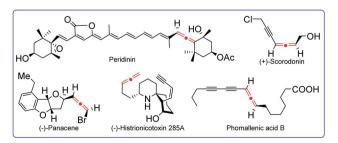


Fig. 1 Natural products containing an allenyl skeleton.

As an important part of the blueprint for allene synthesis, the

<sup>&</sup>lt;sup>a</sup>Key Laboratory of Coal to Ethylene Glycol and Its Related Technology, Fujian Institute of Research on the Structure of Matter, Chinese Academy of Sciences, Fuzhou 350002, P. R. of China. E-mail: hlbao@fjirsm.ac.cn

<sup>&</sup>lt;sup>b</sup>Key Laboratory of Organofluorine Chemistry, Shanghai Institute of Organic Chemistry, Chinese Academy of Sciences, P. R. of China

<sup>&</sup>lt;sup>c</sup>University of Chinese Academy of Sciences, Beijing 100049, P. R. of China

Chemical Science Perspective

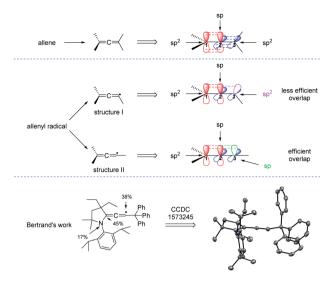


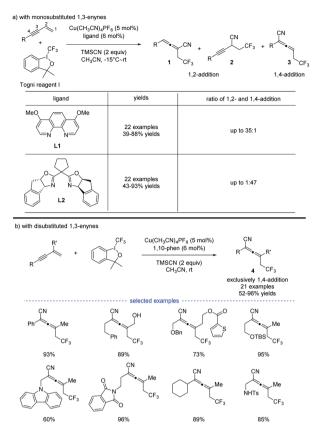
Fig. 2 Configurations and X-ray crystallography of the allenyl radical.

which can resonance to an allenyl radical species, and the allene product will be sequentially produced. However, propargylic radicals were historically regarded as an intermediate with low reactivity and therefore little attention has been paid to the synthetic utility of these species. In Till 2006, the Zard group discovered that if the propargylic radicals can be trapped intramolecularly, 1,3-enynes were excellent substrates for the synthesis of allenes. But, how to realize the intermolecular or multicomponent synthesis of allenes from 1,3-enynes remains a great challenge.

Before reviewing the recent developments on radical synthesis of allenes from 1,3-enynes, it is necessary to discuss the thermodynamically stable configuration of the allenyl radical. In the typical structure of an allene, while the two terminal carbons C1 and C3 are sp<sup>2</sup>-hybridized, the central carbon C2 adopts sp hybridization, making both the two  $\pi$ bonds and the terminal two carbon groups perpendicular. But, which kind of hybridization will the carbon C3 of the allenyl radical be? In literature, the allenyl radical is usually drawn in two different forms: structure I or structure II. As can be seen from Fig. 2, the carbon C3 should be sp<sup>2</sup>-hybridized in structure I and is sp-hybridized in structure II. The more efficient overlap between the  $\pi$  bond and the orbital of the single electron suggests that structure II is thermodynamically more stable than structure I. Actually, Bertrand et al. reported a first characterization of an allenyl radical by single crystal X-ray crystallography13 and his work supports that the allenyl radical with the configuration of structure II is more stable.

#### Copper catalysis

In 2018, G. Liu, Lin, and coworkers reported a copper-catalyzed divergent synthesis of allenes with an unusual ligand-controlled system (Scheme 1).  $^{14}$  In this three-component radical reaction, a wide range of CF<sub>3</sub>-substituted allenyl nitriles 1 and 3 can be regioselectively synthesized under mild conditions. Notably, allenyl nitriles 1 were isomerized *in situ* from propargyl nitriles



**Scheme 1** Cu-catalyzed regioselective trifluoromethylcyanation of 1,3-enynes.

2.<sup>15</sup> While a substituted 1,10-phenanthroline (1,10-phen) ligand L1 dominantly led to 1,4-adducts, the box ligand L2 was found to mainly promote the generation of 1,2-adducts. Functional groups, such as amides, esters, internal alkenyl groups, and silyl ethers, can be well tolerated to produce the corresponding products in good to excellent yields. Interestingly, when C2 position was sterically substituted, the corresponding tetra-substituted allenes 4 were exclusively generated, and no trace of the propargyl nitriles bearing a quaternary carbon center was detected.

DFT calculation revealed that, in the presence of 1,10-phen as the ligand, energy barrier of the transition state for the formation of  $\mathbf{TS_{I-A}}$  was 1.5 kcal  $\mathbf{mol}^{-1}$  higher than that of  $\mathbf{TS_{I'-A}}$  (Scheme 2). When ligand  $\mathbf{L2}$  was used as the ligand, energy barrier of  $\mathbf{TS_{I-B}}$  is 6.7 kcal  $\mathbf{mol}^{-1}$  higher than that of  $\mathbf{TS_{I'-B}}$ . The result clearly indicates that the ligand 1,10-phen promotes the 1,4-adducts, while  $\mathbf{L2}$  favors the 1,2-adducts. Moreover, the reaction was supposed to undergo a copper(III) species and the corresponding products can be generated from sequential reductive elimination.

Alkyl peroxides have long-term been recognized as oxidants or radical initiators. The group of Bao discovered that alkyl peroxides actually is a type of masked trifunctional reagents: oxidants, radical initiators, and functional-group releasing agents. <sup>16</sup> Later in 2018, Bao, Zhang, and coworkers disclosed that with alkyl diacyl peroxides as the trifunctional reagents, the

Perspective **Chemical Science** 

Scheme 2 Free energy profiles calculated for the reaction pathways leading to 1,4- and 1,2-additions of 1,3-enynes under different ligand conditions; (left) for 1,10-phen and (right) for L2. The favored free energy profiles are in bule.

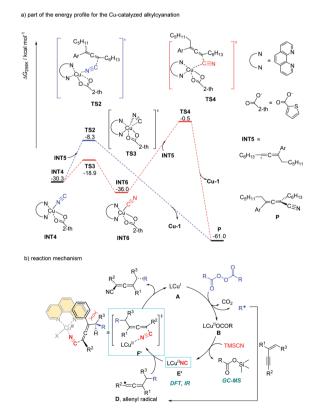
copper-catalyzed intermolecular 1,4-carbocyanation of 1,3enynes under mild conditions is a versatile method for the generation of tetrasubstituted allenes 5 and 6 (Scheme 3).17 Not only generic alkyl groups but also functionalized alkyl groups can be used as the carbon sources. Additional functionality such as bromo, carbonyl, alkenyl, alkynyl, or ester groups were well tolerated. Moreover, when activated organic iodides, such as fluorinated alkyl iodides and  $\alpha$ -iodoacetates, were used as the

TMSCN Cu(OAc)<sub>2</sub> (5 mol%) 1,10-phen (7 mol%) TMSCN, LPO 51%, dr > 99:1 Cu(OAc)<sub>2</sub> (5 mol%) 1,10-phen (7 mol%) TMSCN, LPO

Scheme 3 Cu-catalyzed regioselective 1,4-difunctionalization of 1,3enynes

substrates, the alkyl radicals generated from alkyl peroxides would abstract the iodine atom before adding to 1,3-envnes. In addition, N-fluorobenzenesulfonimide (NFSI) also performed well under mild reaction conditions and the reaction with 1,3enynes afforded 1,4-sulfimidocyanation products 7 with good yields and excellent diastereoselectivity. The results of mechanistic studies do not support involvement of the allenyl cation and a mechanism with the formation of allenyl radicals was proposed accordingly. Interestingly, different from Liu's proposal of the Cu<sup>III</sup>(CN)<sub>2</sub> intermediate, DTF calculation in Bao's work suggested that an isocyanocopper species Cu<sup>II</sup>NC was the key intermediate and the final allene product can be produced through the abstract of the isocyano (NC) group directly from the Cu<sup>II</sup>NC species by the allenyl radical without forming a high-valent copper(III) species (Scheme 4). The presence of the isocyanocopper was supported by IR spectroscopy studies. In addition, the diastereoselectivity was found to be controlled by whether  $\pi$ - $\pi$  stacking interaction between the allenyl radical and the ligand was presented.

Shortly after, in continuation of their studies, 18 Bao et al. developed a copper-catalyzed 1,4-alkylarylation of 1,3-enynes (Scheme 5).19 Ligand screening revealed that a tridentate Py-box ligand L3 promoted the reaction well and the reaction afforded a wide range of heavily substituted allenes 8 at room temperature. More than 40 examples have been tested in terms of alkyl diacyl peroxides, 1,3-enynes, and aryl boronic acids. The radical trapping reaction, radical clock reactions, and radical



Scheme 4 Gibbs free energy profile for the Cu-catalyzed alkylcyanation and catalytic cycle for 1,4-alkylcyanation of 1,3-enynes.

### Chemical Science

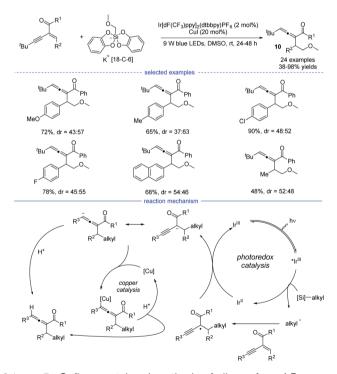
Scheme 5 Cu-catalyzed regioselective 1,4-carboarylation of 1,3-enynes.

dimerization suggested that this reaction proceeded through a radical relay pathway. Moreover, in this study, it is found that alkyl diacyl peroxides acts as a kind of masked alkyl electrophiles, which are quite different from the commonly used nucleophilic organometallic reagents.

In 2021, Lu et al. reported a general strategy for 1,4-alkylcyanation of 1,3-enynes with redox-active esters by merged visible light photoredox catalysis and copper catalysis (Scheme 6).20 Alkyl N-hydroxyphthalimide esters (redox-active esters) were used as the alkyl radical precursors and a range of structurally diverse multisubstituted allenes 9 with remarkable functional group tolerance can be smoothly generated under blue light irradiation. Control experiments such as radical trapping reaction and radical ring-opening reaction suggested that the allenyl radical was involved in the catalytic cycle. It was also found that further intramolecular five-membered ring cyclization of the allenyl radical was not occurred, which presumably suggested that the cyanation step is much faster than further cyclization. Therefore, an oxidative quenching mechanism for this reaction was proposed with redox-active esters acting the fluorescent quenching reagents.

Shortly after, another examples of allene synthesis by dual photoredox/copper catalysis was developed (Scheme 7).<sup>21</sup> A series of alkyl bis(catecholato)silicates can release the corresponding alkyl radicals under blue light irradiation and the carbonyl-activated 1,3-enynes was transformed into 1,2-allenyl ketones under mild conditions. The results of a deuteration experiment and the competition reaction between cyclopropanation and allenation suggested that a radical-polar crossover process should account for the allene generation. Therefore, a reductive quenching mechanism was proposed

Scheme 6 Cu-catalyzed regioselective 1,4-carbocyantion of 1,3enynes with redox-active esters.



Scheme 7 Cu/Ir co-catalyzed synthesis of allenes from 1,3-enynes and alkyl bis(catecholato)silicates.

and the carbonyl-stabilized propargyl radical quenched the activated iridium catalyst. However, the role of the copper catalyst was not clearly illustrated.

As a kind of important building blocks in organic synthesis, allenyl halides are commonly obtained from (1)  $SN_2$ -type

nucleophilic substitution reaction of propargyl mesylates and (2) electrophilic cyclization of 1,3-envnes bearing an intramolecular nucleophilic unit.22 In 2019, Ma and coworkers developed a copper-catalyzed efficient method for the synthesis of allenyl halides 11 under mild conditions (Scheme 8).23 Sulfonyl iodides was used as both the sulfonyl radical source and the iodine atom source. If sulfonyl bromides were used as the substrates, propargyl bromides rather than allenyl bromides would be generated, together with some amounts of the recovered sulfonyl bromides. Moreover, without the C2-substituents, the reactions with 1,3-enynes led to the formation of propargyl iodides as the major products. Under the standard conditions, many allenyl halides can be produced with the tolerance of functional groups such as ester, halide, amide, free alcohol, silyl ether, cyano, and heteroaryl. In terms of mechanism, singleelectron transfer between copper catalyst LCu<sup>I</sup> and sulfonyl iodide delivered a copper(II) species and a sulfonyl radical which would lead to the formation of a propargyl radical after the addition to an 1,3-enyne. The propargyl radical would resonate to an allenyl radical and the final product formed through two possible pathways: (1) directly grab the iodine atom from the sulfonyl iodide; (2) elimination from a copper(III) species generated from the allenyl radical and LCuII.

Later on, Yang *et al.* reported a copper-catalyzed three-component synthesis of allenyl chlorides with Togni reagent **II** and SOCl<sub>2</sub> (Scheme 9).<sup>24</sup> Solvent optimization showed that the use of ethyl acetate can maximumly prevent the formation of Heck-type side products. A wide range of 1,3-enynes were compatible with this transformation and the allenyl chlorides 12 were obtained with good to excellent yields and good functional group tolerance. Similarly, the final products were

 $\begin{tabular}{lll} Scheme & Cu-catalyzed 1,4-sulfonyliodination of 1,3-enynes with sulfonyl iodides. \end{tabular}$ 

Scheme 9 Cu-catalyzed three-component 1,4-chlorotri-fluoromethylation of 1,3-enynes.

proposed to be eliminated from the high-valent copper(III) species.

In 2019, by using Togni reagent **II** and (bpy)Zn(CF<sub>3</sub>)<sub>2</sub>, Li *et al.* disclosed a copper-catalyzed radical bis(trifluoromethylation) of 1,3-enynes at room temperature, allowing the exclusive formation of the corresponding allenes **13** (Scheme 10).<sup>25</sup> Not only aryl-substituted 1,3-enynes but also alkyl-substituted 1,3-enynes performed well to produce trifluoromethylated allenes that typically require the use of propargyl halides, esters, or tosylates as the substrates.

Cyclobutanone oxime esters are good precursors for the generation of cyanoalkyl radicals after single-electron transfer-induced ring-opening.<sup>26</sup> In 2021, Ma and coworkers reported a copper-catalyzed synthesis of allenes through ring-opening of cyclobutanone oxime esters (Scheme 11).<sup>27</sup> This mild and facile protocol features a broad substrate scope and tolerate many functional groups. Under the optimal reaction conditions, side reactions such as Heck-type alkylation, 1,2-addition, and 3,4-addition can be greatly suppressed. While a radical trapping

**Scheme 10** Cu-catalyzed three-component 1,4-bisitrifluoromethylation of 1,3-enynes.

Scheme 11 Cu-catalyzed three-component synthesis of allenes from 1,3-enynes, cyclobutanone oxime esters, and TMSCN.

experiment suggested the engagement of the cyanoalkyl radicals, the result of a carbanion capture experiment with d<sub>4</sub>-MeOH was negative. These results illustrate that the carbanion species was not involved in the reaction. Moreover, the optimal conditions not only work well for the generation of cyanated allenes from TMSCN, but also are suitable for the produce of trifluoromethylated allenes from TMSCF<sub>3</sub>. On the basic of the mechanistic experimental results, a possible radical mechanism was proposed. SET process between the Cu<sup>I</sup> species and a cyclobutanone oxime ester afforded a Cu<sup>II</sup> species and the cyanoalkyl radical. The latter one would undergo regioselective addition to form a propargyl radical that transformed into allenyl radical in a rapid manner to release the steric hinderance. The final allene product was then produced either through subsequent reductive elimination from the high-valent allenyl copper(III) species or by abstraction of the CN ligand from the Cu<sup>II</sup>CN species.

Shortly after Ma's work, Wu, He, and coworkers developed a four-component synthesis of allenes taking advantages of the sulfonyl-group insertion process (Scheme 12). Under the optimal copper catalysis, the reactions with 1,3-enynes, diselenides, DABCO· $(SO_2)_2$ , and cyclobutanone oxime esters provided a facile access to many kind of cyanoalkylsulfonylated allenyl selenides 15 in moderate to good yields. The key step lies in sulfonyl-group insertion before the regioselective addition of the alkyl group onto the 1,3-enyne. Very recently, Qiu *et al.* revealed a three-component reaction of 1,3-enynes and cyclobutanone oxime esters in the presence of aryl boronic acids or organozinc reagents *via* the photoredox/copper or photoredox/nickel catalysis.  $^{29}$ 

**Scheme 12** Cu-catalyzed four-component synthesis of allenes from 1,3-enynes, cyclobutanone oxime esters, diselenides, and TMSCN.

#### Nickel catalysis

In 2009, Kambe *et al.* discovered that nickel salts regioselectively catalyzed three-component cross-coupling of alkyl halides, terminal alkynes with organomagnesium or organozinc reagents, affording an method for the generation of Z-selective trisubstituted allenes **16** (Scheme 13).<sup>30</sup> In addition, this method also worked well for the cross-coupling of alkyl halides, 1,3enynes with organozinc reagents. The alkyl radical was supposed to be generated from SET process between the nickel species and alkyl halide.

In 2019, Wang and coworkers developed an excellent nickelcatalyzed 1,4-arylfluoroalkylation of 1,3-enynes (Scheme 14).<sup>31</sup> This three-component cross-over reaction of fluoroalkyl halides,

Scheme 13 Ni-catalyzed three-component synthesis of allenes from 1,3-enynes, alkyl halides, and organozinc reagents.

Perspective **Chemical Science** 

Scheme 14 Ni-catalyzed three-component synthesis of allenes from 1,3-enynes, alkyl halides, and aryl boronic acids.

aryl boronic acids with 1,3-enynes afforded a wide range of structurally diverse fluoroalkylated allenes 17 under mild conditions. Ligand screening revealed that an electron-rich 1,10-phen offered the best performance. Different functional groups, such as hydroxyl, chloride, ester, ether, carbonyl, cyano, Ms, and amide could be well tolerated in this catalytic system. The allene products can be transformed into various fluorinated bioactive molecules for drug discovery. Radical inhibition and radical-clock experiments suggested a radical process, while competition experiments concluded that fluoroalkyl iodide reacted fastest among the three fluoroalkyl halides (R<sub>f</sub>I > R<sub>f</sub>Br > R<sub>f</sub>Cl). The reaction was supposed to start with a ligated Ni<sup>I</sup>X species. Upon transmetallation of the Ni<sup>I</sup>X species with an aryl boronic acid, the arylated Ni<sup>I</sup>Ar species was afforded, which can donate an electron to the fluoroalkyl halide to afford the Ni<sup>II</sup>Ar species and the fluoroalkyl radical. The generated fluoroalkyl radical via SET process can add onto the 1,3-enyne to generate the allenyl radical that can react with Ni<sup>II</sup>Ar species to afford the Ni<sup>III</sup> species. The final allene product can be produced via reductive elimination.

The groups of Lu,32 Li,33 and Wang34 independently disclosed parallel 1,4-sulfonylarylations of 1,3-enynes with aryl halides and sulfinate salts using cooperative photoredox/nickel catalysis. In Lu's work, 1,2,3,5-tetrakis(carbazol-9-yl)-4,6-dicyanobenzene (4CzIPN) was found to be the best organic photosensitizer and bidentate diOMebpy was proved to be the best ligand for nickel catalysis (Scheme 15). This practical catalytic strategy features mild conditions, broad substrate scopes and wide functional group tolerance. Functional groups such as halide, internal C-C double bond, ketone, nitrile, trifluoromethyl, cyano, aldehyde and ester were well tolerated. Moreover, if 1,3-enynes with a terminal C-H on the alkyne side was used as the substrates, the

Scheme 15 Ni/4CzIPN co-catalyzed three-component synthesis of allenes from 1,3-enynes, sulfinate salts, and aryl bromides.

catalytic system also worked well but afforded 3,4-adducts as the final products. In the proposed mechanism, the photocatalyst 4CzIPN ( $E_{1/2}$  [\*PC/PC<sup>-</sup> = +1.35 V versus SCE in CH<sub>3</sub>CN]) was activated by blue light irradiation, which subsequently oxidizes sodium sulfonate (TsNa,  $E_{1/2} = +0.45$  V versus SCE in CH<sub>3</sub>CN) through SET process to afford the reduced photocatalyst and the sulfonyl radical. After general steps of radical addition, resonance of the propargyl radical and the allenyl radical, and interception of the allenyl radical by Ni<sup>0</sup> species, an allenyl nickel(1) species was generated. The 1,4-sulfonylarylated allene product would be produced through subsequent oxidative addition of aryl halide and reductive elimination. Finally, singleelectron-transfer (SET) between the photocatalyst and the Ni<sup>I</sup> species afforded the Ni<sup>0</sup> catalyst and the ground-state 4CzIPN.

In Li's work, Ru(bpy)<sub>3</sub>Cl<sub>2</sub>·6H<sub>2</sub>O was found to be the best organic photosensitizer (Scheme 16). Bidentate dtbbpy rather than diOMebpy was found to be the best ligand for nickel catalysis. A wide range of readily accessible 1,3-enynes, sodium sulfinates, and aryl iodides were transformed into allenes 19 in moderate to good yields under mild conditions.

#### **NHC** catalysis

N-heterocyclic carbenes (NHCs) have been widely applied in umpolung of aldehydes, and nucleophilic

**Chemical Science** 

Ru(Dpy)<sub>2</sub>Cl<sub>2</sub>-6H<sub>2</sub>O (2 mol%) NIBr<sub>2</sub>-0ME (10 mol%) dtbbpy (12 mol%) 18 W blue LEDs (456 nm) DMSO, 40 °C, Ar, 24 h

Scheme 16 Ni/Ru co-catalyzed three-component synthesis of allenes from 1,3-enynes, sulfinate salts, and aryl iodides.

intermediates were supposed to be involved in these reactions.<sup>35</sup> Moreover, NHC-catalyzed radical reactions received increasing attentions as well.<sup>36</sup> Very recently, NHC catalysis has been employed for radical synthesis of allenes.

In 2021, Du et al. reported an NHC-catalyzed threecomponent synthesis of various tetrasubstituted allenes under mild conditions (Scheme 17).37 The structures of NHC precursors were found to be crucial to this reaction. Thiazolium precatalysts were generally much more effective than triazolium precatalysts. This strategy allows CF<sub>3</sub>I, alkyl halides, cycloketone oxime esters, and redox-active esters to be used as the different alkyl radical precursors under the standard conditions. Moreover, diverse aldehydes and various 1,3-enynes were also tested, and the tetrasubstituted allenes 20 can be obtained with high yields and excellent functional group tolerance. In addition, it should be noted that the two-component coupling reactions of the radical precursors and aldehydes did not occur in most of the cases. The results of a radical trapping reaction with TEMPO (2,2,6,6-tetramethyl piperidinyl oxy) and a radical clock experiment suggested that the reaction proceeded through a radical pathway, while the carbocation trapping experiment with the addition of three equivalents of MeOH was turned out to be negative. Therefore, a possible mechanism was proposed accordingly. First, the combination of an NHC and an aldehyde under basic conditions would form the enolate form of a Breslow intermediate. Then, a SET process between the enolate and trifluoroiodomethane provides an NHC-bound radical and a trifluoromethyl radical. Followed by radical addition on a 1,3-enyne and reversible isomerization, an allenyl radical was formed as a favorable intermediate because of the

Scheme 17 NHC-catalyzed three-component 1,4-difunctionalization of 1,3-enynes.

steric effect. Finally, the radical-radical coupling of the NHC-bound radical and the allenyl radical afforded the allene product and the regenerated NHC catalyst.

Shortly after, Huang *et al.* developed a parallel NHC catalysis for radical synthesis of tetrasubstituted allenes **21** (Scheme 18).<sup>38</sup> Several kinds of radical precursors, including Togni reagent **I**, bromo acetates, cyclobutanone oxime esters, redoxactive esters, can be used to afford the corresponding trifluoromethyl radical, stabilized alkyl radicals, and primary alkyl radicals, respectively. Moreover, both aromatic and aliphatic aldehydes performed well. Other functionalities such as halides, free alcohol, ethers, heteroaryl groups, and amides were found to be tolerated. The radical relay coupling between the allenyl radicals and the ketyl radicals generated from single-electron oxidation of the Breslow intermediates was supposed

Cs<sub>2</sub>CO<sub>3</sub>, MeCN, 60 °C

R-LG

**Scheme 18** NHC-catalyzed three-component 1,4-carbofunctionalization of 1,3-enynes.

to be the key step for the success of this reaction. Very recently, Li, Han, and coworkers reported a parallel work with similar reaction partners.<sup>39</sup>

Very recently, Zhang et al. revealed a NHCs and visible lightmediated photoredox co-catalyzed radical 1,4-sulfonylacylation of 1,3-enynes (Scheme 19).40 The optimization of a range of NHC catalysts and photocatalysts found that the emerge of NHC-2 and [Ir(ppy)<sub>2</sub>(dtbbpy)]PF<sub>6</sub> was the best choice for this transformation and the dimerized product can be greatly suppressed. Instead of using aldehydes as the carbonyl source, aroyl fluorides was turned out to be good precursors for the generation of ketyl radicals via oxidative quenching process of excited photocatalysis. On the other hand, the allenyl radicals was supposed to be stemmed from chemo-specific addition of sulfonyl radicals to 1,3-enynes. It should be noted that other than functional groups such as alkyl, methoxyl, halogen, methoxycarbonyl, trifluoromethyl, and trifluoromethoxy, the insular alkyne, vulnerable Bpin, and olefin units were all preserved after transformation. When the standard reaction was carried out in dark, or without NHC catalyst, or in the absence of photo catalyst, no corresponding product can be generated. Moreover, the acyl azolium ion was supposed to be a reaction intermediate and Stern-Volmer quenching experiments supported that acyl azolium ion quenched the excited photocatalyst. A possible mechanism for the dual NHC and photoredox catalysis was proposed accordingly. In the NHC

Scheme 19 NHC/Ir co-catalyzed three-component 1,4-sulfonylacy-lation of 1,3-enynes.

catalysis cycle, the acyl fluoride or *in situ* generated bisacyl carbonate intermediate could react with NHCs to provide the acylazolium intermediate, which underwent SET with exited iridium catalyst to provide a ketyl radical. The ketyl radical then coupling with the sequential generated allenyl radical to form an NHC-bound intermediate. And the catalytic cycle finished after the disintegration of NHC-bound intermediate. In the photo catalysis cycle, an oxidative quenching process was proposed accordingly.

In 2021, Wu, Zhu, and coworkers developed an interesting radical synthesis of allenes. In the absence of any transition-metal catalyst, the reaction was only performed with an iridium salt as the photoredox catalyst under mild conditions (Scheme 20).<sup>41</sup> A wide range of functionalized 1,3-enynes was found to be good substrates for the 1,4-hydroxysulfonylation system. The C–C double bond attached with the phosphine atom was crucial for the feasible allene formation. A handful of sulfonyl chlorides bearing electron-rich and electron-deficient moieties reacted well, affording the corresponding products 23 in good to excellent yields with no distinct electronic effect observed. Notably, this reaction was unexpectedly trigged by a hydroxyl radical rather than the sulfonyl radical. When *N*-benzoyldiallylamine was additionally added into the reaction

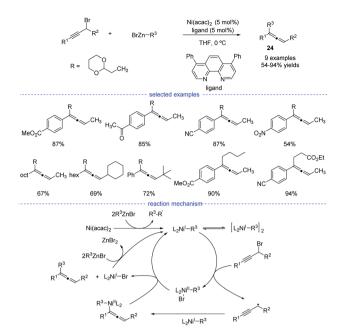
$$\begin{array}{c} P(O)Ph_2 \\ R^2 \\ R^3 \\ \end{array} + \begin{array}{c} R-SO_2CI \\ \hline \\ R^2 \\ R^3 \\ \end{array} + \begin{array}{c} \frac{fac-Ir(ppy)_3 (5 \text{ mol}\%)}{15 \text{ Wiblue LEDs}} \\ \hline \\ K_3PO_4 \cdot CH_0CI_0H_2O (10:1) \\ \hline \\ R^2 \\ \end{array} + \begin{array}{c} R^2 \\ R^3 \\ \end{array} + \begin{array}{c} P(O)Ph_2 \\ \hline \\ 23 \text{ R}^3 \\ \hline \\ R^3 \\ \end{array} + \begin{array}{c} P(O)Ph_2 \\ \hline \\ 27-90\% \text{ yields} \\ \end{array} \\ \end{array} \\ \begin{array}{c} 33 \text{ examples} \\ \hline \\ 27-90\% \text{ yields} \\ \end{array} \\ \begin{array}{c} 15 \\ \hline \\ 80\% \\ \hline \\ 80\% \\ \hline \\ 80\% \\ \end{array} \\ \begin{array}{c} 62\% \\ \hline \\ 65\% \\ \end{array} \\ \begin{array}{c} 64\% \\ \hline \\ 27\%, \text{ dr} > 20:1 \\ \hline \\ \\ R^2 \\ \end{array} \\ \begin{array}{c} 75 \\ \hline \\ P(O)Ph_2 \\ \hline \\ Ph \\ OHh \\ \end{array} \\ \begin{array}{c} 15 \\ \hline \\ P(O)Ph_2 \\ \hline \\ Ph \\ OHh \\ \end{array} \\ \begin{array}{c} 15 \\ \hline \\ P(O)Ph_2 \\ \hline \\ Ph \\ OHh \\ \end{array} \\ \begin{array}{c} 15 \\ \hline \\ P(O)Ph_2 \\ \hline \\ Ph \\ OHh \\ \end{array} \\ \begin{array}{c} 15 \\ \hline \\ P(O)Ph_2 \\ \hline \\ Ph \\ OHh \\ \end{array} \\ \begin{array}{c} 15 \\ \hline \\ Ph \\ OHh \\ \end{array}$$

Scheme 20 Ir-catalyzed three-component 1,4-difuctionalization of activated 1,3-enynes.

mixture, the adducts detected by HR-MS spectrum showed the involvement of several radical species, including 'Ts, 'Cl, 'OH, and the propargylic radical and/or allenic radical generated from the addition of 'OH onto the 1,3-enyne. Further <sup>18</sup>O-labeling experiment clearly revealed that the hydroxyl group originates from water. Accordingly, a reaction mechanism with the recycling of photocatalyst and chlorine atom was proposed.

## Radical synthesis of allenes from propargylic compounds

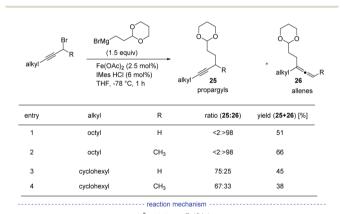
As reported by Fu et al., the Ni-catalyzed cross-coupling of propargyl halides with organozinc reagents would afford functionalized propargylic compounds.42 In 2017, Cárdenas and coworkers discovered that instead of forming propargylic compounds, the cross-coupling of alkylzinc halides and propargyl bromides catalyzed by a nickel complex offered an access to allenes 24 (Scheme 21).43 This regioselective reaction works well in the presence of a variety of substituents in moderate to excellent yields and the formation of functionalized alkynes is not observed in most of the cases. The results of mechanistic experiments showed that Ni<sup>I</sup> complexes is the active species and radical intermediates were involved in the reaction. In addition, kinetic studies revealed that the reaction is first order in the electrophile, zero-order in the nucleophile, and one-half order in the metal catalyst. On the basic of the stereochemical, titration and kinetic experiments, and DFT calculations, a reaction mechanism was proposed. The extremely fast bromine abstraction by the active alkyl-Ni<sup>I</sup> species led to formation of the

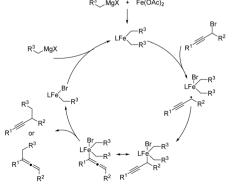


Scheme 21 Ni-catalyzed radical synthesis of allenes from propargyl bromides.

propargyl carbon radical and allene product would be formed after reductive elimination.

Although Fe-catalyzed cross-coupling reactions are well-established, the reaction involving propargyl electrophiles has been far less explored. In 2018, the Cárdenas group reported an





**Scheme 22** Fe-catalyzed radical synthesis of allenes from propargyl bromides.

Perspective Chemical Science

iron-catalyzed Kumada-type cross-coupling reaction of propargyl halides with alkylmagnesium reagents (Scheme 22).<sup>44</sup> However, the regioselectivity was not high enough to exclusively allow the formation allenes 26, and the propargyl coupling derivatives 25 was always produced concomitantly. Based on detection of the homocoupling compound, the formation of a propargyl radical was therefore proposed, and a possible mechanism was depicted accordingly. However, Bäckvall's studies on iron-catalyzed cross-coupling of propargyl carboxylates and Grignard reagents seem to either rule out a radical intermediate or point towards an extremely short-lived radical species.<sup>45</sup>

In 2020, Xu, Lan, and coworkers reported a Ru-catalyzed radical synthesis of functionalized allenes from readily available terminal alkynyl aziridines under visible-light irradiation (Scheme 23). Addiversity of trifluoromethyl, difluoromethylene, and perfluoroalkyl halides reacted smoothly to afford the corresponding fluorinated allenes 27. Stern-Volmer fluorescence quenching experiments of photocatalyst Ru(bpy)<sub>3</sub>Cl<sub>2</sub> reveal that the exited ruthenium catalyst was quenched by reductant sodium ascorbate. The formed stronger reductant Ru<sup>I</sup> species then reacted with the perfluoroalkyl iodide to form a perfluoroalkyl radical. Further DFT calculations suggested that the formation of the observed product was kinetically favorable.

$$R_{\text{Na-ascorbate}} = \begin{cases} R_{\text{U}}(\text{bpy})_3\text{Cl}_2 \text{ (2 mol%)} \\ N_{\text{Na-ascorbate}} \text{ (2 equiv)} \end{cases}$$

$$N_{\text{Na-ascorbate}} = \begin{cases} P_{\text{Na-ascorbate}} \text{ (2 equiv)} \\ N_{\text{Na-ascorbate}} \text{ (2 equiv)} \end{cases}$$

$$N_{\text{Na-ascorbate}} = \begin{cases} P_{\text{Na-ascorbate}} \text{ (2 equiv)} \\ N_{\text{Na-ascorbate}} \text{ (2 equiv)} \end{cases}$$

$$N_{\text{Na-ascorbate}} = \begin{cases} P_{\text{Na-ascorbate}} \text{ (2 equiv)} \\ N_{\text{Na-ascorbate}} \text{ (2 equiv)} \end{cases}$$

$$N_{\text{Na-ascorbate}} = \begin{cases} P_{\text{Na-ascorbate}} \text{ (2 equiv)} \\ P_{\text{Na-ascorbate}} \text{ (2 equiv)} \end{cases}$$

$$N_{\text{Na-ascorbate}} = \begin{cases} P_{\text{Na-ascorbate}} \text{ (2 equiv)} \\ P_{\text{Na-ascorbate}} \text{ (2 equiv)} \end{cases}$$

$$N_{\text{Na-ascorbate}} = \begin{cases} P_{\text{Na-ascorbate}} \text{ (2 equiv)} \\ P_{\text{Na-ascorbate}} \text{ (2 equiv)} \end{cases}$$

$$N_{\text{Na-ascorbate}} = \begin{cases} P_{\text{Na-ascorbate}} \text{ (2 equiv)} \\ P_{\text{Na-ascorbate}} \text{ (2 equiv)} \end{cases}$$

$$N_{\text{Na-ascorbate}} = \begin{cases} P_{\text{Na-ascorbate}} \text{ (2 equiv)} \\ P_{\text{Na-ascorbate}} \text{ (2 equiv)} \end{cases}$$

$$N_{\text{Na-ascorbate}} = \begin{cases} P_{\text{Na-ascorbate}} \text{ (2 equiv)} \\ P_{\text{Na-ascorbate}} \text{ (2 equiv)} \end{cases}$$

$$N_{\text{Na-ascorbate}} = \begin{cases} P_{\text{Na-ascorbate}} \text{ (2 equiv)} \\ P_{\text{Na-ascorbate}} \text{ (2 equiv)} \end{cases}$$

$$N_{\text{Na-ascorbate}} = \begin{cases} P_{\text{Na-ascorbate}} \text{ (2 equiv)} \\ P_{\text{Na-ascorbate}} \text{ (2 equiv)} \end{cases}$$

$$N_{\text{Na-ascorbate}} = \begin{cases} P_{\text{Na-ascorbate}} \text{ (2 equiv)} \\ P_{\text{Na-ascorbate}} \text{ (2 equiv)} \end{cases}$$

$$N_{\text{Na-ascorbate}} = \begin{cases} P_{\text{Na-ascorbate}} \text{ (2 equiv)} \\ P_{\text{Na-ascorbate}} \text{ (2 equiv)} \end{cases}$$

$$N_{\text{Na-ascorbate}} = \begin{cases} P_{\text{Na-ascorbate}} \text{ (2 equiv)} \\ P_{\text{Na-ascorbate}} \text{ (2 equiv)} \end{cases}$$

$$N_{\text{Na-ascorbate}} = \begin{cases} P_{\text{Na-ascorbate}} \text{ (2 equiv)} \\ P_{\text{Na-ascorbate}} \text{ (2 equiv)} \end{cases}$$

$$N_{\text{Na-ascorbate}} = \begin{cases} P_{\text{Na-ascorbate}} \text{ (2 equiv)} \\ P_{\text{Na-ascorbate}} \text{ (2 equiv)} \end{cases}$$

$$N_{\text{Na-ascorbate}} = \begin{cases} P_{\text{Na-ascorbate}} \text{ (2 equiv)} \\ P_{\text{Na-ascorbate}} \text{ (2 equiv)} \end{cases}$$

$$N_{\text{Na-ascorbate}} = \begin{cases} P_{\text{Na-ascorbate}} \text{ (2 equiv)} \\ P_{\text{Na-ascorbate}} \text{ (2 equiv)} \end{cases}$$

$$N_{\text{Na-ascorbate}} = \begin{cases} P_{\text{Na-ascorbate}} \text{ (2 equiv)} \\ P_{\text{Na-ascorbate}} \text{ (2 equiv)} \end{cases}$$

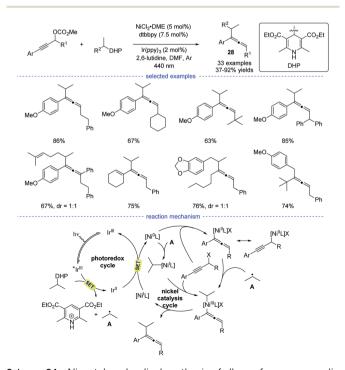
$$N_{\text{Na-ascorbate}} = \begin{cases} P_{\text{Na-ascorbate}} \text{ (2 equiv)} \\ P_{\text{Na-ascorbate}}$$

**Scheme 23** Ru-catalyzed radical synthesis of allenes from propargyl amides.

In 2021, Liang et al. disclosed a photoredox/nickel dualcatalyzed alkylation of propargylic carbonates with benchstable alkyl 1,4-dihydropyridine derivatives (1,4-DHPs) as the alkyl radical precursors (Scheme 24).47 This highly regioselective method had good substrate scope and mild conditions. The study was initiated with the optimization of nickel catalysts, ligand, photocatalysts, and solvents. When the reaction in DMF was performed with NiCl<sub>2</sub>·DME/dtbbpy and Ir(ppy)<sub>3</sub> as the dual catalysts, the highest yield of the desired products 28 were obtained. Based on the experimental studies and the previous work, a possible mechanism was proposed. The photoredox cycle can afford the alkyl radical and the Ni<sup>o</sup> species through reductive quenching. An allenylic Ni<sup>III</sup> was generated from the interaction of the Ni<sup>0</sup> species, the alkyl radical and the propargylic carbonate, either through a radical rebound/oxidative addition process or an oxidative addition/radical rebound. Finally, the allene product was afforded through reductive elimination.

## Radical synthesis of allenes from allene precursors

Because of the unique properties, it is no doubt that radical addition to allenes will meet the challenges of chemo-, regio-, and stereoselectivities.<sup>48</sup> In 2015, Zhang *et al.* reported an excellent and interesting example on direct functionalization of the allenyl C–H bond *via* a radical strategy (Scheme 25).<sup>49</sup> In the presence of a copper catalyst, highly regioselective oxidative amination of allenes with NFSI allows the formation of versatile allenamides **29** under mild reaction conditions. In addition, when AgF was used as the catalyst, fluorinated polysubstituted



**Scheme 24** Ni-catalyzed radical synthesis of allenes from propargylic carbonates.

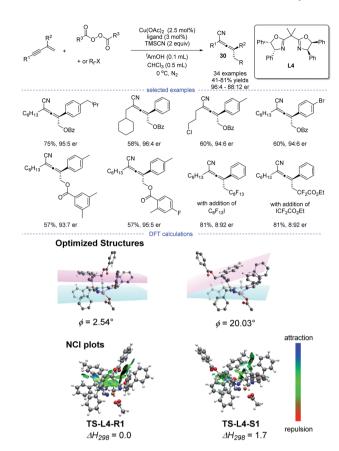
Scheme 25 Cu-catalyzed radical synthesis of allenes from allene precursors.

alkenes were found to be the final products. The reaction was initiated with the oxidation of the copper( $\iota$ ) species with NFSI, generating the copper( $\iota$ ) species that would isomerize to a Cu( $\iota$ )-stabilized benzenesulfonimide radical species. The benzenesulfonimide radical then added onto the allene and a vinyl radical intermediate would be formed. Finally, the selective C(sp³)-H bond elimination process delivered the thermally disfavor allenamides and the regenerated Cu( $\iota$ ) species.

# Radical asymmetric synthesis of chiral allenes

Enantioenriched allenes have an intrinsic axial chirality stemmed from the twisted orthogonal  $\pi\text{-systems}.$  They are important structural motifs often appeared in natural products and pharmaceuticals. In this section, recent developments on radical asymmetric synthesis of chiral allenes will be discussed. The groups of Bao, G. Liu, and X.-Y. Liu have successfully explored several radical strategies for the synthesis of enantioenriched allenes, independently.

In 2020, Bao *et al.* reported a copper-catalyzed radical 1,4-difunctionalization of 1,3-enynes for the synthesis of chiral allenes **30** with good to excellent enantiomeric ratio (er) (Scheme 26).<sup>50</sup> The ligand screening revealed that a bidentate box ligand with an extended planarity offered the best performance. A wide range of 1,3-enynes with different functionalities can be tolerated. Not only oxygen-centered radicals but also



Scheme 26 Cu-catalyzed radical asymmetric synthesis of allenes from 1,3-enynes and, the optimized structures and NCI plots of TS-L4-R1 and TS-L4-S1. The dihedral angle between planes of the aromatic substituent (pink plane) and the oxazoline (cyan plane) is denoted as  $\phi$ .

carbon-centered radicals reacted smoothly to afford the corresponding allenyl cyanides. The results of radical trapping experiments, carbocation trapping experiments, and radical clock experiments implied that the carbon-centered radical rather than carbocation was the reaction intermediate. A linear correlation was observed, which indicated that the active catalytic species was a monomeric copper complex bearing a single chiral ligand.

However, the fashion for the enantiocontrol in this case is still mysterious. Because it is not likely that the allenyl radical can get close to the chiral metal center through moderate or strong interactions such as covalent, dative, ionic and hydrogen bonds. DFT calculation suggested that weak interactions such as  $\pi$ - $\pi$  interaction and van der Waals interaction played a vital role in the enantiocontrol and an outer-sphere group-transfer was proposed after fails in the identity of the transition state for reductive elimination from high-valent Cu<sup>III</sup> intermediates (inner sphere pathway). Specifically, transition states TS-L4-R1 and TS-L4-S1 with the optimized structures will lead to the formation of R and S enantiomers, respectively. A  $\pi - \pi$  interaction between the aromatic substituent with the plane of the oxazoline-metal complex was found in TS-L4-R1 but not in TS-L4-S1. Moreover, the analysis of noncovalent interactions (NCI) between the allenyl radical and the ligated catalyst also supported a stronger  $\pi$ - $\pi$  interactions in **TS-L4-R1**.

**Scheme 27** Cu-catalyzed radical asymmetric synthesis of allenes from 1,3-enynes, alkyl halides, and terminal alkynes.

In 2021, X.-Y. Liu *et al.* reported a copper-catalyzed asymmetric coupling of allenyl radicals with terminal alkynes under mild conditions (Scheme 27).<sup>51</sup> This radical 1,4-carboalkynylation of 1,3-enynes provided an feasible access to synthetically challenging chiral tetrasubstituted allenes 31 with good yields and excellent enantioselectivities. Ligand optimization found that a chiral N,N,P-ligand L5 is crucial not only for the reaction initiation but also for the enantiocontrol. The use of a variety of (hetero)aryl and alkyl alkynes, 1,3-enynes, and radical precursors with excellent functional group tolerance demonstrated the broad substrate scope of this reaction. Accordingly, a possible mechanism *via* either reductive elimination from Cu<sup>III</sup> species or group-transfer is proposed.

In 2018, the group of G. Liu have tentatively tried the coppercatalyzed radical 1,2- and 1,4-addition to 1,3-enynes in an enantioselective fashion (Scheme 28). However, only one example has been reported and the chiral allene can be obtained in 73% ee (enantiomeric excess).<sup>14</sup> In 2021, G. Liu, Lin, and coworkers discovered, for the first time, an approach for the synthesis of chiral allenes 32 directly from enantioselective copper-catalyzed cyanation of propargylic C–H bonds.<sup>52</sup> A new type of box<sup>OTMS</sup> ligands L6 was designed and the structurally diverse chiral allenyl nitriles can be obtained in good yields and with excellent enantioselectivities. The chiral allenes can be smoothly converted into other enantioenriched organic compounds *via* axis-to-center chirality transfer. By considering

Scheme 28 Cu-catalyzed radical asymmetric cyanation of propargylic C-H bonds.

both the *Re* and *Si* face additions, DFT calculations was carried out. It was found that the enantiodetermining step lies in the coupling of allenyl radicals with the Cu<sup>II</sup> center to forming a Cu<sup>III</sup> complex, rather than previous reductive elimination of

Scheme 29 NHC-catalyzed radical asymmetric synthesis of allenes by Huang and Zhang, respectively.

**Chemical Science** 

the  $Cu^{III}$  species.<sup>53</sup> Moreover, the energy for the enantiodetermining transition states  $TS_{A\_B(R)}$  is 1.8 kcal  $mol^{-1}$  lower than that of  $TS_{A\_B(S)}$ .

In addition, when using chiral NHCs as the catalysts, the groups of Huang<sup>38</sup> and Zhang<sup>40</sup> have independently studied the asymmetric coupling of allenyl radicals with the ketyl radicals (Scheme 29). In Huang's study, the chiral allene was obtained with the highest ee value of 24%, while in Zhang's work, the best ee value for the product was 18%.

### Conclusions and outlook

Allenes is a class of valuable organic molecules. Their importance in interdisciplinary research is reflected in the development of many remarkable and elegant methodologies for the synthesis of allenes that are versatile building blocks for the access of complex molecular targets, such as natural products, pharmaceuticals, and functional materials. In this perspective, we have highlighted the recent important advances in the synthesis of allenes via radical intermediates. Because rapid boom in this research area has been witnessed by the past few years and this radical strategy has greatly shown its potent ability in the synthesis of useful and otherwise difficult-to-besynthesized allenes. Currently, they are several excellent approaches for radical synthesis of allenes, including radical 1,4addition to 1,3-enynes, radical transformations with propargylic compounds, radical 1,2-elimination of vinylsulfoxides, and further functionalization of the allenyl C-H bond. It is worth mentioning that not only non-precious transition metals, such as copper and nickel, but organic NHCs are wonderful catalysts for these radical transformations. In addition, photoredox catalysis plays a significant role for the radical synthesis as well.

However, a great number of opportunities and challenges still exist. For example, although some progress on radical asymmetric synthesis of allenes has been achieved, there remains a significant challenge in controlling the enantioselectivity. Asymmetric reactions have the power to directly construct axial allenes that are otherwise relatively inaccessible and therefore may benefit the interdisciplinary area that requires efficient and direct strategies for chiral complex molecule assembling. In addition, the majority of examples have been obviously dominated by copper catalysis. It is necessary to develop alternatives, such as earth-abundant Fe, organocatalysts, photoredox catalysts, and others, to enrich the diversity of reactions with various mechanisms and substrates. More studies are also highly desired to explore different type of reaction substrates, which may lead to the expansion of their synthetic utilities in organic synthesis. It's expected that more and more structurally diversified allenes will spring up with the boom of new catalytic radical reactions. This will, in turn, provide an impetus for further development in this field.

### Author contributions

Y. Li and H. Bao conceived the idea of the perspective and Y. Li prepared the manuscript with suggestions from H. Bao.

### Conflicts of interest

There are no conflicts to declare.

### Acknowledgements

Supported by the NSFC (Grant Nos. 21871258,21922112, 22001251), the National Key R&D Program of China (Grant No. 2017YFA0700103), and the Strategic Priority Research Program of the Chinese Academy of Sciences (Grant No. XDB20000000).

### Notes and references

- 1 N. Krause and A. S. K. Hashimi, *Modern Allene Chemistry*, Wiley-VCH: Weinheim, 2004.
- (a) A. Hoffmann-Roder and N. Krause, *Angew. Chem., Int. Ed.*,
   2004, 43, 1196–1216; (b) P. Rivera-Fuentes and F. Diederich,
   *Angew. Chem., Int. Ed.*, 2012, 51, 2818–2828; (c) S. Yu and
   S. Ma, *Angew. Chem., Int. Ed.*, 2012, 51, 3074–3112.
- 3 B. S. Burton and H. von Pechmann, *Ber. Dtsch. Chem. Ges.*, 1887, **20**, 145–149.
- 4 (a) S. Ma, Chem. Rev., 2005, 105, 2829-2872; (b)
  K. M. Brummond and J. E. DeForrest, Synthesis, 2007, 2007, 795-818; (c) S. Ma, Acc. Chem. Res., 2009, 42, 1679-1688; (d) C. Aubert, L. Fensterbank, P. Garcia, M. Malacria and A. Simonneau, Chem. Rev., 2011, 111, 1954-1993; (e)
  S. Yu and S. Ma, Chem. Commun., 2011, 47, 5384-5418; (f)
  D. Tejedor, G. Mendez-Abt, L. Cotos and F. Garcia-Tellado, Chem. Soc. Rev., 2013, 42, 458-471; (g) J. Ye and S. Ma, Org. Chem. Front., 2014, 1, 1210-1224.
- 5 (a) F.-D. Lu, X. Jiang, L.-Q. Lu and W.-J. Xiao, *Acta Chim. Sin.*, 2019, 77, 803–813; (b) Q. Dherbassy, S. Manna, F. J. T. Talbot, W. Prasitwatcharakorn, G. J. P. Perry and D. J. Procter, *Chem. Sci.*, 2020, 11, 11380–11393; (c) L. Fu, S. Greßies, P. Chen and G. Liu, *Chin. J. Chem.*, 2020, 38, 91–100; (d) M. Muresan, H. Subramanian, M. P. Sibi and J. R. Green, *Eur. J. Org. Chem.*, 2021, 2021, 3359–3375.
- 6 (a) B. Delouvrie, E. Lacote, L. Fensterbank and M. Malacria, *Tetrahedron Lett.*, 1999, 40, 3565–3568; (b) V. Mouries, B. Delouvrie, E. Lacote, L. Fensterbank and M. Malacria, *Eur. J. Org. Chem.*, 2002, 2002, 1776–1787.
- 7 S. Ma, Q. He and X. Jin, Synlett, 2005, 514-516.
- 8 J. Terao, F. Bando and N. Kambe, *Chem. Commun.*, 2009, 7336–7338.
- 9 Y. Tomida, A. Nagaki and J. Yoshida, J. Am. Chem. Soc., 2011, 133, 3744–3747.
- 10 Y. Mori, G. Onodera and M. Kimura, *Chem. Lett.*, 2014, 43, 97–99.
- 11 B. Quiclet-Sire and S. Z. Zard, *Pure Appl. Chem.*, 1997, **69**, 645–650.
- 12 C. Alameda-Angulo, B. Quiclet-Sire and S. Z. Zard, *Tetrahedron Lett.*, 2006, 47, 913–916.
- 13 M. M. Hansmann, M. Melaimi and G. Bertrand, *J. Am. Chem. Soc.*, 2017, **139**, 15620–15623.
- 14 F. Wang, D. Wang, Y. Zhou, L. Liang, R. Lu, P. Chen, Z. Lin and G. Liu, *Angew. Chem., Int. Ed.*, 2018, 57, 7140–7145.

Perspective

15 For a similar work on allene synthesis *via* cascade radical addition/prototropic isomerization: M. Wang, Q. Wang, M. Ma and B. Zhao, *Org. Chem. Front.*, 2022, **9**, 1844–1849.

- 16 (a) L. Ge, H. Zhou, M.-F. Chiou, H. Jiang, W. Jian, C. Ye, X. Li, X. Zhu, H. Xiong, Y. Li, L. Song, X. Zhang and H. Bao, Nat. Catal., 2020, 4, 28–35; (b) D. Lv, Q. Sun, H. Zhou, L. Ge, Y. Qu, T. Li, X. Ma, Y. Li and H. Bao, Angew. Chem., Int. Ed., 2021, 60, 12455–12460; (c) X. Ma, M.-F. Chiou, L. Ge, X. Li, Y. Li, L. Wu and H. Bao, Chin. J. Catal., 2021, 42, 1634–1640; (d) X. Zhu, W. Jian, M. Huang, D. Li, Y. Li, X. Zhang and H. Bao, Nat. Commun., 2021, 12, 6670; (e) Z. Nie, M. F. Chiou, J. Cui, Y. Qu, X. Zhu, W. Jian, H. Xiong, Y. Li and H. Bao, Angew. Chem., Int. Ed., 2022, e202202077.
- 17 X. Zhu, W. Deng, M. F. Chiou, C. Ye, W. Jian, Y. Zeng, Y. Jiao, L. Ge, Y. Li, X. Zhang and H. Bao, *J. Am. Chem. Soc.*, 2019, 141, 548–559.
- 18 (a) M. Taj Muhammad, Y. Jiao, C. Ye, M.-F. Chiou, M. Israr, X. Zhu, Y. Li, Z. Wen, A. Studer and H. Bao, *Nat. Commun.*, 2020, 11, 416; (b) Q. Zhang, M.-T. Muhammad, M. F. Chiou, Y. Jiao, H. Bao and Y. Li, *Org. Lett.*, 2020, 22, 5261–5265.
- 19 C. Ye, Y. Li, X. Zhu, S. Hu, D. Yuan and H. Bao, *Chem. Sci.*, 2019, 10, 3632–3636.
- 20 Y. Chen, J. Wang and Y. Lu, Chem. Sci., 2021, 12, 11316– 11321.
- 21 W. Lei, Y. Liu, Y. Fang, Y. Li, C. Du and J. Fang, *Org. Biomol. Chem.*, 2021, **19**, 8502–8506.
- 22 (a) C. J. Elsevier, J. Meijer, G. Tadema, P. M. Stehouwer, H. J. T. Bos, P. Vermeer and W. Runge, J. Org. Chem., 2002, 47, 2194–2196; (b) D. Christopher Braddock, R. Bhuva, Y. Perez-Fuertes, R. Pouwer, C. A. Roberts, A. Ruggiero, E. S. Stokes and A. J. White, Chem. Commun., 2008, 1419–1421; (c) Y. Wu and Y.-J. Jian, Synlett, 2009, 2009, 3303–3306; (d) W. Zhang, H. Xu, H. Xu and W. Tang, J. Am. Chem. Soc., 2009, 131, 3832–3833; (e) W. Zhang, S. Zheng, N. Liu, J. B. Werness, I. A. Guzei and W. Tang, J. Am. Chem. Soc., 2010, 132, 3664–3665.
- 23 Y. Song, S. Song, X. Duan, X. Wu, F. Jiang, Y. Zhang, J. Fan, X. Huang, C. Fu and S. Ma, *Chem. Commun.*, 2019, 55, 11774– 11777.
- 24 J. Huang, Y. Jia, X. Li, J. Duan, Z.-X. Jiang and Z. Yang, *Org. Lett.*, 2021, 23, 2314–2319.
- 25 H. Shen, H. Xiao, L. Zhu and C. Li, Synlett, 2019, 31, 41-44.
- 26 (a) F. Xiao, Y. Guo and Y.-F. Zeng, Adv. Synth. Catal., 2020,
  363, 120–143; (b) J. Chen, Y.-J. Liang, P.-Z. Wang, G.-Q. Li,
  B. Zhang, H. Qian, X.-D. Huan, W. Guan, W.-J. Xiao and
  J.-R. Chen, J. Am. Chem. Soc., 2021, 143, 13382–13392; (c)
  P.-Z. Wang, X. Wu, Y. Cheng, M. Jiang, W.-J. Xiao and
  J.-R. Chen, Angew. Chem., Int. Ed., 2021, 60, 22956–22962.
- 27 Y. Song, C. Fu and S. Ma, ACS Catal., 2021, 11, 10007-10013.
- 28 F.-S. He, P. Bao, F. Yu, L.-H. Zeng, W.-P. Deng and J. Wu, *Org. Lett.*, 2021, 23, 7472–7476.
- 29 Q. Sun, X. P. Zhang, X. Duan, L. Z. Qin, X. Yuan, M. Y. Wu, J. Liu, S. S. Zhu, J. K. Qiu and K. Guo, *Chin. J. Chem.*, 2022, 40, 1537–1545.

- 30 J. Terao, F. Bando and N. Kambe, *Chem. Commun.*, 2009, 2009, 7336–7338.
- 31 K.-F. Zhang, K.-J. Bian, C. Li, J. Sheng, Y. Li and X.-S. Wang, *Angew. Chem.*, *Int. Ed.*, 2019, **58**, 5069–5074.
- 32 Y. Chen, K. Zhu, Q. Huang and Y. Lu, *Chem. Sci.*, 2021, **12**, 13564–13571.
- 33 T. Xu, S. Wu, Q.-N. Zhang, Y. Wu, M. Hu and J.-H. Li, *Org. Lett.*, 2021, 23, 8455–8459.
- 34 C. Li, D.-D. Hu, R.-X. Jin, B.-B. Wu, C.-Y. Wang, Z. Ke and X.-S. Wang, *Org. Chem. Front.*, 2022, **9**, 788–794.
- 35 (a) A. T. BIJU, N-Heterocyclic Carbenes in Organocatalysis, Wiley-VCH Verlag GmbH & Co. KGaA, 2018; (b) D. Enders and T. Balensiefer, Acc. Chem. Res., 2004, 37, 534-541; (c) A. T. Biju, N. Kuhl and F. Glorius, Acc. Chem. Res., 2011, 44, 1182-1195; (d) S. De Sarkar, A. Biswas, R. C. Samanta and A. Studer, Chem. Eur. J., 2013, 19, 4664-4678; (e) M. N. Hopkinson, C. Richter, M. Schedler and F. Glorius, Nature, 2014, 510, 485-496; (f) H. Ohmiya, ACS Catal., 2020, 10, 6862-6869; (g) P. Bellotti, M. Koy, M. N. Hopkinson and F. Glorius, Nat. Rev. Chem., 2021, 5, 711-725.
- 36 (a) K.-Q. Chen, H. Sheng, Q. Liu, P.-L. Shao and X.-Y. Chen, Sci. China: Chem., 2021, 64, 7-16; (b) T. Ishii, K. Nagao and H. Ohmiya, Chem. Sci., 2020, 11, 5630-5636; (c) J. Liu, X.-N. Xing, J.-H. Huang, L.-Q. Lu and W.-J. Xiao, Chem. Sci., 2020, 11, 10605-10613; (d) Q. Liu and X.-Y. Chen, Org. Chem. Front., 2020, 7, 2082-2087; (e) L. Dai and S. Ye, Chin. Chem. Lett., 2021, 32, 660-667; (f) Q.-Z. Li, R. Zeng, B. Han and J.-L. Li, Chem. Eur. J., 2021, 27, 3238-3250.
- 37 L. Chen, C. Lin, S. Zhang, X. Zhang, J. Zhang, L. Xing, Y. Guo, J. Feng, J. Gao and D. Du, ACS Catal., 2021, 11, 13363–13373.
- 38 Y. Cai, J. Chen and Y. Huang, Org. Lett., 2021, 23, 9251-9255.
- 39 Y. Q. Liu, Q. Z. Li, X. X. Kou, R. Zeng, T. Qi, X. Zhang, C. Peng, B. Han and J. L. Li, *J. Org. Chem.*, 2022, **87**, 5229–5241.
- 40 L. Wang, R. Ma, J. Sun, G. Zheng and Q. Zhang, *Chem. Sci.*, 2022, **13**, 3169–3175.
- 41 C.-Y. Zhang, J. Zhu, S.-H. Cui, X.-Y. Xie, X.-D. Wang and L. Wu, *Org. Lett.*, 2021, 23, 3530–3535.
- 42 (a) S. W. Smith and G. C. Fu, *Angew. Chem., Int. Ed.*, 2008, **47**, 9334–9336; (b) S. W. Smith and G. C. Fu, *J. Am. Chem. Soc.*, 2008, **130**, 12645–12647; (c) A. J. Oelke, J. Sun and G. C. Fu, *J. Am. Chem. Soc.*, 2012, **134**, 2966–2969.
- 43 R. Soler-Yanes, I. Arribas-Alvarez, M. Guisan-Ceinos, E. Bunuel and D. J. Cardenas, *Chem.-Eur. J.*, 2017, 23, 1584–1590.
- 44 P. Domingo-Legarda, R. Soler-Yanes, M. T. Quirós-López, E. Buñuel and D. J. Cárdenas, Eur. J. Org. Chem., 2018, 2018, 4900–4904.
- 45 S. N. Kessler and J. E. Backvall, *Angew. Chem., Int. Ed.*, 2016, 55, 3734–3738.
- 46 T. Song, L. Zhu, H. Li, C.-H. Tung, Y. Lan and Z. Xu, *Org. Lett.*, 2020, 22, 2419–2424.
- 47 Z.-Z. Zhou, X.-R. Song, S. Du, K.-J. Xia, W.-F. Tian, Q. Xiao and Y.-M. Liang, *Chem. Commun.*, 2021, 57, 9390–9393.
- 48 (a) J. Hartung and T. Kopf, in *Modern Allene Chemistry*, ed. N. A. Krause and S. K. Hashmi, Wiley-VHC, Weinheim, Germany, 2004, pp. 701–726; (b) F. Pan, C. Fu and S. Ma,

- Chin. J. Org. Lett., 2004, 24, 1168-1190; (c) G. Qiu, J. Zhang, K. Zhou and J. Wu, Tetrahedron, 2018, 74, 7290-7301; (d) L. Liu, R. M. Ward and J. M. Schomaker, Chem. Rev., 2019, **119**, 12422-12490.
- 49 G. Zhang, T. Xiong, Z. Wang, G. Xu, X. Wang and Q. Zhang, Angew. Chem., Int. Ed., 2015, 54, 12649-12653.
- 50 Y. Zeng, M. F. Chiou, X. Zhu, J. Cao, D. Lv, W. Jian, Y. Li, X. Zhang and H. Bao, J. Am. Chem. Soc., 2020, 142, 18014-18021.
- 51 X.-Y. Dong, T.-Y. Zhan, S.-P. Jiang, X.-D. Liu, L. Ye, Z.-L. Li, Q.-S. Gu and X.-Y. Liu, Angew. Chem., Int. Ed., 2021, 60, 2160-2164.
- 52 R. Lu, T. Yang, X. Chen, W. Fan, P. Chen, Z. Lin and G. Liu, J. Am. Chem. Soc., 2021, 143, 14451-14457.
- 53 W. Zhang, F. Wang, S. D. McCann, D. Wang, P. Chen, S. S. Stahl and G. Liu, Science, 2016, 353, 1014-1018.