ChemComm



COMMUNICATION

View Article Online
View Journal | View Issue

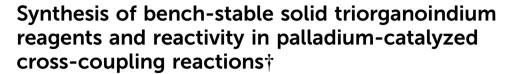


Cite this: *Chem. Commun.*, 2018, **54**, 1453

Received 5th December 2017, Accepted 11th January 2018

DOI: 10.1039/c7cc09344f

rsc.li/chemcomm



José M. Gil-Negrete, Dosé Pérez Sestelo ** and Luis A. Sarandeses **D**

Bench-stable solid triorganoindium compounds have been prepared by coordination with 4-(dimethylamino)pyridine (DMAP). The solid $R_3 ln(DMAP)$ complexes are obtained from the corresponding solution of $R_3 ln$ in quantitative yield and can be stored for up to several weeks. These reagents show excellent reactivity in palladium-catalyzed cross-coupling reactions with organic electrophiles.

In recent years, indium(III) organometallics have become an attractive alternative to classical organometallic species in organic synthesis.¹ In 1999, we discovered the palladium-catalyzed cross-coupling reactions of triorganoindium reagents R₃In,² which is probably the most relevant reaction and whose utility in organic synthesis is continuously increasing.³ In this reaction the R₃In species show high atom efficiency as all three organic groups are transferred from indium to the electrophile with excellent selectivity, high versatility and, in general, low toxicity.⁴ Triorganoindium reagents are commonly prepared by transmetallation from the corresponding organolithium or organomagnesium reagents, although other protocols have also been developed.⁵ A significant limitation for the use of these organometallic species is associated with their preparation and use as solutions, since attempts to isolate and store these reagents led to decomposition.⁶

The preparation of solid-salt stabilized reagents is an interesting research topic that allows the use of organometallic and other nucleophilic species as solid reagents. Organotrifluoroborates, MIDA-boronates and stable siloxanes are useful examples of solid-salt stabilized reagents, whereas among the main-group metal derivatives, organozinc pivalates have emerged as interesting reactive solid species. 10

In the field of indium chemistry, Schumann and co-workers reported an extensive study on the characterization of indium

Centro de Investigaciones Científicas Avanzadas (CICA) and Departamento de Química, Universidade da Coruña, E-15071 A Coruña, Spain.

E-mail: sestelo@udc.es, qfsarand@udc.es

† Electronic supplementary information (ESI) available: Tables S1 and S2, experimental procedures, compound characterization data, and copies of NMR spectra. CCDC 1579360. For ESI and crystallographic data in CIF or other electronic format see DOI: 10.1039/c7cc09344f

organometallics stabilized by intramolecular coordination using nitrogen or phosphorus atoms. ¹¹ The isolation and characterization of allyl and 1-butenylindium halides stabilized by complexation with phosphine and pyridine ligands were also reported by Baba. ^{6,12} Trimethylindium complexes have also been characterized but their reactivity and synthetic utility remains unknown. ^{11,13} Herein, we report the preparation of stable solid triorganoindium compounds stabilized by coordination with 4-(dimethylamino)pyridine (DMAP) and their reactivity in palladium-catalyzed cross-coupling reactions.

Bearing in mind the stabilization of Group 13 derivatives by nitrogen ligands, our research started with the preparation of stable solid triphenylindium complexes by the addition of different pyridines L1-L5 to Ph3In in THF solution and removal of the solvent. In general, this procedure afforded a solid material that could be manipulated in air and whose reactivity was tested in a Pd-catalyzed cross-coupling reaction with 4-bromoacetophenone (1a, Table 1). Initial studies using a 1:2 ratio of Ph3In and DMAP as ligands gave the coupling product (2a) in moderate yield (Table 1, entries 2-6). Interestingly, on using the 1:1 ratio complex (Ph₃In/DMAP) 2a was obtained in 73% yield with 40 mol% of the complex and PdCl₂(PPh₃)₂ (5 mol%) as the catalyst (Table 1, entry 7), while the use of a 50 mol% of the complex led to an excellent 91% yield of 2a (Table 1, entry 8). The use of lower amounts (<50 mol%) of Ph₃In(DMAP) afforded lower yields, probably due to some decomposition of the complex during the process. The stoichiometry of the complex was studied by NMR spectroscopy and a 1:1 ratio of Ph₃In/DMAP was found, whereas the use of larger amounts of DMAP gave rise to an equilibrium between ligated and nonligated DMAP. Additionally, the use of a substoichiometric amount of DMAP (ratio Ph3In/DMAP 1:0.8) resulted in the appearance of benzene due to the decomposition of non-ligated organometallic complexes (Fig. 1).

Accordingly, the addition of DMAP (1 equiv.) to a THF solution of Ph_3In at room temperature for one hour followed by evaporation of the solvent *in vacuo* gave a white solid with the tentative formula $Ph_3In(DMAP)$ ·3LiCl (3, Scheme 1).

Communication ChemComm

Table 1 Ligand optimization studies^a

Entry	L	mol%	L ^b mol%	6 Ph ₃ In ^b	Yield ^c	(%)
1	_	_	40		_	
2	L1	80	40		23	
3	L2	80	40		15	
4	L3	80	40		5	
5	L4	80	40		55	
6	L5	80	40		11	
7	L4	40	40		73	
8	L4	50	50		91	
^		<u> </u>	Me	NMe ₂	\bigcirc N \bigcirc	
	Me	N Me	t-Bu N t-Bu			
L1		L2	L3	L4	L5	
a =				101 6 -	1 -1 -	

 $[^]a$ For experimental details, see the ESI. b Mol% of L and Ph₃In with respect to **1a**. c Isolated yields of the reaction product after column chromatography.

This compound was found to be bench-stable, and was handled in air and used as a solid reagent. In order to characterize this solid, the LiCl was removed by filtration after boiling in dry toluene. This process afforded a compound that was crystallized from toluene/hexane (3:1). X-ray diffraction studies on the pure crystals (3') showed a trigonal pyramidal structure in which the ideal plane formed by the phenyl groups and the indium atom is distorted by the ligand (DMAP) to give an N-In-C dihedral angle of around 100° (Scheme 1). The In-N distance was 2.27 Å and the In-C distance was 2.17 Å. Interestingly, the cross-coupling reaction with 4-bromoacetophenone carried out using the purified crystals (3') afforded the coupling product in an excellent yield (90%) on using only 34 mol% of the solid organometallic reagent and showing the efficient transference of all three organic groups attached to the indium to the electrophile.

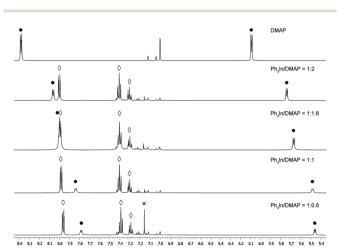
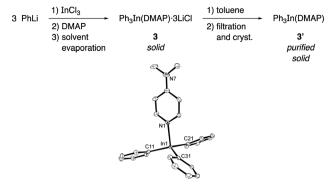


Fig. 1 $Ph_3In(DMAP)$ stoichiometry experiments. • DMAP. \Diamond Ph_3In . \times Benzene (resulting from Ph_3In decomposition).



Scheme 1 Preparation of $Ph_3In(DMAP)$ (3') and ORTEP drawing (showing 40% probability displacement ellipsoids) of the crystal structure of $Ph_3In(DMAP)$. The hydrogen atoms are omitted for clarity. CCDC 1579360.†

Having successfully prepared the complex $Ph_3In(DMAP)$, the protocol was applied to other triorganoindium species and the reactivity of the resulting complexes was studied in palladium-catalyzed cross-coupling reactions. With this purpose, a series of complexes $R_3In(DMAP) \cdot 3LiCl$ abbreviated as $R_3In(DMAP)$ for clarity were prepared (Table 2) including aromatic and heteroaromatic indium reagents (3–8), a trialkynylindium complex (9) and the tribenzylindium complex (10).

The reactivity of the solid triorganoindium reagents was tested in palladium-catalyzed cross-coupling reactions using common electrophiles under the established conditions reported for R_3 In prepared *in situ* in THF solution. The reaction of the $Ph_3In(DMAP)$ complex (3) with aryl triflate **1b** or aryl bromide **11** proceeded efficiently (92–94%, Table 3). The coupling with other electrophiles such as β -bromostyrene and benzyl bromide also gave the corresponding products **2c-d** in good yields (81–88%). Additionally, the Pd-catalyzed allylic substitution with cinnamyl bromide gave regioselectively the α -substitution product **2e** in excellent yield (87%).

To our delight, other solid derivatives of triarylindium reagents, such as the tri(2-methoxyphenyl)indium(DMAP) (4) and tris(4-trifluoromethylphenyl)indium(DMAP) (3) also reacted efficiently

 Table 2
 Preparation of solid triorganoindium complexes^a

^a LiCl in complexes is omitted for clarity. ^b Prepared from benzylmagnesium bromide.

ChemComm Communication

 Table 3
 Palladium-catalyzed cross-coupling reactions of solid triarylindium
 and triheteroarylindium complexes 3-8 with organic electrophiles^a

R ₃ In(DMAP) +	R'-X -	PdCl ₂ (PPh ₃) ₂ (5 mc	——→ R–R′
3–10 (50 mol%)	1, 11–14 (100 mol%)	THE, Tellux, 121	2, 15–19
O Me		————Me	
2a, 91% (from 1a)	2b , 94	1% (from 11)	2c, 88% (from 12)
92% (from 1b)			OMe Me
2d, 81% (from 13) OMe	2e, 8 MeO	7% (from 14)	15a, 84% (from 1a) MeO
——————————————————————————————————————			
15b , 96% (from 11)	15c,	92% (from 12)	15d, 87% (from 13)
MeO	-3C-(O Me F ₃ C	——————————————————————————————————————
15e, 88% (from 14)	16a,	81% (from 1a)	16b, 86% (from 11)
F ₃ C 420 410 (for 42)	F ₃ C	F ₃ C	
16c, 84% (from 12)	160,	77% (from 13)	16e, 89% (from 14)
0 Me 17a, 93% (from 1a)	17b	Me 95% (from 11)	17c, 71% (from 12)
17a, 93% (IIOIII 1a)	17b,	95% (110111 11)	776, 71% (110111 12)
N 1 1 2 2 2 2 2 2 2 2 2 2 2 2 2 2 2 2 2	N		S Me
17d, 82% (from 13)	17e,	88% (from 14)	18a, 76% (from 1a)
Ne S	(s)		S
18b, 87% (from 11)	18c,	84% (from 12)	18d, 80% (from 13)
		() _N	O Me
18e , 89	% (from 14)	Boo	19a , 85% (from 1a)
	Me	CIN	
Boc 1	9b, 82% (from	11) Boc	19c, 88% (from 12)

^a 1a: 4-bromoacetophenone; 1b: 4-acetylphenyl trifluoromethanesulfonate; **11**: 4-bromotoluene; **12**: β-bromostyrene; **13**: benzyl bromide; 14: cinnamyl bromide.

with the electrophiles 1a and 11-14 to give the corresponding cross-coupling products in good to excellent yields (81-96%, Table 3). In all cases the reaction proceeded under mild reaction conditions and in short reaction times using 50 mol% of the solid indium reagents, thus showing the feasibility of using these compounds in cross-coupling reactions. The presence of DMAP as a ligand does not interfere with the reactivity of the organoindium compound since the yields are comparable to those obtained in reactions in which the R₃In was generated *in situ* in solution.

Then, we proceeded to study the reactivity of the solid heteroaryl indium compounds 6-8. As can be seen from the

Table 4 Palladium-catalyzed cross-coupling reactions of solid alkynylindium complex 9 with organic electrophiles

results in Table 3, coupling reactions between these compounds and electrophiles 1a and 11-14 also proceeded in good yields (71–95%, Table 3) under the same experimental conditions as before. Interestingly, the reactions involving aryl halides and also a vinyl halide, benzyl bromide and an allylic bromide as electrophiles, showed the versatility of the solid indium reagents. Furthermore, the efficient coupling achieved using pyridylindium complex 6 showed that the nitrogen lone pair does not interfere in the complexation process with DMAP and the reactivity remains similar to that of the tripyridylindium in solution.

The reactivity of the solid alkynylindium complex 9 was also studied with aryl and alkenyl halides 1a, 11 and 12 under standard reaction conditions. These coupling reactions also proceeded efficiently to give excellent yields (80-93%, Table 4). Finally, the reactivity of the tribenzylindium(DMAP) complex (10) was tested. In this case, it was found that the coupling reactions with aryl bromide 1a, β-bromostyrene (12) and 2-bromobenzonitrile (21) gave satisfactory yields (58-71%, Table 5). In this case, 10 was prepared from benzylmagnesium bromide.

The synthetic utility of the novel solid triorganoindium species was demonstrated not only in terms of their reactivity but also due to their integrity against decomposition over time. In this respect, Ph₃In(DMAP)·3LiCl (3) was stored on the laboratory bench at room temperature under Ar and the stability of the complex evaluated by means of palladium-catalyzed cross-coupling reactions over time. The results are presented in Table 6 and it can be seen that one month after the preparation of the complex, the solid reagent remained highly reactive (78% yield of 2a, Table 6, entry 6). Interestingly, the use of purified Ph₃In(DMAP)

Table 5 Palladium-catalyzed cross-coupling reactions of solid tribenzylindium(DMAP) complex (10) with organic electrophiles

^{a 1}H NMR yield.

Communication ChemComm

Table 6 Reactivity of complex 1 over time

Entry	Days after the preparation of $Ph_3In(DMAP)$	Yield (%)
1	3	91 ^a
2	5	88^a
3	7	93^{a}
4	14	84^a
5	21	82^a
6	28	78^{a}
7	45	95^{b}

 $[^]a$ Reactions with non-purified $\rm Ph_3In(DMAP)\cdot 3LiCl$ (3). b Reaction with purified $\rm Ph_3In(DMAP)$ (3').

(3', without LiCl) gave compound 2a in 95% yield after 45 days. The other organoindium complexes prepared in this study generally show high stabilities under Ar at room temperature. The stability ranges from weeks for 4 and 7, days in the case of 5, 9 and 10, and >6 h for the nitrogen heterocyclic derivatives 6 and 8 (tested by studying a Pd-catalyzed cross-coupling reaction, Table S1, ESI†).

In general, the use of organoindium species is limited to ethers as solvents, and to their preparation from the corresponding organolithium or organomagnesium reagents. For this reason, we studied the reactivity of the solid-stable R_3 In complexes in non-ethereal solvents. The palladium-catalyzed coupling reaction of $Ph_3In(DMAP)$ with 1a in various solvents, such as toluene, chloroalkanes or DMF, generally afforded good yields of the coupling product 2a (45–93%, Table S3, entries 2–6, ESI†).

In conclusion, a variety of bench-stable solid triorganoindium reagents have been prepared by complexation with DMAP in a 1:1 stoichiometry. The stability of the R_3 In complexes ranges from days to weeks depending on the nature of the R groups. These reagents reacted with organic electrophiles under palladium catalysis to afford the coupling products in good yields. Interestingly, only 50 mol% of the solid organometallic reagent is necessary to complete the reactions. Other solvents can be used in the coupling reactions and this demonstrates the versatility and utility of these solid reagents. Further studies on the isolation of new complexes and their applications in synthesis are underway and will be published in due course.

We are grateful to the Spanish Ministerio de Economía y Competitividad (CTQ2015-68369-P), Xunta de Galicia (GRC2014/042) and EDRF funds for financial support. We also thank Dr Antonio L. Llamas-Díaz (RIAIDT, Universidade de Santiago de Compostela, Spain) for the X-ray structure analysis.

Conflicts of interest

There are no conflicts to declare.

Notes and references

- 1 (a) Z.-L. Shen, S.-Y. Wang, Y.-K. Chok, Y.-H. Xu and T.-P. Loh, Chem. Rev., 2013, 113, 271; (b) K. Zhao, L. Shen, Z.-L. Shen and T.-P. Loh, Chem. Soc. Rev., 2017, 46, 586.
- 2 (a) I. Pérez, J. Pérez Sestelo and L. A. Sarandeses, Org. Lett., 1999, 1, 1267; (b) I. Pérez, J. Pérez Sestelo and L. A. Sarandeses, J. Am. Chem. Soc., 2001, 123, 4155; (c) R. Riveiros, D. Rodríguez, J. Pérez Sestelo and L. A. Sarandeses, Org. Lett., 2006, 8, 1403; (d) Á. Mosquera, M. A. Pena, J. Pérez Sestelo and L. A. Sarandeses, Eur. J. Org. Chem., 2013, 2555; (e) M. Mato, C. Pérez-Caaveiro, L. A. Sarandeses and J. Pérez Sestelo, Adv. Synth. Catal., 2017, 359, 1388, and references therein.
- 3 (a) K. Takami, H. Yorimitsu, H. Shinokubo, S. Matsubara and K. Oshima, Org. Lett., 2001, 3, 1997; (b) P. H. Lee, S.-Y. Sung and K. Lee, Org. Lett., 2001, 3, 3201; (c) K. Lee, D. Seomoon and P. H. Lee, Angew. Chem., Int. Ed., 2002, 41, 3901; (d) U. Lehmann, S. Awasthi and T. Minehan, Org. Lett., 2003, 5, 2405; (e) Y.-H. Chen, M. Sun and P. Knochel, Angew. Chem., Int. Ed., 2009, 48, 2236; (f) Z.-L. Shen, K. K. K. Goh, H.-L. Cheong, C. H. A. Wong, Y.-C. Lai, Y.-S. Yang and T.-P. Loh, J. Am. Chem. Soc., 2010, 132, 15852; (g) D. Lee, T. Ryu, Y. Park and P. H. Lee, Org. Lett., 2014, 16, 1144; (h) S. Kim, C.-E. Kim, B. Seo and P. H. Lee, Org. Lett., 2014, 16, 5552; (i) S. Thapa, S. K. Gurung, D. A. Dickie and R. Giri, Angew. Chem., Int. Ed., 2014, 53, 11620; (j) Y. Park, J. Min, D. Eom and P. H. Lee, Org. Lett., 2015, 17, 3934.
- 4 J. Burgess, Chem. Soc. Rev., 1996, 25, 85.
- 5 (a) J. L. W. Pohlmann, F. E. Brinckman, G. Tesi and R. E. Donadio, Z. Naturforsch., B: J. Chem. Sci., 1965, 20, 5; (b) H. C. Clark and A. L. Pickard, J. Organomet. Chem., 1967, 8, 427; (c) E. Font-Sanchis, Á. Sastre-Santos and F. Fernández-Lázaro, Dalton Trans., 2009, 2470; (d) Z.-L. Shen, K. K. K. Goh, Y.-S. Yang, Y.-C. Lai, C. H. A. Wong, H.-L. Cheong and T.-P. Loh, Angew. Chem., Int. Ed., 2011, 50, 511; (e) L. Adak and N. Yoshikai, J. Org. Chem., 2011, 76, 7563; (f) S. Bernhardt, Z.-L. Shen and P. Knochel, Chem. Eur. J., 2013, 19, 828.
- 6 M. Yasuda, M. Haga and A. Baba, Organometallics, 2009, 28, 1998.
- 7 (a) G. A. Molander and N. Ellis, Acc. Chem. Res., 2007, 40, 275;
 (b) G. A. Molander, J. Org. Chem., 2015, 80, 7837.
- 8 J. Li, A. S. Grillo and M. D. Burke, Acc. Chem. Res., 2015, 48, 2297.
- D. Martinez-Solorio, B. Melillo, L. Sanchez, Y. Liang, E. Lam,
 K. N. Houk and A. B. Smith III, J. Am. Chem. Soc., 2016, 138, 1836.
- 10 Selected references: (a) S. Bernhardt, G. Manolikakes, T. Kunz and P. Knochel, Angew. Chem., Int. Ed., 2011, 50, 9205; (b) J. R. Colombe, S. Bernhardt, C. Stathakis, S. L. Buchwald and P. Knochel, Org. Lett., 2013, 15, 5754; (c) M. Ellwart and P. Knochel, Angew. Chem., Int. Ed., 2015, 54, 10662; (d) Y.-H. Chen, C.-P. Tüllmann, M. Ellwart and P. Knochel, Angew. Chem., Int. Ed., 2017, 56, 9236–9239.
- 11 Representative references: (a) H. Schumann, U. Hartmann, W. Wassermann, A. Dietrich, F. H. Görlitz, L. Pohl and M. Hostalek, Chem. Ber., 1990, 123, 2093; (b) H. Schumann, J. Kaufmann, B. C. Wassermann, F. Girgsdies, N. Jaber and J. Blum, Z. Anorg. Allg. Chem., 2002, 628, 971; (c) H. Schumann, F. Girgsdies, B. Heymer, J. Kaufmann, C. Marschall and W. Wassermann, Z. Anorg. Allg. Chem., 2007, 633, 2268
- 12 (a) M. Yasuda, M. Haga and A. Baba, Eur. J. Org. Chem., 2009, 5513; (b) M. Yasuda, M. Haga, Y. Nagaoka and A. Baba, Eur. J. Org. Chem., 2010, 5359; (c) K. Kiyokawa, M. Yasuda and A. Baba, Organometallics, 2011, 30, 2039.
- 13 (a) D. C. Bradley, H. Dawes, D. M. Frigo, M. B. Hursthouse and B. Hussain, J. Organomet. Chem., 1987, 325, 55; (b) K. M. Coward, A. C. Jones, A. Steiner, J. F. Bickley, L. M. Smith and M. E. Pemble, J. Chem. Soc., Dalton Trans., 2001, 41; (c) F. Thomas, T. Bauer, S. Schulz and M. Nieger, Z. Anorg. Allg. Chem., 2003, 629, 2018; (d) X. Tian, R. Fröhlich, T. Pape and N. W. Mitzel, Organometallics, 2005, 24, 5294.
- 14 (a) L. Baker and T. Minehan, J. Org. Chem., 2004, 69, 3957;
 (b) D. Rodríguez, J. Pérez Sestelo and L. A. Sarandeses, J. Org. Chem., 2004, 69, 8136;
 (c) R. Riveiros, R. Tato, J. Pérez Sestelo and L. A. Sarandeses, Eur. J. Org. Chem., 2012, 3018.