## Journal of Materials Chemistry A



## **PAPER**

View Article Online
View Journal | View Issue



Cite this: J. Mater. Chem. A, 2023, 11, 13016

# Anion-polarisation-directed short-range-order in antiperovskite Li<sub>2</sub>FeSO†

Samuel W. Coles, \*\*D\*\*\* \*\*D\*\* \*\*D\*\*

Short-range ordering in cation-disordered cathodes can have a significant effect on their electrochemical properties. Here, we characterise the cation short-range order in the antiperovskite cathode material Li<sub>2</sub>FeSO, using density functional theory, Monte Carlo simulations, and synchrotron X-ray pairdistribution-function data. We predict partial short-range cation-ordering, characterised by favourable OLi<sub>4</sub>Fe<sub>2</sub> oxygen coordination with a preference for polar cis-OLi<sub>4</sub>Fe<sub>2</sub> over non-polar trans-OLi<sub>4</sub>Fe<sub>2</sub> configurations. This preference for polar cation configurations produces long-range disorder, in agreement with experimental data. The predicted short-range-order preference contrasts with that for a simple point-charge model, which instead predicts preferential trans-OLi<sub>4</sub>Fe<sub>2</sub> oxygen coordination and corresponding long-range crystallographic order. The absence of long-range order in Li<sub>2</sub>FeSO can therefore be attributed to the relative stability of cis-OLi<sub>4</sub>Fe<sub>2</sub> and other non-OLi<sub>4</sub>Fe<sub>2</sub> oxygencoordination motifs. We show that this effect is associated with the polarisation of oxide and sulfide anions in polar coordination environments, which stabilises these polar short-range cation orderings. We propose that similar anion-polarisation-directed short-range-ordering may be present in other heterocationic materials that contain cations with different formal charges. Our analysis illustrates the limitations of using simple point-charge models to predict the structure of cation-disordered materials, where other factors, such as anion polarisation, may play a critical role in directing both short- and longrange structural correlations

Received 28th December 2022 Accepted 11th April 2023

DOI: 10.1039/d2ta10037a

rsc.li/materials-a

#### 10th anniversary statement

We wish to congratulate the *Journal of Materials Chemistry A* on its 10 year anniversary. The continued development of novel energy materials combined and an increased understanding of their key chemical properties are critical elements in the development of a green and sustainable energy future. For the past 10 years, the *Journal of Materials Chemistry A* has provided a home for papers reporting diverse aspects of energy materials research. These papers have introduced new materials, have changed our understanding of existing classes of materials, and have steered how we think and enquire as scientific researchers. We congratulate the editorial team on their achievement, and look forward to a further 10 years of reading and contributing to the *Journal of Materials Chemistry A*.

## Introduction

Crystallographically disordered materials, in which two or more heteroatomic species are distributed over otherwise equivalent sites, find use in several applications, <sup>1,2</sup> including solar cells, <sup>3-7</sup> hydrogen storage, <sup>8,9</sup> and lithium-ion batteries. <sup>10-14</sup> The material properties of crystallographically disordered systems depend not only on their stoichiometry and crystal structure, but also on the short-range configuration of their disordered heteroatoms. <sup>1,2,15,16</sup> One such example is provided by cation-disordered lithium-ion cathode materials, in which the short-range cation configuration controls lithium-transport rates, charge and discharge behaviour, and redox properties. <sup>10,14,16-18</sup>

<sup>&</sup>quot;Department of Chemistry, University of Bath, Claverton Down, BA2 7AY, UK. E-mail: swc57@bath.ac.uk; b.j.morgan@bath.ac.uk

<sup>&</sup>lt;sup>b</sup>The Faraday Institution, Quad One, Harwell Science and Innovation Campus, Didcot, OX11 ORA. UK

Department of Chemistry, University of Oxford, Inorganic Chemistry Laboratory, Oxford OX1 3QR, UK

<sup>&</sup>lt;sup>4</sup>ISIS Neutron and Muon Source, STFC Rutherford Appleton Laboratory, Didcot OX11 OQX, UK

<sup>\*</sup>Department of Materials Science and Engineering, University of Sheffield, Sheffield S1 3JD, UK

Department of Chemistry, University College London, London WC1H 0AJ, UK

<sup>&</sup>lt;sup>g</sup>Department of Materials, University of Oxford, Oxford, OX1 3PH, UK

<sup>†</sup> Electronic supplementary information (ESI) available. See DOI: https://doi.org/10.1039/d2ta10037a

A full understanding of heteroatomic materials requires both an accurate description of their short-range structures and an understanding of the physical principles that promote or inhibit specific short-range orderings. Such mechanistic understanding is particularly valuable for technologically relevant materials, where targeted synthesis protocols that promote or inhibit particular local structure motifs may allow the optimisation of key material properties.

While many anion-disordered heteroanionic materials have been structurally well-characterised, 1,2,19-22 cation-disordered heterocationic materials have been generally less studied. For heteroanionic materials, various general design rules have been proposed to explain particular examples of partial or full anionordering, based on electronic, strain, or electrostatic effects. 1,2,15,20 For heterocationic materials, however, the factors that direct short-range order preferences are less well understood.23

The antiperovskite-structured lithium oxychalcogenides  $(Li_2M)ChO$  (M = a transition metal; Ch = S, Se) are one family of cation-disordered materials that have been proposed as highcapacity cathodes for lithium-ion batteries.24-28 The most promising of these is the oxysulfide Li<sub>2</sub>FeSO, <sup>24-26</sup> which has a first-cycle capacity of 275 mA h  $\rm g^{-1}$  at C/10. The practical use of Li<sub>2</sub>FeSO as a cathode material is limited by capacity-fade on cycling, associated with progressive amorphisation.28 The underlying mechanism of this cycling-induced amorphisation remains unclear; in part, because the atomic structure of pristine Li<sub>2</sub>FeSO is not yet fully characterised.

Cubic antiperovskites, such as Li<sub>2</sub>FeSO, are charge-inverted structural analogues of the well-known conventional cubic perovskites. In Li<sub>2</sub>FeSO (space group  $Pm\bar{3}m$ ;  $a = 3.914 \text{ Å (ref.}^{24})$ ), sulfur occupies the 12-coordinate Wyckoff 1b site, oxygen occupies the 6-coordinate Wyckoff 1a site, and lithium and iron occupy the Wyckoff 3d sites in a 2:1 Li:Fe ratio (Fig. 1). Previous diffraction studies of Li<sub>2</sub>FeSO have shown an absence of cation ordering at long ranges, 24,25 leading to the assignment of Li and Fe as randomly distributed over the available Wyckoff 3d sites.24 While a "fully random" cation-distribution is consistent with the previous experimental diffraction data,24,25 alternative structural models with some preferential shortrange order but no long-range order would also be compatible. For mixed Li/Fe systems, such as Li<sub>2</sub>FeSO, some degree of

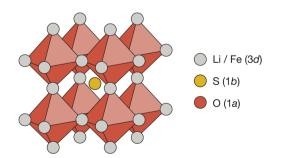


Fig. 1 The reported antiperovskite structure (space group  $Pm\bar{3}m$ ) of Li<sub>2</sub>FeSO.<sup>24</sup> Oxygen occupies the 6-coordinate octahedral Wyckoff 1a site. Sulfur occupies the 12-coordinate Wyckoff 1a site. Lithium and iron are distributed over the Wyckoff 3d sites in a 2:1 ratio.

short-range order might in fact be expected: Fe2+ ions have a higher formal charge than Li<sup>+</sup> ions, and simple electrostatic arguments predict that cation configurations that maximise Fe-Fe separations should be energetically favoured, resulting in some form of short-range, and possibly also long-range, cation ordering.

While previous experimental data have been interpreted as evidence of random Li/Fe distribution in Li<sub>2</sub>FeSO,<sup>24</sup> computational studies of Li<sub>2</sub>FeSO have predicted that different Li/Fe configurations give different structural energies, 26,29 indicating a preference for some specific cation configurations. This apparent inconsistency raises the question of whether the Li/Fe cation distribution in Li2FeSO does in fact demonstrate preferential short-range order, and, if so, what form this takes. Secondly, if Li<sub>2</sub>FeSO does indeed exhibit short-range cation order, what is the physical origin of this cationic ordering, and can this be explained by, for example, simple models of pointcharge electrostatics?26

To characterise the short-range order in Li<sub>2</sub>FeSO, we have performed density functional theory (DFT) calculations, clusterexpansion-based Monte Carlo sampling, and X-ray total scattering experiments and pair-distribution function (PDF) analysis. Our computational model predicts partial short-range ordering, characterised by a strong preference for OLi4Fe2 oxygen-coordination, with a weaker preference for cis-OLi<sub>4</sub>Fe<sub>2</sub> over trans-OLi<sub>4</sub>Fe<sub>2</sub> oxygen-coordination. To validate this structural model, we have compared simulated pair-distribution functions (PDFs) against our experimental PDF data. Our DFT-derived computational model gives better agreement with the experimental data than models generated assuming either a random Li/Fe distribution or using the ground-state structure from a simple point-charge electrostatic model.

We find that Li/Fe configurations that give polar anioncoordination are stabilised relative to configurations that give non-polar-anion coordination, when compared to the energy ranking predicted by a simple point-charge electrostatic model. The stabilisation of polar Li/Fe configurations can be understood as a consequence of anions with polar coordination being electronically polarised, which lowers the net electrostatic energy for these configurations. We attribute this anion-polarisation-induced cationic short-range order in Li2FeSO as a consequence of high anion polarisabilities combined with a capacity for highly polar local cation configurations, and we expect this effect to be generally applicable in cation-disordered materials where the cations have different formal charges.

Finally, we discuss the role of preferential short-range order on the presence or absence of long-range order, and characterise this in terms of the configurational density of states and the temperature dependence of short- and long-range order parameters. Preferential cis-OLi<sub>4</sub>Fe<sub>2</sub> oxygen coordination, as predicted by our DFT calculations, means that neighbouring pairs of OLi<sub>4</sub>Fe<sub>2</sub> octahedra are configurationally underconstrained, and can adopt various different relative orientations. This produces long-range disorder, in agreement with experimental diffraction data, and is associated with a continuous density of states and short- and long-range order parameters that vary continuously at any non-zero temperature. In contrast,

preferential trans-OLi $_4$ Fe $_2$  oxygen coordination fully constrains the relative orientations of neighbouring OLi $_4$ Fe $_2$  pairs in two dimensions, producing long-range order. In this case, short-and long-range order parameters show strong ordering to relatively high temperatures before undergoing a more sudden change to partial disorder, characteristic of a formal order-disorder transition.

Beyond the specific case of  $\mathrm{Li}_2\mathrm{FeSO}$ , our results demonstrate how going beyond simple point-charge models can be necessary to understand local structure in such cation-disordered materials, and highlight the role of anion polarisation in directing short-range order, and consequently the presence or absence of long-range order, in these materials.

## Results and discussion

## Quantifying short-range order in Li<sub>2</sub>FeSO

The degree to which  ${\rm Li_2FeSO}$  exhibits cationic short-range order can be quantified by considering the relative probabilities of different competing cation configurations. Here, we consider the set of  $[{\rm Li_xFe_{6-x}}]$  oxygen coordination environments as a descriptor of possible short-range ordering. To sample the different local configurations expected in as-synthesised Li<sub>2</sub>-FeSO, we first parametrise a cluster-expansion (CE) model from a set of DFT calculations with different {Li,Fe} configurations (see the Computational methods section for details), and then use the resulting DFT-CE model to perform a Monte Carlo simulation in a  $8\times8\times8$  supercell. The relative probabilities of competing  ${\rm OLi_xFe_{6-x}}$  coordination environments are obtained directly from analysis of the Monte Carlo simulation trajectory.

Our DFT-CE model (Fig. 2(a)) predicts that the most likely oxygen coordination is OLi<sub>4</sub>Fe<sub>2</sub>, which accounts for 65% of the oxygen environments. Within this preferential OLi<sub>4</sub>Fe<sub>2</sub> coordination, 81% of oxygen coordination environments are *cis*-OLi<sub>4</sub>Fe<sub>2</sub> and 19% are *trans*-OLi<sub>4</sub>Fe<sub>2</sub>. We also predict moderate amounts of OLi<sub>3</sub>Fe<sub>3</sub> and OLi<sub>5</sub>Fe<sub>2</sub> oxygen-coordination, with the OLi<sub>3</sub>Fe<sub>3</sub> environments divided 71:29 into *fac* and *mer* configurations.

For a fully random arrangement of Li and Fe, the corresponding oxygen-coordination probability distribution is a binomial distribution with p = 2/3 and n = 6 (Fig. 2(b)). This

distribution is visually distinct from that obtained from our Monte Carlo simulations, demonstrating the existence of shortrange order in the DFT-parametrised computational model.

The preferential  $OLi_4Fe_2$  coordination predicted by Monte Carlo simulation is consistent with the predictions of simple point-charge electrostatics. Coordination environments that give "local electroneutrality" are generally expected to be favoured, as expressed by Pauling's second rule.<sup>30</sup> Assuming formal oxidation states, for corner-sharing  $O^2[Li_x^+Fe_{6-x}^{2+}]$  octahedra local electroneutrality is achieved when x=4, corresponding to the preferential  $OLi_4Fe_2$  coordination predicted by our DFT-CE model.

While a simple point-charge electrostatic model is consistent with preferential OLi<sub>4</sub>Fe<sub>2</sub> coordination, this model also predicts trans-OLi<sub>4</sub>Fe<sub>2</sub> as favoured over cis-OLi<sub>4</sub>Fe<sub>2</sub>. Considering Fe and Li as point-charges with formal 2+ and 1+ charges, respectively, that occupy ideal Wyckoff 3d crystallographic sites, the electrostatic energy of a OLi<sub>4</sub>Fe<sub>2</sub> octahedron is minimised when the Fe ions maximise their separation by occupying opposing octahedral vertices in a trans configuration. Indeed, the ground state for an on-site point-charge model is comprised of 100% trans-OLi<sub>4</sub>Fe<sub>2</sub> coordination. At non-zero temperatures, entropic contributions mean some proportion of non-trans-OLi<sub>4</sub>Fe<sub>2</sub> oxygen coordination is expected. Yet even at relatively high temperatures, a simple point-charge model predicts a strong preference for trans-OLi<sub>4</sub>Fe<sub>2</sub> over cis-OLi<sub>4</sub>Fe<sub>2</sub> oxygen coordination—for a formal-charge on-site point-charge model for Li<sub>2</sub>-FeSO with relative permittivity  $\varepsilon_r = 4.78$  at T = 1025 K (Fig. 2(c)), the predicted trans: cis OLi<sub>4</sub>Fe<sub>2</sub> ratio is 69: 31. Even in the hightemperature limit, where the point-charge model recovers the fully random model distribution, the ratio of OLi<sub>4</sub>Fe<sub>2</sub> trans versus cis environments is 25:75, and never reaches the ratio of 19:81 trans- to cis-OLi<sub>4</sub>Fe<sub>2</sub> predicted by the DFT-CE model at 1025 K.

To validate our DFT-CE model, we compared the pair distribution function (PDF) obtained from X-ray total scattering of Li<sub>2</sub>FeSO to simulated PDFs for (a) the DFT-CE model, (b) the RANDOM model, and (c) the 100% *trans*-OLi<sub>4</sub>Fe<sub>2</sub> structure that would be obtained from a simple point-charge electrostatic ranking of all possible Li/Fe configurations (Fig. 3). The best quality-of-fit is obtained for the DFT-CE model ( $R_w = 14.03\%$ ),

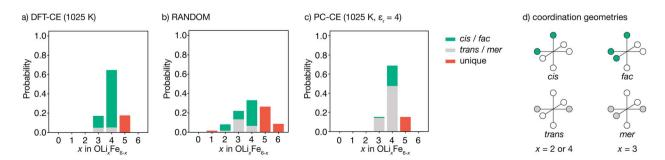
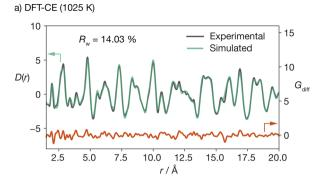
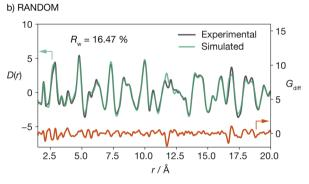
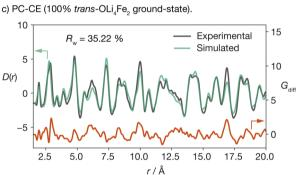


Fig. 2 (a–c) Oxygen coordination environment probability distributions for  $Li_2$ FeSO for (a) a density-functional theory derived cluster expansion model (DFT-CE), from Monte Carlo simulations at 1025 K, (b) random Li/Fe positions (RANDOM), and (c) an on-site point-charge cluster expansion model (PC-CE), from Monte Carlo simulations at 1025 K. (d) Schematic of *cis versus trans* (top) and *fac versus mer* (bottom) pseudo-octahedral coordination environments.







Comparison of pair-distribution functions (PDFs) obtained from X-ray total scattering and simulated PDF data for Li<sub>2</sub>FeSO for structural models generated for (a) the DFT-fitted cluster-expansion model (DFT-CE), (b) the RANDOM model, and (c) the PC-CE point-charge model

versus  $R_{\rm w}=16.47\%$  for the RANDOM model, and  $R_{\rm w}=35.22\%$ for the ground-state point-charge model. The particularly poor quality-of-fit for the 100% trans-OLi<sub>4</sub>Fe<sub>2</sub> point-charge groundstate illustrates how a simple ranking of structures based on point-charge electrostatic energies would predict a structure that is incompatible with the experimental PDF data at short range (<20 Å).

The oxygen-coordination populations obtained from the DFT-derived cluster expansion model indicate that, on average, structures with cis-OLi<sub>4</sub>Fe<sub>2</sub> are lower in energy than those with trans-OLi<sub>4</sub>Fe<sub>2</sub> coordination. To better characterise the relative energies of competing OLi<sub>4</sub>Fe<sub>2</sub> cation configurations as a function of the proportion of cis-versus trans-OLi<sub>4</sub>Fe<sub>2</sub> oxygen coordination, we calculated the energies of all symmetryinequivalent 2 × 2 × 2 supercells containing only Li<sub>4</sub>Fe<sub>2</sub>

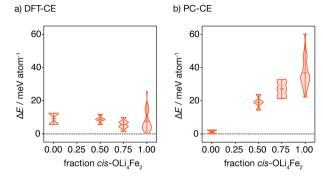


Fig. 4 Distributions of structural energies for all  $2 \times 2 \times 2$  structures consisting solely of OLi<sub>4</sub>Fe<sub>2</sub> oxygen coordination environments, calculated using (a) the DFT-CE DFT-fitted cluster expansion model, and (b) the PC-CE point-charge model. For each model, the distributions are subdivided according to the fraction of cis- versus trans-OLi<sub>4</sub>Fe<sub>2</sub> octahedra in each structure.

oxygen-coordination—i.e., every oxygen is coordinated by Li<sub>4</sub>Fe<sub>2</sub> in either a cis or trans configuration.

Fig. 4(a) shows the distribution of these energies, relative to the ground-state, grouped by the proportion of cis oxygen coordination environments in each structure. The lowest energy structure has 100% cis-OLi<sub>4</sub>Fe<sub>2</sub> coordination, as expected from the oxygen-coordination probabilities obtained from Monte Carlo simulation. Interestingly, the highest energy structure containing only OLi<sub>4</sub>Fe<sub>2</sub> coordination also has 100% cis-oxygen coordination. This suggests the existence of a more complex relationship between cation configuration and energy than a simple preference for cis-versus trans-oxygen-coordination.

Fig. 4(b) shows the equivalent distribution of energies for all 100% OLi<sub>4</sub>Fe<sub>2</sub> 2 × 2 × 2 supercells for the point-charge model ( $\varepsilon_{\rm r}=4.78$ ). Here, the lowest energy structures are 100% trans-OLi4Fe2, and the energy generally increases with increasing proportion of cis-OLi<sub>4</sub>Fe<sub>2</sub> coordination, as expected.

## Dipolar stabilisation of polar anion coordination

To better understand the physical origin of the energy variation between structures with different OLi<sub>4</sub>Fe<sub>2</sub> configurations, we performed further DFT calculations on three exemplar OLi<sub>4</sub>Fe<sub>2</sub>  $2 \times 2 \times 2$  configurations: the lowest energy all-trans structure, the highest energy all-cis structure, and the lowest energy all-cis structure. These three structures are shown schematically in Fig. 5, with their corresponding cation configurations around oxygen and sulfur.

In our analysis, we consider two possible contributions to the total energy that are not accounted for in a simple pointcharge electrostatic model. First, anions with polar coordination can move off their formal positions to give some shorter anion-cation distances, potentially resulting in stronger anioncation interactions. Second, anions with polar coordination will be electronically polarised, and these anion dipoles will lower the net electrostatic energy of the system relative to a simple sum over point-charge Coulomb terms. This polarisationstabilisation effect is potentially more significant in heterocationic materials, such as Li<sub>2</sub>FeSO, where the central atom is

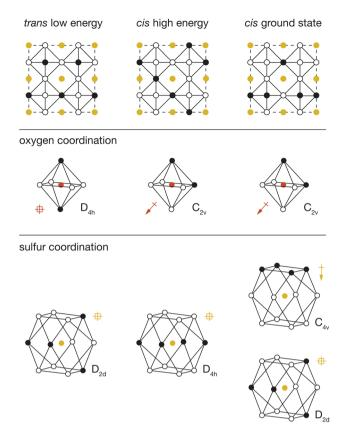


Fig. 5 Illustration of the three structures of interest (top) with their oxygen (middle) and sulfur (bottom) environments shown with them. For the illustrated coordination environments, polar coordination environments are marked with an arrow and non-polar environments are marked with a crossed square.

a relatively more polarisable anion, than in conventional heteroanionic materials, such as  $NbO_2F^{31}$  and  $SrNbO_2N$ , where the central atom is typically a relatively unpolarisable high-formal-charge cation.

For each DFT-optimised structure, we consider the Fe–O and Fe–S distances and the magnitudes of the O and S electronic dipoles (Table 1), which we have calculated from Wannier analysis of the converged DFT calculations. In the *trans* structure, oxygen and sulfur both have non-polar coordination, and corresponding dipole moments of 0.00 e Å. This structure can therefore be considered a reference system in which ionic and electronic polarisation effects are absent. We also obtain

Table 1 Iron anion bond lengths and anion dipoles for the different types of anions in the different structures of interest

Structure	X	r(Fe-X)/Å	$ \mu_{\rm X} /{ m e}$ Å
Trans low-energy	$O_{ m non ext{-}polar}$	1.97	0.00
	S <sub>non-polar</sub>	2.74	0.00
Cis high-energy	O <sub>polar</sub>	1.96	0.41
	S <sub>non-polar</sub>	2.75	0.00
Cis ground-state	O <sub>polar</sub>	1.99	0.33
	Spolar	2.68	0.36
	S <sub>non-polar</sub>	2.73	0.00

reference O-Fe and S-Fe nearest-neighbour distances of 1.97 Å and 2.74 Å respectively.

In the *cis* high-energy structure, the oxygen ions have polar coordination and exhibit a dipole moment of  $\mu_{\rm O}=0.41$  e Å. The sulfur ions have non-polar coordination, and a dipole moment of  $\mu_{\rm S}=0.00$  e Å. The O–Fe nearest-neighbour distance is effectively unchanged from the value for the reference *trans* structure, which suggests that the relative stability of this structure relative to the 100% *trans* structure cannot be attributed to a change in O–Fe distance, and instead is due to the polarisation of oxygen anions in this *cis*-OLi<sub>4</sub>Fe<sub>2</sub>-coordination structure.

In the cis low-energy structure, all the oxygen ions and half the sulfur ions have polar coordination, and the calculated dipole moments for these polar-coordinated anions are  $\mu_{\Omega} =$ 0.33 e Å and  $\mu_S = 0.36$  e Å, respectively. The polarisation of both oxygen and sulfur correlates with the lower energy of this 100% cis-OLi<sub>4</sub>Fe<sub>2</sub> structure relative to the cis high-energy structure. In the cis high-energy structure, only the oxygen anions are polarised. In the cis ground-state structure, half the sulfur anions are also polarised, which provides additional dipole stabilisation, bringing the energy of this structure lower than that of the trans reference. For the cis ground-state structure, the O-Fe nearest-neighbour distance again is effectively unchanged from the reference trans value, while the S-Fe nearestneighbour distance decreases to 2.68 Å. This off-site sulfur displacement potentially further stabilises this structure relative to the reference on-site point-charge model.

In heteroanionic oxyfluorides and oxynitrides, transition metals with polar six-coordinate *cis* or *fac* coordination move off-site to give shorter transition metal–oxygen distances, which stabilises these coordination geometries due to increased transition metal–oxygen covalent bonding.<sup>2,22,32–36</sup> To characterise the degree of covalency in Li<sub>2</sub>FeSO, and whether this varies with different short-range anion–cation coordination configurations, we calculated integrated crystal orbital bond index (ICOBI)<sup>37</sup> values for all adjacent Fe–O pairs in each of our exemplar structures. We obtain values of 0.22 to 0.25 for the three structures, which are indicative of Li<sub>2</sub>FeSO being highly ionic; (see the ESI for details†).

The observation that anions with polar coordination are themselves electronically polarised explains the average increased stability of *cis*-OLi<sub>4</sub>Fe<sub>2</sub> structures relative to *trans*-OLi<sub>4</sub>Fe<sub>2</sub> structures, when comparing DFT-predicted energies to the corresponding energies from the simple-point charge model (Fig. 4). The formation of dipoles lowers the energy of a given structure relative to the corresponding point-charge model energy, which does not account for electronic polarisation. The *cis*-OLi<sub>4</sub>Fe<sub>2</sub> structures have polar oxygen coordination and exhibit strong oxygen polarisation, while the *trans*-OLi<sub>4</sub>Fe<sub>2</sub> structures have non-polar oxygen coordination and corresponding negligible oxygen polarisation. On average, therefore, all *cis*-OLi<sub>4</sub>Fe<sub>2</sub> structures are more stable, relative to the *trans*-

 $<sup>\</sup>ddag$  The ICOBI values reported here are comparable to those of ionic salts, such as LiCl.  $^{_{37}}$ 

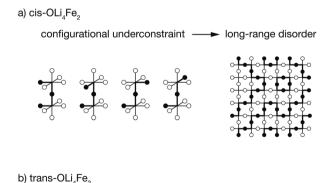
OLi<sub>4</sub>Fe<sub>2</sub> structures, than would be expected from simple pointcharge electrostatics.

In structures where oxygen and sulfur both have polar coordination, both anions are polarised, giving greater net stabilisation relative to the point-charge model. The effect of joint oxygen and sulfur polarisation is highlighted by comparing the relative energies of the cis ground-state and cis high-energy structures described above, predicted by the pointcharge model versus the full DFT calculations. The point-charge model predicts that the cis ground-state structure has a higher energy than the *cis* high-energy structure ( $\Delta E = 36.0$  meV per atom), while the DFT calculations predict that the cis groundstate structure is more stable by  $\Delta E = -25.7$  meV per atom; we attribute this inversion of relative energies between the point-charge model and DFT data to the additional stabilising effect of sulfur polarisation in the cis ground-state structure.

#### Short-range ordering dictates long-range ordering

The results presented above predict that Li<sub>2</sub>FeSO exhibits shortrange order characterised by a dual preference for OLi4Fe2 oxygen coordination and for polar cation coordination around the O and S anions, e.g., cis-OLi<sub>4</sub>Fe<sub>2</sub> over trans-OLi<sub>4</sub>Fe<sub>2</sub>. The preference for polar cation-coordination around the anions is attributed to the capacity for these asymmetrically-coordinated anions to then polarise, with the resulting dipoles lowering the net electrostatic energy for these cation configurations.

These short-range order preferences have a direct effect on the form and degree of long-range order in Li<sub>2</sub>FeSO. The role of preferential short-range order in directing long-range order is illustrated schematically in Fig. 6. This figure shows examples for idealised 100% cis versus 100% trans-OLi<sub>4</sub>Fe<sub>2</sub> coordination,



2D configurational constraint → long-range order (2D)

Fig. 6 Schematic illustrating how (a) cis versus (b) trans-OLi<sub>4</sub>Fe<sub>2</sub> short-range order produces long-range disorder—in the case of an all-cis ground-state—or long-range order—in the case of an all-trans ground state—in the limit of T = 0 K.

i.e., the preferred local ordering as  $T \rightarrow 0$  K for  $OLi_4Fe_2$  as modelled using DFT and as predicted from a simple pointcharge model, respectively.

For a Li/Fe configuration with 100% cis-OLi<sub>4</sub>Fe<sub>2</sub> oxygen coordination, the relative cation configurations around pairs of corner-sharing OLi<sub>4</sub>Fe<sub>2</sub> octahedra are only partially correlated. For any individual cis-OLi<sub>4</sub>Fe<sub>2</sub> octahedron, the neighbouring octahedra can adopt any of four possible configurations that preserve the local cis coordination. This configurational underconstraint<sup>38</sup> means that even in a 100% cis-OLi<sub>4</sub>Fe<sub>2</sub> system, cation site occupations progressively decorrelate with increasing cation-cation separation. At long range the Fe and Li site occupations are fully uncorrelated (Fig. 6(a)), mirroring the lack of long-range cation order observed in diffraction experiments.24,25

The configurational underconstraint exhibited in a 100% cis-OLi<sub>4</sub>Fe<sub>2</sub> system can be contrasted with the character of a 100% trans-OLi<sub>4</sub>Fe<sub>2</sub> system. For this different short-range order preference, the relative orientation of each trans-OLi4Fe2 coordinated octahedron fully constrains the orientations of four "inplane" neighbouring octahedra (Fig. 6(b)) This short-range configurational constraint enforces long-range cation order in two dimensions; adjacent 2D planes can have mutually parallel or perpendicular relative orientations.§ Hence, a structure comprised of corner-sharing A2B4-octahedra with a short-range preference for trans-coordination is expected to be long-range ordered, while an otherwise equivalent structure with a shortrange preference for cis-coordination is expected to be longrange disordered.¶

This analysis of idealised 100% cis- or trans-OLi<sub>4</sub>Fe<sub>2</sub> systems illustrates that in the limit of T = 0 K, different short-range order preferences are predicted to lead to qualitative differences in the degree of long-range order. In as-synthesised Li2-FeSO we expect a range of local coordination environments, as sampled in our Monte Carlo simulations. The relationship between short-range order and long-range order as a function of configurational temperature can be quantified by considering appropriate short-range and long-range order parameters. Fig. 7(a) and (b) show calculated short-range and long-range order parameters,  $\Phi_{
m SR}$  and  $\Phi_{
m LR}$ , for the DFT-derived DFT-CE cluster expansion model and the on-site point-charge PC-CE model, respectively, calculated as a thermal average over all possible 2  $\times$  2  $\times$  2 Li<sub>2</sub>FeSO supercells. For both models the long-range order parameter is defined as the proportion of collinear Fe-O-Fe units; in a 2  $\times$  2  $\times$  2 supercell this is equivalent to long-range Fe-O-Fe-O-Fe ordering. The short-range order parameter in each case is defined as the proportion of cis or trans OLi<sub>4</sub>Fe<sub>2</sub> units in the DFT-CE and PC-CE models,

<sup>§</sup> The lowest energy 100% trans-OLi<sub>4</sub>Fe<sub>2</sub> configuration for both the DFT-CE and PC-CE models corresponds to perpendicular Fe-O-Fe chains in each alternating 2D plane, which maximises the distance between Fe-Fe pairs in these adjacent

<sup>¶</sup> This effect, where the geometry of structural building blocks dictates the degree and form of long-range order in different materials, has previously been discussed by Overy et al. in the context of generalised ice rules.39 The all-cis and all-trans structures discussed here (Fig. 6) correspond to the C<sub>4</sub>C and C<sub>4</sub>T procrystalline systems, respectively.

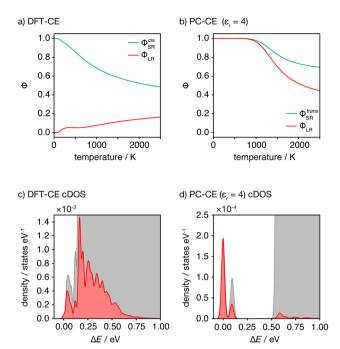


Fig. 7 (a and b) Short- and long-range order parameters,  $\Phi_{SR}$  and  $\Phi_{LR}$  computed as a thermally weighted statistical average over all  $2\times2\times2$  Li $_2$ FeSO supercells for the DFT-CE and PC-CE ( $\epsilon_r=4.78$ ) models. (c and d) Configurational densities of states (cDOS) for all  $2\times2\times2$  Li $_2$ FeSO supercells for the DFT-CE and PC-CE ( $\epsilon_r=4.78$ ) models. Red shading indicates the distribution of thermally accessible states at T=1025 K, computed by Boltzmann-weighting the full cDOS.

respectively, *i.e.*, it is the proportion of oxygen coordination environments that adopt the preferential T=0 K short-range ordering.

For the DFT-CE model, at T=0 K,  $\Phi_{\rm SR}=1$  and  $\Phi_{\rm LR}=0$ , as expected from the discussion above (Fig. 6). As the temperature is increased, the short-range order parameter starts to decrease, even at relatively low temperatures, and the long-range order parameter shows a small increase. These short-range and longrange order parameters continuously decrease and increase, respectively, as the temperature is increased. Even at relatively high temperature, however, the long-range order parameter  $\Phi_{LR}$ is still low, and there is no temperature regime where significant long-range ordering is predicted. In contrast, for the PC-CE  $(\varepsilon_{\rm r}=4.78)$  model, there is strong ordering at both short- and long-ranges until nearly T = 1000 K. Above  $T \approx 1000$  K both order parameters start to decrease. The correlation between  $\Phi_{
m SR}$ and  $\Phi_{LR}$  is expected because of the similarity in how these are defined for this system, and because of the long-range ordering promoted by preferential trans-OLi<sub>4</sub>Fe<sub>2</sub> coordination.

The DFT-CE and PC-CE models therefore show somewhat qualitatively different changes in their short-range order, and hence in their long-range order, as a function of temperature. For the DFT-CE model, any increase in temperature above  $T=0~\rm K$  progressively disrupts the preferential cis-OLi $_4$ Fe $_2$  coordination. For the PC-CE model, however, the short- and long-range order are resistant to thermal disordering up to  $T=1000~\rm K$ . This difference in behaviour can be understood by

comparing the configurational densities of states (cDOS) for these two models (Fig. 7(c) and (d)). The DFT-CE model gives a relatively narrow cDOS. Not all cation configurations are thermally accessible at 1025 K, but the distribution of thermally accessible states forms a continuous distribution that includes a relatively large number of inequivalent cation configurations. For the point-charge PC-CE model, in contrast, the thermally accessible states at 1025 K are largely restricted to a very narrow distribution at low energy that is split off from the other states by a large energy-gap. This low energy peak consists entirely of 100% *trans*-OLi<sub>4</sub>Fe<sub>2</sub> configurations, and we therefore observe strong long-range ordering even at 1025 K, with the sudden onset of disordering above this temperature indicative of a formal order-disorder transition.

## Summary and discussion

Here, we have reported a combined computational and experimental study of cation order in the cation-disordered heterolithium-ion cathode material Li<sub>2</sub>FeSO. computational model predicts that lithium and iron cations in as-synthesised Li<sub>2</sub>FeSO are not randomly distributed, as previously proposed based on experimental diffraction data,24 but instead exhibit partial short-ranged order, characterised by a strong preference for OLi4Fe2 oxygen coordination environments, with a weaker preference for these to be cis-OLi<sub>4</sub>Fe<sub>2</sub> over trans-OLi<sub>4</sub>Fe<sub>2</sub>. This result is supported by experimental X-ray pair-distribution function (PDF) analysis: we show that our computational model gives better agreement with these experimental PDF data than either a fully-random cation distribution, or an ordered structure constructed on the basis of pointcharge electrostatics.

To better understand the physical basis for these short-range order preferences, we performed an analysis of the energies of all possible  $2 \times 2 \times 2$  Li<sub>2</sub>FeSO supercells, using our DFT-derived cluster-expansion model, and compared these results to the corresponding energies predicted by a simple electrostatic model, wherein the Li and Fe cations are treated as point charges fixed at their formal crystallographic positions. This analysis showed that, relative to the simple point-charge model, cation configurations with polar anion coordination, *e.g.*, *cis*-OLi<sub>4</sub>Fe<sub>2</sub>, are stabilised relative to configurations with non-polar anion coordination, *e.g.*, *trans*-OLi<sub>4</sub>Fe<sub>2</sub>.

The stabilisation of polar anion coordination environments in heterocationic Li<sub>2</sub>FeSO is functionally similar to the stabilisation of polar cation coordination environments in heteroanionic transition-metal oxyfluorides and oxynitrides,<sup>2</sup> such as NbO<sub>2</sub>F<sup>31</sup> and SrNbO<sub>2</sub>N.<sup>32</sup>·In Li<sub>2</sub>FeSO, however, this stabilisation of lower-symmetry polar coordination environments appears to have a different physical origin. In transition-metal oxyfluorides and oxynitrides, polar cation coordination environments are stabilised through off-centre displacements of the central transition-metal cation, to give enhanced covalent bonding between the central cation and the coordinating heteroanions.<sup>22,32,34,35</sup> Here, we identify a different mechanism, whereby *anions* with polar heterocationic coordination are electronically polarised, with the resulting dipoles lowering the

net electrostatic energy of the system. We expect this mechanism to be quite general for heterovalent (cations with different formal oxidation states) heterocationic materials. This mechanism of anion-polarisation-mediated stabilisation of polar heterocationic coordination environments requires only that the central ion is polarisable, and that polar coordination configurations of the heterocations produce an electric field. This provides a possible explanation for the difference in physical mechanism responsible for short-range order in Li<sub>2</sub>FeSO versus previously studied heteroanionic transition-metal systems: the central ions in heterocationic materials are softer morepolarisable anions, while in heteroanionic materials the central ions are typically harder less-polarisable high-valence cations.

We have also examined how the precise form of preferential short-range order dictates the presence or absence of long-range order. In Li<sub>2</sub>FeSO, where the preferential short-range ordering gives configurationally underconstrained preferential cis-OLi<sub>4</sub>Fe<sub>2</sub> coordination, there is no long-range cation order, even at T = 0 K. We have contrasted this with the behaviour in a system where short-range ordering is directed purely by pointcharge electrostatics. In this case, the preferential short-range ordering gives configurationally constrained trans-OLi<sub>4</sub>Fe<sub>2</sub> coordination, and at T = 0 K the system is fully long-range ordered. By comparing different models for Li<sub>2</sub>FeSO we show that in the configurationally underconstrained DFT-predicted system, short- and long-range order parameters vary continuously at any non-zero temperature. In contrast, in the configurationally constrained point-charge model, short- and longrange order parameters show strong ordering to relatively high temperatures, before the onset of partial disordering. This temperature dependent onset of disorder is characteristic of a formal order-disorder transition, and can be understood as a consequence of a significant energy gap between fully ordered and disordered structures.

More generally, the results and analysis presented here illustrate how it can be necessary to go beyond simple pointcharge models to predict or understand local structure in cation-disordered materials, and highlight the role of anion polarisation in directing short-range order and consequently explaining the presence or absence of long-range order.

## Methods

## Computational methods

All density functional theory (DFT) calculations were performed using the plane-wave DFT code VASP.40,41 Interactions between core and valence electrons were described using the projectoraugmented-wave (PAW) method,42 with cores of [Mg] for Fe, [He] for O, [Ar] for S, and all electrons treated as valence for Li. We used the GGA functional PBEsol with a Dudarev+*U* correction applied to the Fe d states (GGA+U), with  $U_{\text{Fe,d}} = 5.3 \text{ eV.}^{43} \text{ All}$ calculations used a plane-wave basis-set cut-off of 720 eV. Reciprocal space was sampled using a minimum k-point spacing of 0.25  $\text{Å}^{-1}$ . For each structure, the ionic positions and the cell parameters were relaxed until all atomic forces were less than  $1 \times 10^{-2}$  eV Å<sup>-1</sup>. All calculations were spin-polarised and

were initialised in ferromagnetic configurations, and then allowed to relax without electronic constraint. All calculations remained ferromagnetic during the DFT optimisation.

To quantify anion polarisation in select structures we performed additional post-processing to compute the set of maximally-localised Wannier functions44 using the Wannier90 code. 45 Dipoles on the ions of the cathode material are obtained by associating Wannier centres with ions and calculation of the dipole from the vectors between positively charged ionic cores and the negatively charged ionic centres. Full details are provided in the supporting dataset.56

To allow the computationally efficient evaluation of relative energies of Li<sub>2</sub>FeSO structures with different Li/Fe configurations, we parametrised a cluster-expansion effective Hamiltonian46,47 by fitting to the DFT-calculated energies for 111 Li<sub>2</sub>FeSO configurations, using the ICET and TRAINSTATION packages, 48 with a limit of a maximum of 40 non-zero features. We use the Least Absolute Shrinkage and Selection Operator (LASSO), in combination with recursive feature elimination. The resulting cluster-expansion model gives a cross-validation score of 8 meV per atom. To construct our simple pointcharge model, we fit a second cluster expansion Hamiltonian (PC-CE) to the energies obtained from an Ewald sum with a relative permittivity of  $\varepsilon_r = 4.78$ , for ions with formal charges positioned at their corresponding crystallographic sites. This model was fitted against all symmetry inequivalent arrangements of ions within  $2 \times 1 \times 1$  and  $2 \times 2 \times 1$  supercells.<sup>50</sup> Both cluster expansions were fit using the standard sinusoidal basis function used by ICET, and considered all possible two, three, and four-body terms within cutoffs of 15 Å, 9 Å, and 5 Å respectively. For both cluster expansion models, this fitting procedure gave no non-zero four-body terms (a full description of the fitted cluster-expansion weights is available as GitHub repository information - see Data availability).

To investigate the influence of magnetic ordering on the predictive accuracy of our cluster expansion model, we considered the three exemplar structures discussed in detail in the main manuscript and performed additional calculations imposing antiferromagnetic ordering. For all three calculations, antiferromagnetic (AFM) ordering was predicted to be more stable than ferromagnetic (FM) ordering by between 7 meV per atom and 10 meV per atom, in agreement with the equivalent analysis reported in ref. 29. For our cluster expansion model we are interested in relative energies of different Li/Fe configurations. The change in relative energy for the three test structures produced by using energies with AFM ordering rather then FM ordering is <2 meV per atom (further details are given in the ESI†), which is both much smaller than the cross-validation score for our CE model of 8 meV per atom, and is negligible at our Monte Carlo simulation temperature of 1050 K.

To model the probable distribution of different Li/Fe configurations, we performed lattice Monte Carlo simulations

 $<sup>\</sup>parallel \varepsilon_{\rm r} = 4.78$  is the electronic contribution to the static dielectric constant, calculated using dielectric perturbation theory49 using the HSE06 hybrid functional and a 4  $\times$  4  $\times$  4 k-point grid.

using our parametrised cluster-expansion Hamiltonian, using the mchammer software package. 48 These Monte Carlo simulations were performed in the canonical ensemble for  $8 \times 8 \times 8$ supercells using both the DFT and electrostatic fitted Hamiltonians. Initial configurations were generated at random, and then annealed from 20 000 K to 1025 K, which corresponds to the experimental synthesis temperature, with 500 000 attempted steps (approximately 32.5 MC cycles), followed by a production run at 1025 K of 1000000 attempted steps (approximately 641 MC cycles). Our reference distributions for fully random Li/Fe configurations were generated from a sample of 1000 random arrangements of cations. For the modelling of PDF data we generated  $4 \times 4 \times 4$  supercells using this same procedure, that were then relaxed using DFT using the same protocol as for the initial training set. For PDF modelling of a "random" Li/Fe distribution we used a special guasi-random structure<sup>51</sup> within the same  $4 \times 4 \times 4$  supercell.

The three structures used for comparison with the experimental PDF were generated as follows: the  $4 \times 4 \times 4$  DFT-CE structure was generated from lattice Monte Carlo simulations using the ICET library, following the same MC protocol as described above; the  $4 \times 4 \times 4$  RANDOM structure was generated as a special quasi-random structure using ICET; the ordered *trans*-structure is the electrostatic ground state, as obtained from a full enumeration of all  $2 \times 2 \times 2$  cells, with energies calculated by Ewald summation using PYMATGEN.

#### Synthesis and X-ray total scattering methods

For experimental characterisation, samples of Li<sub>2</sub>FeSO were prepared from stoichiometric amounts of Li<sub>2</sub>O (Alfa Aesar, 99.5%), Fe (Alfa Aesar, 99.9%), and S (Alfa Aesar, 99.5%) using a slightly modified version of the previously reported method.<sup>24</sup> The homogenised reactants were pressed into pellets, transferred in alumina crucibles and sealed within fused silica tubes under vacuum. Deviating from the previously reported procedure, the samples were placed directly in preheated furnaces at 750 °C. The pellets were annealed for 4 h at this temperature, with intermittent grinding, and subsequently quenched in ice water. The resulting product was manually ground to obtain a fine powder. All handling of the starting materials and products was performed under dry inert gas atmosphere in an Arfilled glove box.

X-ray total scattering data were collected at beamline I15-1 at the Diamond Light Source with an X-ray beam of energy 76.69 keV ( $\lambda=0.1617$  Å) and a PerkinElmer XRD 1611 CP3 area detector. Data reduction and normalisation were performed using DAWN<sup>52</sup> and GudrunX<sup>53,54</sup> respectively, with  $Q_{\rm min}=0.5$  Å<sup>-1</sup> and  $Q_{\rm max}=28.0$  Å<sup>-1</sup>. Pair distribution function (PDF) refinements were performed using the PDFgui software. TPDF fits were performed in the range  $1.5 \le r \le 20$  Å the following parameters were refined in each case: scale factor, lattice parameters a, b, and c, atomic correlation factor, and isotropic displacement parameters for each element. A LiFeO<sub>2</sub> disordered rocksalt side phase was identified from conventional Rietveld analysis and was included in the real-space refinements.

## Data and code availability

A dataset containing the inputs and outputs for all the DFT calculations described in this paper is available from the University of Bath Research Data Archive.<sup>56</sup> All code used for analysis of our raw DFT data is available in GitHub (https://doi.org/10.5281/zenodo.7828909). This analysis uses the BSYM,<sup>50</sup> POLYHEDRAL-ANALYSIS,<sup>57</sup> SCIPY,<sup>58</sup> MATPLOTLIB,<sup>59</sup> NUMPY,<sup>60</sup> PYMATGEN,<sup>61</sup> and ASE<sup>62</sup> packages.

## Conflicts of interest

There are no conflicts to declare.

## Acknowledgements

The authors thank the Faraday Institution CATMAT and FutureCat projects (EP/S003053/1, FIRG016, FIRG017) for financial support. This work used the Michael computing cluster (FIRG030), the ARCHER2 UK National Supercomputer Service, with access provided by our membership of the UK's HPC Materials Modelling Consortium (EP/R029431), and the Isambard 2 UK National Tier-2 HPC Service operated by GW4 and the UK Met Office, and funded by EPSRC (EP/T022078/1). The authors acknowledge the Diamond Light Source for allocation of beamtime under proposal number CY27702. BJM thanks the Royal Society for financial support (URF/R/191006). AGS thanks the STFC Batteries Network for an Early Career Researcher Award (ST/R006873/1). HSG and ALG acknowledge funding from the ERC (grant 788144).

## References

- 1 H. Kageyama, K. Hayashi, K. Maeda, J. P. Attfield, Z. Hiroi, J. M. Rondinelli and K. R. Poeppelmeier, Expanding frontiers in materials chemistry and physics with multiple anions, *Nat. Commun.*, 2018, **9**, 772.
- 2 J. K. Harada, N. Charles, K. R. Poeppelmeier and J. M. Rondinelli, Heteroanionic materials by design: Progress toward targeted properties, *Adv. Mater.*, 2019, 31, 1805295.
- 3 D. O. Scanlon and A. Walsh, Bandgap engineering of ZnSnP<sub>2</sub> for high-efficiency solar cells, *Appl. Phys. Lett.*, 2012, **100**, 251911.
- 4 T. D. Veal, N. Feldberg, N. F. Quackenbush, W. M. Linhart, D. O. Scanlon, L. F. J. Piper and S. M. Durbin, Band gap dependence on cation disorder in ZnSnN<sub>2</sub> solar absorber, *Adv. Energy Mater.*, 2015, 5, 1501462.
- 5 W. Chen, D. Dahliah, G.-M. Rignanese and G. Hautier, Origin of the low conversion efficiency in Cu<sub>2</sub>ZnSnS<sub>4</sub> kesterite solar cells: the actual role of cation disorder, *Energy Environ. Sci.*, 2021, 14, 3567.
- 6 Z.-J. Yong, S.-Q. Guo, J.-P. Ma, J.-Y. Zhang, Z.-Y. Li, Y.-M. Chen, B.-B. Zhang, Y. Zhou, J. Shu, J.-L. Gu, L.-R. Zheng, O. M. Bakr and H.-T. Sun, Doping-enhanced short-range order of perovskite nanocrystals for near-unity violet luminescence quantum yield, *J. Am. Chem. Soc.*, 2018, 140, 9942.
- 7 P. Mangelis, A. Aziz, I. da Silva, R. Grau-Crespo, P. Vaqueiro and A. V. Powell, Understanding the origin of disorder in

- kesterite-type chalcogenides  $A_2ZnBQ_4$  (A = Cu, Ag; B = Sn, Ge; Q = S, Se): the influence of inter-layer interactions, Phys. Chem. Chem. Phys., 2019, 21, 19311.
- 8 M. Hirscher, V. A. Yartys, M. Baricco, J. B. von Colbe, D. Blanchard, R. C. Bowman, D. P. Broom, C. E. Buckley, F. Chang, P. Chen, Y. W. Cho, J.-C. Crivello, F. Cuevas, W. I. David, P. E. de Jongh, R. V. Denys, M. Dornheim, M. Felderhoff, Y. Filinchuk, G. E. Froudakis, D. M. Grant, E. M. Gray, B. C. Hauback, T. He, T. D. Humphries, T. R. Jensen, S. Kim, Y. Kojima, M. Latroche, H.-W. Li, M. V. Lototskyy, J. W. Makepeace, K. T. Møller, L. Naheed, P. Ngene, D. Noréus, M. M. Nygård, S. ichi Orimo, Paskevicius, L. Pasquini, D. В. Ravnsbæk, M. V. Sofianos, T. J. Udovic, T. Vegge, G. S. Walker, C. J. Webb, C. Weidenthaler and C. Zlotea, Materials for hydrogen-based energy storage - past, recent progress and future outlook, J. Alloys Compd., 2020, 827, 153548.
- 9 F. Marques, M. Balcerzak, F. Winkelmann, G. Zepon and M. Felderhoff, Review and outlook on high-entropy alloys for hydrogen storage, Energy Environ. Sci., 2021, 14, 5191.
- 10 J. Lee, A. Urban, X. Li, D. Su, G. Hautier and G. Ceder, Unlocking the potential of cation-disordered oxides for rechargeable lithium batteries, Science, 2014, 343, 519.
- 11 R. J. Clément, Z. Lun and G. Ceder, Cation-disordered rocksalt transition metal oxides and oxyfluorides for high energy lithium-ion cathodes, Energy Environ. Sci., 2020, 13, 345.
- 12 N. Minafra, M. A. Kraft, T. Bernges, C. Li, R. Schlem, B. J. Morgan and W. G. Zeier, Local charge inhomogeneity and lithium distribution in the superionic argyrodites  $\text{Li}_6\text{PS}_5X$  (X = Cl, Br, I), Inorg. Chem., 2020, 59, 11009.
- 13 B. J. Morgan, Mechanistic origin of superionic lithium diffusion in anion-disordered Li<sub>6</sub>PS<sub>5</sub>X argyrodites, Chem. Mater., 2021, 33, 2004.
- 14 K. McColl, R. A. House, G. J. Rees, A. G. Squires, S. W. Coles, P. G. Bruce, B. J. Morgan and M. S. Islam, Transition metal migration and O2 formation underpin voltage hysteresis in oxygen-redox disordered rocksalt cathodes, Nat. Commun., 2022, 13, 5275.
- 15 N. Charles, R. J. Saballos and J. M. Rondinelli, Structural diversity from anion order in heteroanionic materials, Chem. Mater., 2018, 30, 3528.
- 16 H. Ji, A. Urban, D. A. Kitchaev, D.-H. Kwon, N. Artrith, C. Ophus, W. Huang, Z. Cai, T. Shi, J. C. Kim, H. Kim and G. Ceder, Hidden structural and chemical order controls lithium transport in cation-disordered rechargeable batteries, Nat. Commun., 2019, 10, 592.
- 17 D.-H. Seo, J. Lee, A. Urban, R. Malik, S. Kang and G. Ceder, The structural and chemical origin of the oxygen redox activity in layered and cation-disordered Li-excess cathode materials, Nat. Commun., 2016, 8, 692.
- 18 Z. Cai, H. Ji, Y. Ha, J. Liu, D.-H. Kwon, Y. Zhang, A. Urban, E. E. Foley, R. Giovine, H. Kim, Z. Lun, T.-Y. Huang, Zeng, Y. Chen, J. Wang, B. D. McCloskey, M. Balasubramanian, R. J. Clément, W. Yang and G. Ceder, Realizing continuous cation order-to-disorder tuning in a class of high-energy spinel-type Li-ion cathodes, Matter, 2021, 4, 3897.

- 19 C. R. Morelock, B. K. Greve, M. Cetinkol, K. W. Chapman, P. J. Chupas and A. P. Wilkinson, Role of anion site disorder in the near zero thermal expansion of tantalum oxyfluoride, Chem. Mater., 2013, 25, 1900.
- 20 G. Pilania, A. Ghosh, S. T. Hartman, R. Mishra, C. R. Stanek and B. P. Uberuaga, Anion order in oxysulfide perovskites: origins and implications, npj Comput. Mater., 2020, 6, 71.
- 21 H. Johnston, A. P. Black, P. Kayser, J. Oró-Solé, D. A. Keen, A. Fuertes and J. P. Attfield, Dimensional crossover of correlated anion disorder in oxynitride perovskites, Chem. Commun., 2018, 54, 5245.
- 22 H. Wolff and R. Dronskowski, First-principles and molecular-dynamics study of structure and bonding in perovskite-type oxynitrides  $ABO_2N$  (A = Ca, Sr, Ba; B = Ta, Nb), I. Comput. Chem., 2008, 29, 2260.
- 23 A. Urban, A. Abdellahi, S. Dacek, N. Artrith and G. Ceder, Electronic-structure origin of cation disorder in transitionmetal oxides, Phys. Rev. Lett., 2017, 119, 176402.
- 24 K. T. Lai, I. Antonyshyn, Y. Prots and M. Valldor, Antiperovskite Li-battery cathode materials, I. Am. Chem. Soc., 2017, 139, 9645.
- 25 D. Mikhailova, L. Giebeler, S. Maletti, S. Oswald, A. Sarapulova, S. Indris, Z. Hu, J. Bednarcik and M. Valldor, Operando studies of antiperovskite lithium battery cathode material Li<sub>2</sub>FeSO, ACS Appl. Energy Mater., 2018, 1, 6593.
- 26 Z. Lu and F. Ciucci, Anti-perovskite cathodes for lithium batteries, J. Mater. Chem. A, 2018, 6, 5185.
- 27 K. T. Lai, I. Antonyshyn, Y. Prots and M. Valldor, Extended chemical flexibility of cubic anti-perovskite lithium battery cathode materials, Inorg. Chem., 2018, 57, 13296.
- 28 M. V. Gorbunov, S. Carrocci, S. Maletti, M. Valldor, T. Doert, S. Hampel, I. G. G. Martinez, D. Mikhailova and N. Gräßler, Synthesis of  $(Li_2Fe_{1-\nu}Mn_{\nu})SO$  antiperovskites comprehensive investigations of (Li2Fe0.5Mn0.5)SO as cathode in Li-ion batteries, Inorg. Chem., 2020, 59, 15626.
- 29 B. Zhu and D. O. Scanlon, Predicting lithium iron oxysulfides for battery cathodes, ACS Appl. Energy Mater., 2022, 5, 575.
- 30 L. Pauling, The principles determining the structure of complex ionic crystals, J. Am. Chem. Soc., 1929, 51, 1010.
- 31 F. J. Brink, R. L. Withers and L. Norén, An electron diffraction and crystal chemical investigation of oxygen/ fluorine ordering in niobium oxyfluoride, NbO2F, J. Solid State Chem., 2002, 166, 73.
- 32 M. Yang, J. Oró-Solé, J. A. Rodgers, A. B. Jorge, A. Fuertes and J. P. Attfield, Anion order in perovskite oxynitrides, Nat. Commun., 2010, 3, 47.
- 33 Y.-I. Kim, P. M. Woodward, K. Z. Baba-Kishi and C. W. Tai, Characterization of the structural, optical, and dielectric properties of oxynitride perovskites AMO<sub>2</sub>N (A = Ba,Sr, Ca; M = Ta, Nb), Chem. Mater., 2004, 16, 1267.
- 34 R. L. Withers, F. Brink, Y. Liu and L. Noren, Cluster chemistry in the solid state: Structured diffuse scattering, oxide/fluoride ordering and polar behaviour in transition metal oxyfluorides, Polyhedron, 2007, 26, 290.
- 35 J. P. Attfield, Principles and applications of anion order in solid oxynitrides, Cryst. Growth Des., 2013, 13, 4623.

- 36 S. H. Porter, Z. Huang, Z. Cheng, M. Avdeev, Z. Chen, S. Dou and P. M. Woodward, Structural and magnetic properties of RTiNO<sub>2</sub> (R = Ce, Pr, Nd) perovskite nitride oxides, *J. Solid State Chem.*, 2015, 226, 279.
- 37 P. C. Müller, C. Ertural, J. Hempelmann and R. Dronskowski, Crystal orbital bond index: Covalent bond orders in solids, *J. Phys. Chem. C*, 2021, **125**, 7959.
- 38 D. A. Keen and A. L. Goodwin, The crystallography of correlated disorder, *Nature*, 2015, **521**, 303.
- 39 A. R. Overy, A. B. Cairns, M. J. Cliffe, A. Simonov, M. G. Tucker and A. L. Goodwin, Design of crystal-like aperiodic solids with selective disorder-phonon coupling, *Nat. Commun.*, 2016, 7, 10445.
- 40 G. Kresse and D. Joubert, From ultrasoft pseudopotentials to the projector augmented-wave method, *Phys. Rev. B: Condens. Matter Mater. Phys.*, 1999, **59**, 1758.
- 41 G. Kresse and J. Hafner, *Ab initio* molecular-dynamics simulation of the liquid-metal-amorphous-semiconductor transition in germanium, *Phys. Rev. B: Condens. Matter Mater. Phys.*, 1994, 49, 14251.
- 42 P. E. Blöchl, Projector augmented-wave method, *Phys. Rev. B: Condens. Matter Mater. Phys.*, 1994, **50**, 17953.
- 43 L. Wang, T. Maxisch and G. Ceder, Oxidation energies of transition metal oxides within the GGA+*U* framework, *Phys. Rev. B: Condens. Matter Mater. Phys.*, 2006, 73, 195107.
- 44 N. Marzari, A. A. Mostofi, J. R. Yates, I. Souza and D. Vanderbilt, Maximally localized Wannier functions: Theory and applications, *Rev. Mod. Phys.*, 2012, **84**, 1419.
- 45 G. Pizzi, V. Vitale, R. Arita, S. Blügel, F. Freimuth, G. Géranton, M. Gibertini, D. Gresch, C. Johnson, T. Koretsune, J. Ibañez-Azpiroz, H. Lee, J.-M. Lihm, D. Marchand, A. Marrazzo, Y. Mokrousov, J. I. Mustafa, Y. Nohara, Y. Nomura, L. Paulatto, S. Poncé, T. Ponweiser, J. Qiao, F. Thöle, S. S. Tsirkin, M. Wierzbowska, N. Marzari, D. Vanderbilt, I. Souza, A. A. Mostofi and J. R. Yates, Wannier90 as a community code: new features and applications, *J. Phys.: Condens. Matter*, 2020, 32, 165902.
- 46 J. Sanchez, F. Ducastelle and D. Gratias, Generalized cluster description of multicomponent systems, *Phys. A*, 1984, 128, 334
- 47 J. M. Sanchez, Cluster expansion and the configurational theory of alloys, *Phys. Rev. B: Condens. Matter Mater. Phys.*, 2010, **81**, 224202.
- 48 M. Ångqvist, W. A. Muñoz, J. M. Rahm, E. Fransson, C. Durniak, P. Rozyczko, T. H. Rod and P. Erhart, ICET a Python library for constructing and sampling alloy cluster expansions, *Adv. Theory Simul.*, 2019, **2**, 1900015.
- 49 M. Gajdoš, K. Hummer, G. Kresse, J. Furthmüller and F. Bechstedt, Linear optical properties in the projectoraugmented wave methodology, *Phys. Rev. B: Condens. Matter Mater. Phys.*, 2006, 73, 045112.
- 50 B. J. Morgan, bsym: A basic symmetry module, *J. Open Source Softw.*, 2017, 2, 370.
- 51 A. van de Walle, P. Tiwary, M. de Jong, D. Olmsted, M. Asta, A. Dick, D. Shin, Y. Wang, L.-Q. Chen and Z.-K. Liu, Efficient stochastic generation of special quasirandom structures, *Calphad*, 2013, 42, 13.

- 52 M. Basham, J. Filik, M. T. Wharmby, P. C. Y. Chang, B. E. Kassaby, M. Gerring, J. Aishima, K. Levik, B. C. A. Pulford, I. Sikharulidze, D. Sneddon, M. Webber, S. S. Dhesi, F. Maccherozzi, O. Svensson, S. B. G. Náray and A. W. Ashtona, Data analysis workbench (DAWN), J. Synchrotron Radiat., 2015, 22, 853.
- 53 A. K. Soper and E. R. Barney, Extracting the pair distribution function from white-beam X-ray total scattering data, *J. Appl. Crystallogr.*, 2011, 44, 714–726.
- 54 A. K. Soper, GudrunN and gudrunX: Programs for Correcting Raw Neutron and X-Ray Total Scattering Data to Differential Cross Section, 2011.
- 55 C. L. Farrow, P. Juhas, J. Liu, D. Bryndin, E. S. Božin, J. Bloch, T. Proffen and S. J. L. Billinge, PDFfit2 and PDFgui: computer programs for studying nanostructure in crystals, J. Phys.: Condens. Matter, 2007, 19, 335219.
- 56 S. W. Coles, DFT dataset for "anion-polarisation—directed short-range-order in antiperovskite Li<sub>2</sub>FeSO", 2023, DOI: 10.15125/BATH-01260.
- 57 B. Morgan, *Polyhedral-Analysis*, 2020, https://github.com/bjmorgan/polyhedral-analysis.
- 58 P. Virtanen, R. Gommers, T. E. Oliphant, M. Haberland, T. Reddy, D. Cournapeau, E. Burovski, P. Peterson, W. Weckesser, J. Bright, S. J. van der Walt, M. Brett, J. Wilson, K. J. Millman, N. Mayorov, A. R. J. Nelson, E. Jones, R. Kern, E. Larson, C. J. Carey, İ. Polat, Y. Feng, E. W. Moore, J. VanderPlas, D. Laxalde, J. Perktold, R. Cimrman, I. Henriksen, E. A. Quintero, C. R. Harris, A. M. Archibald, A. H. Ribeiro, F. Pedregosa and P. van Mulbregt, SciPy 1.0: fundamental algorithms for scientific computing in Python, Nat. Methods, 2020, 17, 261.
- 59 J. D. Hunter, Matplotlib: A 2D graphics environment, *Comput. Sci. Eng.*, 2007, **9**, 90.
- 60 C. R. Harris, K. J. Millman, S. J. van der Walt, R. Gommers, P. Virtanen, D. Cournapeau, E. Wieser, J. Taylor, S. Berg, N. J. Smith, R. Kern, M. Picus, S. Hoyer, M. H. van Kerkwijk, M. Brett, A. Haldane, J. F. del Río, M. Wiebe, P. Peterson, P. Gérard-Marchant, K. Sheppard, T. Reddy, W. Weckesser, H. Abbasi, C. Gohlke and T. E. Oliphant, Array programming with NumPy, Nature, 2020, 585, 357.
- 61 S. P. Ong, W. D. Richards, A. Jain, G. Hautier, M. Kocher, S. Cholia, D. Gunter, V. L. Chevrier, K. A. Persson and G. Ceder, Python Materials Genomics (pymatgen): A robust, open-source Python library for materials analysis, *Comput. Mater. Sci.*, 2013, 68, 314.
- 62 A. Hjorth Larsen, J. J. Mortensen, J. Blomqvist, I. E. Castelli, R. Christensen, M. Dułak, J. Friis, M. N. Groves, B. Hammer, C. Hargus, E. D. Hermes, P. C. Jennings, P. B. Jensen, J. Kermode, J. R. Kitchin, E. L. Kolsbjerg, J. Kubal, K. Kaasbjerg, S. Lysgaard, J. B. Maronsson, T. Maxson, T. Olsen, L. Pastewka, A. Peterson, C. Rostgaard, J. Schiøtz, O. Schütt, M. Strange, K. S. Thygesen, T. Vegge, L. Vilhelmsen, M. Walter, Z. Zeng and K. W. Jacobsen, The atomic simulation environment—a Python library for working with atoms, J. Phys.: Condens. Matter, 2017, 29, 273002.