Journal of Materials Chemistry A



PAPER

View Article Online View Journal | View Issue



Cite this: J. Mater. Chem. A, 2023, 11, 13493

Local microenvironment tuning induces switching between electrochemical CO₂ reduction pathways†

Surani Bin Dolmanan, ‡ Annette Böhme, ‡ Ziting Fan, (1) ‡ def Alex J. King, (1) gh Aidan Q. Fenwick, bi Albertus Denny Handoko, ba Wan Ru Leow, bi Adam Z. Weber, bah Xinbin Ma, ba Edwin Khoo, ka Harry A. Atwater baba and Yanwei Lum (1)*af

Gas diffusion layers (GDL) have become a critical component in electrochemical CO2 reduction (CO2R) systems because they can enable high current densities needed for industrially relevant productivity. Besides this function, it is often assumed that the choice of catalyst and electrolyte play much more important roles than the GDL in influencing the observed product selectivity. Here, we show that tuning of the GDL pore size can be used to control the local microenvironment of the catalyst and hence, effect significant changes in catalytic outcomes. This concept is demonstrated using sputtered Ag films on hydrophobic PTFE substrates with 6 different pore sizes. Although Ag is known to be a predominantly CO generating catalyst, we find that smaller pore sizes favor the generation of formate up to a faradaic efficiency of 43%. Combined experimental and simulation results show that this is due to the influence of the pore size on CO₂ mass transport, which alters the local pH at the electrode, resulting in reaction pathway switching between CO and formate. Our results highlight the importance of the local microenvironment as an experimental knob that can be rationally tuned for controlling product selectivity: a key consideration in the design of CO₂R systems.

Received 29th April 2023 Accepted 28th May 2023

DOI: 10.1039/d3ta02558f

rsc.li/materials-a

^aInstitute of Materials Research and Engineering, Agency for Science, Technology and Research (A*STAR), Innovis, Singapore. E-mail: lumyw@nus.edu.sg

^bLiquid Sunlight Alliance, California Institute of Technology, Pasadena, California, USA. E-mail: haa@caltech.edu

Department of Applied Physics and Material Science, California Institute of Technology, Pasadena, California, USA

^dJoint School of National University of Singapore and Tianjin University, International Campus of Tianjin University, Binhai New City, Fuzhou, China

^eKey Laboratory for Green Chemical Technology of Ministry of Education, Collaborative Innovation Center of Chemical Science and Engineering, School of Chemical Engineering and Technology, Tianjin University, Tianjin, China

^fDepartment of Chemical and Biomolecular Engineering, National University of Singapore, Singapore, Singapore

*Department of Chemical and Biomolecular Engineering, University of California Berkeley, Berkeley, California, USA

^hLiquid Sunlight Alliance, Lawrence Berkeley National Laboratory, Berkeley, California 94720, USA

Department of Chemistry and Chemical Engineering, California Institute of Technology, Pasadena, California, USA

^jInstitute of Sustainability for Chemicals, Energy and Environment (ISCE²), Agency for Science, Technology and Research (A*STAR), Jurong Island, Singapore

*Institute for Infocomm Research, Agency for Science, Technology, and Research (A*STAR), Connexis, Singapore

† Electronic supplementary information (ESI) available. See DOI: https://doi.org/10.1039/d3ta02558f

‡ These authors contributed equally to this work.



Dr. Yanwei Lum obtained his PhD degree in Materials Science and Engineering at the University of California, Berkeley in 2018 where he studied the electrochemical conversion of CO₂ into value-added chemicals and fuels. This was followed by a postdoctoral stint at the University of Toronto where he developed new electrochemical routes for ethylene upgrading. After this, he joined the Institute of Materials Research and Engineering, A*STAR as a staff scientist in 2019 and then the Department of Chemical and Biomolecular Engineering at the National University of Singapore as an Assistant Professor in 2021. His research interests include electrocatalysis, CO₂ conversion and hydrogen storage.

Introduction

Renewable electricity powered electrochemical $\mathrm{CO_2}$ reduction $(\mathrm{CO_2R})$ is a promising strategy for the conversion of carbon dioxide emissions into value-added chemicals and fuels. ¹⁻¹¹ For this technology to become economically competitive, recent technoeconomic analysis ^{12,13} emphasizes the importance of achieving higher current densities, energy efficiency and faradaic efficiency (FE). As a result, a significant amount of research in this field has been devoted to discovering and designing new catalyst systems for facilitating $\mathrm{CO_2R}$ with improved performance. ^{14–21} The electrolyte is known to be a key factor as well. For example, it was discovered that larger alkali metal cations (Cs^+) are more beneficial towards promoting $\mathrm{CO_2R}$ as compared to when smaller cations (Li^+) are employed. ^{22–25}

Furthermore, the reactor system has also been shown to be important. In the majority of early reports in the field, CO₂R was conducted in H-type cells where CO2 is introduced into the system via continuous bubbling into the electrolyte.26,27 However, the low solubility of CO₂ (33 mM) typically results in limiting current densities of only several tens of mA cm⁻² due to significant mass transport limitations. To raise current densities towards industrially relevant productivity, catalyst particles are deposited onto gas diffusion layers (GDL), allowing CO2 mass transport limitations to be overcome²⁸⁻³⁴ and enabling current densities of >100 mA cm⁻². This is due to the hydrophobic and porous nature of the GDL, resulting in the creation of thin layers of electrolyte over the catalyst particles. These thin layers of electrolyte have significantly lower CO2 transport diffusion lengths, thus facilitating rapid supply of reactants to the catalyst surface. Beyond this role, it is often assumed that the choice of catalyst material and electrolyte play more dominant roles compared to the GDL in controlling the observed product selectivity.

Although the mass transport of CO₂ through the GDL should in principle be rapid, it is known that its effective diffusion coefficient is related to the porosity and average pore radius of the porous medium through the Bruggeman relationship.³⁵ We therefore reasoned that tuning these parameters could be used to influence the mass transport of CO₂, which directly impacts the catalyst microenvironment (local pH and CO₂ reactant supply). This is because CO₂ molecules can directly react with and hence neutralize electrochemically generated OH⁻ to form bicarbonate and carbonate anions.^{27,36} The altered microenvironment could in turn result in a significant change in catalytic outcomes: an additional experimental knob to control CO₂R selectivity beyond catalyst design and choice of electrolyte.

In this work, we demonstrate this concept using sputtered Ag films onto hydrophobic PTFE substrates with 6 different pore sizes as the GDL^{37,38} (Scheme 1). Even though Ag is well known to predominantly produce CO,³⁹⁻⁴³ we find that smaller PTFE pore sizes favor formate production up to a FE of 43%. Combined experimental and simulation results show that a decrease in GDL pore size slows down CO₂ mass transport, leading to a higher local pH and hence reaction pathway switching from CO to formate. This pH trend was confirmed

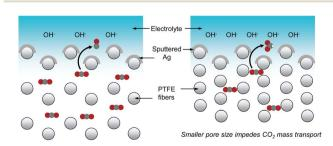
using a confocal microscopy setup^{44,45} equipped with a custombuilt electrochemical cell and a pH sensitive fluorescent dye in the electrolyte. Our results highlight the importance of the properties of the GDL, which can significantly impact the catalyst local microenvironment and should be an important consideration for the design of CO₂R systems.

Results and discussion

To lend support to our hypothesis, we first turned to multiphysics simulations (see methods section in ESI†) to understand the impact of the GDL porosity on the local pH of the electrode during $\rm CO_2R$. In our simulations, we varied the porosity values from 0.4 to 0.8 and obtained the steady-state results through a series of applied current densities. Fig. 1 shows the simulation results, and we observed a qualitative trend of lower pH and higher $\rm CO_2$ concentration as the porosity of the diffusion medium increases. This is consistent with the notion that a lower porosity can indeed impede $\rm CO_2$ mass transport, hence resulting in changes in the reaction microenvironment of the catalyst.

Encouraged by these results, we began by sputtering 325 nm thick Ag films onto hydrophobic PTFE 37,38 substrates with different pore sizes of 0.02, 0.1, 0.22, 0.45, 1.0 and 3.0 μ m for use as gas diffusion electrodes (Fig. S7†). Each electrode will hence be termed as Ag/PTFE(X), where X is the pore size. Top-down scanning electron microscopy (SEM) images show the structure of these electrodes, with a web-like morphology of interconnected PTFE fibers coated conformally with Ag (Fig. 2). These SEM images reveal the 3D network of macro-scale pores that are inherently formed between the fibers, serving as pathways for reactant and product transport (Fig. S8–S10†). As would be expected, the PTFE substrates with larger pore sizes appear visibly more open and less dense.

X-ray diffraction (XRD) characterization of the electrodes was performed (Fig. 3a), with Ag (111) observed as the dominant crystal facet and with no obvious differences between each of the Ag/PTFE with various GDL pore sizes. We also carried out cyclic voltammetry in a potential range where only non-faradaic processes occur to determine the double layer capacitance of each Ag/PTFE electrode (see methods section in ESI†). This gives an indication of the electrochemically active surface area



Scheme 1 CO_2 mass transport through the gas diffusion layer is slower with a smaller GDL pore size. This results in a higher local pH, which then induces a higher selectivity towards formate. Note: items in the schematic are not drawn to scale.

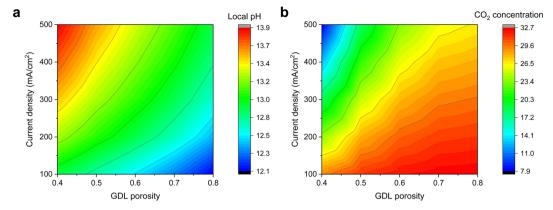


Fig. 1 Multiphysics simulation results of varying GDL porosity on the (a) local pH and (b) CO₂ concentration at various cathodic current densities of 100, 200, 300, 400 and 500 mA cm⁻². A lower porosity is observed to result in a higher local pH and lower CO₂ concentration. Detailed results can be found in the ESI (Fig. S1-S6†).

(ECSA) since this value is directly proportional to the double layer capacitance.46 The results (Fig. S11 and S12†) show that despite pore size differences, the double layer capacitance and hence ECSA remains approximately within the same order of magnitude.

We then designed experiments to obtain a qualitative measure of the CO₂ mass transport for the different pore size Ag/PTFE electrodes. Each electrode was assembled into a gas diffusion flow cell system (Fig. S13†), with a similar design to what was previously reported in the literature.30,37 15 ml of 1 M KOH was used as the electrolyte, which was continuously recirculated between the cathode chamber and an external centrifuge tube reservoir using a peristaltic pump. CO2 was flowed at a rate of 20 sccm, through a gas chamber in contact with the backside of Ag/PTFE. Without applying any current, we monitored the bulk pH of the electrolyte over a 120 min period by placing a pH probe into the external centrifuge tube reservoir. The results in Fig. 3b show that the bulk pH decreases significantly with time, as a result of the CO2 gas continuously diffusing from the backside of the Ag/PTFE and reacting with hydroxide in the electrolyte to form carbonate.36 We also observe that the bulk pH decreases more rapidly with increasing PTFE pore size. Importantly, this allows us to experimentally confirm that larger pore sizes do indeed facilitate faster CO2 mass transport.

Next, we sought to assess the influence of PTFE pore size on the product selectivity of the Ag/PTFE catalysts. Using the same flow cell system, we evaluated each Ag/PTFE under cathodic current densities of 100, 200 and 300 mA cm⁻² in 1 M KHCO₃ electrolyte and the FE data are shown in Fig. 4a-c. Based on the results, we observe that the formate FE appears to increase with decreasing pore size, from 24% for Ag/PTFE(3.0) up to a value of 43% for Ag/PTFE(0.02) at 200 mA cm⁻². For better visualization, the formate FE is also presented as a contour plot (Fig. 4d), where the general trend of higher formate FE with smaller pore sizes is observed to hold true for




Fig. 2 SEM images of hydrophobic PTFE substrates of various pore sizes coated with 325 nm of Ag using sputter deposition. The pore sizes are: (a) 0.02 μm, (b) 0.1 μm, (c) 0.22 μm, (d) 0.45 μm, (e) 1.0 μm and (f) 3.0 μm. Digital photographs (Fig. S7†) and more SEM images (Fig. S8-S10†) of the samples can be found in the ESI.†

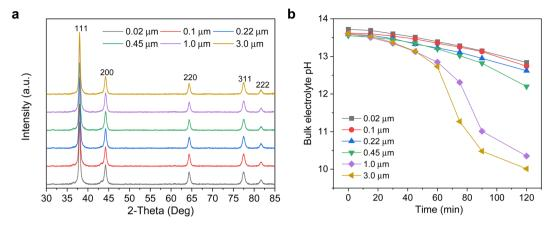


Fig. 3 (a) XRD spectra of Ag sputtered onto PTFE substrates with various pore sizes. (b) Evolution of the bulk electrolyte pH over a 120 min period, with no current applied to the system. 15 ml of 1 M KOH was used as the electrolyte and was continuously recirculated through the electrochemical cell using a peristaltic pump.

all tested current densities. Also, the hydrogen FE tends to increase with larger pore size. These combined effects result in the CO FE initially increasing with pore size and then decreasing again, with a peak value of around 80% at 100 mA cm^{-2} for Ag/PTFE(1.0).

Based on the bulk pH monitoring and simulation results, we hypothesized that this could be due to reduced CO2 mass transport at the smaller pore sizes, resulting in a higher local pH and, thus, switching selectivity towards formate. This selectivity switching was previously observed by Seifitokaldani

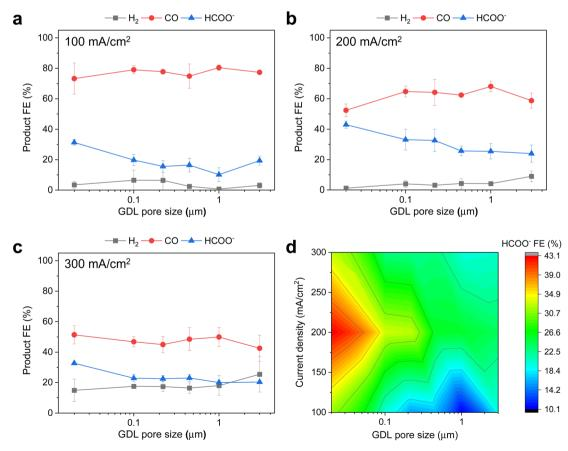


Fig. 4 Electrochemical CO₂ reduction FE results with 1 M KHCO₃ as the electrolyte. (a), (b) and (c) show the product FE data for Ag/PTFE as a function of GDL pore size under cathodic current densities of 100, 200 and 300 mA cm⁻² respectively. (d) Is the corresponding color contour map of the HCOO-FE data for Ag/PTFE as a function of current density and GDL pore size. More data available in the ESI (Fig. S16†).

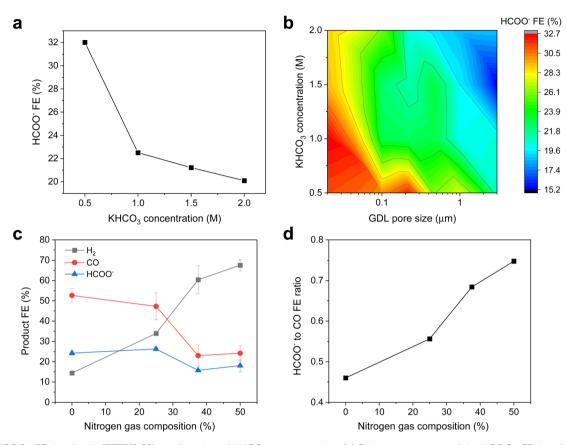


Fig. 5 (a) $HCOO^-$ FE data for Ag/PTFE(0.22) as a function of $KHCO_3$ concentration. (b) Color contour map of the $HCOO^-$ FE data for Ag/PTFE as a function of KHCO₃ concentration and GDL pore size. More data for (a) and (b) are available in the ESI (Fig. S15-S17†). (c) Product FE data for the case where the CO_2 feed stream was diluted with various amounts of N_2 . Aq/PTFE(0.45) was used as the cathode and 1 M KHCO $_3$ was used as the electrolyte at an applied cathodic current density of 300 mA cm $^{-2}$. (d) Graph showing the formate to CO ratio as a function of N₂ gas dilution, based on the data shown in (c).

et al., where CO₂R was performed with Ag catalysts in KOH electrolyte47 with concentrations ranging from 0.1 M to 11 M. It was found that formate was produced with almost 60% FE in 11 M KOH, compared to only about 4% in 0.1 M KOH. Using DFT simulations, they concluded that this was due to the activation energy barrier for formate becoming lower than that compared to CO, in the absence of hydronium ions.

Hence, we employed a suite of experiments to further understand these initial observations and verify our working hypothesis. Firstly, we tested the Ag/PTFE catalysts in 2 M KHCO₃, which has a stronger pH buffering ability as compared to 1 M KHCO₃. 48 In this case, we did not observe any significant differences in the formate FE as a function of GDL pore size (Fig. S14a and b†) at cathodic current densities of 100 and 200 mA cm⁻². This suggests that the stronger buffer results in a similar local pH value for each of these cases, leading to a similar formate FE of around 14%. However, at the higher current density of 300 mA cm⁻², the trend of higher formate FE with smaller pore size appears again (Fig. S14c†), with a FE of 19% for Ag/PTFE(3.0) as compared to a FE of 29% for Ag/ PTFE(0.02). This results from the expected higher local pH rise with a larger current density and is therefore consistent with the notion that pH effects are indeed influencing the observed FE to formate.

To further investigate the effect of buffering, similar CO₂R experiments were carried out with additional buffer conditions of 0.5 M and 1.5 M KHCO₃ at 300 mA cm⁻² for each pore size condition. The results for Ag/PTFE(0.22) are represented in Fig. 5a, where a trend of higher formate FE with lower buffer concentration is observed. This is because lower buffer concentrations result in a higher local pH,48 which then promotes the conversion of CO₂ to formate. Formate FE for all Ag/PTFE samples under the different buffer conditions are shown as a colour contour map (Fig. 5b), where the trend of higher formate FE with a lower buffer concentration is observed to hold true for all GDL pore sizes.

We also carried out CO₂R electrolysis experiments where the CO2 feed was diluted with N2. For a lower CO2 partial pressure, we expect the local pH to be higher due to fewer available CO2 to react with electrochemically formed OH-. For these experiments, Ag/PTFE(0.45) was used as the electrode and a constant current density of 300 mA cm⁻² was applied. From the results (Fig. 5b and c), we observe that lower CO₂ partial pressures do indeed result in a higher formate to CO ratio, consistent with our working hypothesis.

Furthermore, we also conducted in situ measurements using confocal microscopy with a pH sensitive fluorescent dye to provide experimental verification of the local pH trends as

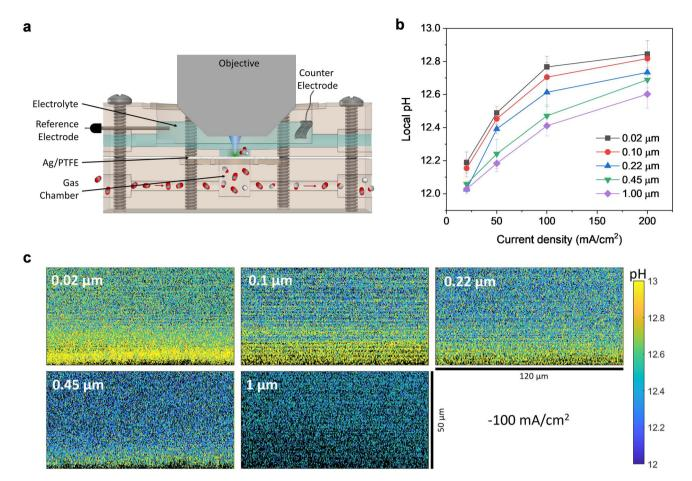


Fig. 6 (a) Cross section of the custom-built electrochemical cell with water immersion objective for local pH measurements with APTS. (b) Local pH value averaged from zero to forty micrometers above the electrode surface as a function of current density for different Ag/PTFE GDLs. (c) Representative pH maps as a cross section through the plane perpendicular to the electrode surface for different Ag/PTFE samples at 100 mA cm⁻². pH maps for other current densities can be found in Fig. S19.†

a function of GDL pore size and applied current density. Fluorescent confocal laser scanning microscopy enables imaging of the local pH in three spatial dimensions with a resolution of one micrometer under operating conditions. 44,45 Such experiments were carried out using a custom-built electrochemical cell (Fig. 6a and S18†), consisting of a gas chamber for CO $_2$ flow and an electrolyte chamber that is stacked above it. The electrolyte chamber is open at the top, which allows for a water immersion objective to be dipped into the electrolyte, in close proximity to the electrode surface.

We studied the local pH in the vicinity of the Ag/PTFE electrodes with the ratiometric fluorescent dye 8-aminopyrene-1,3,6-trisulfonic acid trisodium salt (APTS), which is dissolved in the electrolyte. APTS is a direct sensor of the local hydroxide activity and can be used to deduce the local pH (sensitive to values between 11.2 and 14). A more detailed analysis of the sensing mechanism of APTS can be found elsewhere. Measurements for all cases were performed using 1 M KHCO $_3$ electrolyte with 200 μ M APTS, which was constantly circulated through the electrochemical cell (more details in the ESI†).

The pH was mapped for a series of current densities between $20~\text{mA}~\text{cm}^{-2}$ and $200~\text{mA}~\text{cm}^{-2}$, in the plane perpendicular to

the electrode surface, starting from a few micrometers below the electrode surface. The dimensions of each pH map are 120 μ m in the x direction and 50 μ m in the z direction (Fig. 6c and S19†). From the maps, a pH gradient can be clearly observed for all cases, with the pH being higher at points closer to the electrode surface. We averaged the pH in the area between the electrode surface and 40 micrometers above the electrode surface and plotted this as a function of current density (Fig. 6b). As expected, the pH increases as the current density increases since OH $^-$ is created as a by-product of CO $_2$ reduction and hydrogen evolution.

Most importantly, for all current densities investigated, there is the clear trend that the local pH decreases with increasing pore size of the GDL. This is consistent with our preceding experimental and simulation results, that a larger GDL pore size can indeed better facilitate CO₂ mass transport. This leads to more excess CO₂ molecules that are available at the electrode surface to react with electrochemically generated OH⁻, leading to a lower pH value. These results are therefore strong experimental evidence for our hypothesis that tuning the GDL pore size can indeed directly impact the local pH. This then results in

selectivity switching, leading to the observed increased selectivity towards conversion of CO₂ to formate.

Finally, we sought to understand if this local microenvironment effect could also affect other catalysts for electrochemical CO2 reduction. Previous literature reports have indicated that an increased local pH can induce a higher selectivity towards multicarbon (C₂₊) products with Cu based catalysts. Hence to explore this effect, we prepared a series of samples by sputtering 325 nm of Cu onto PTFE substrates of different pore sizes (Fig. S20†). These catalysts were then tested at a constant cathodic current density of 200 mA cm⁻² in 1 M KHCO₃ electrolyte. The results (Fig. S21†) show that a smaller pore size does indeed lead to an increase in the FE towards C2+ products, as a consequence of the induced higher local pH.

However, the C_{2+} FE was observed to drop once the pore size becomes too small. This is because the local CO₂ availability is expected to diminish at the smallest pore sizes, and these conditions are less favorable towards the formation of C₂₊ products. Our findings are consistent with the work by Strasser and co-workers, where they observed different "selectivity zones" within their Cu nanoparticle catalyst coatings on a gas diffusion layer.49 Zones closer to the gas diffusion layer experience higher local pH and increased CO2 availability, which enhances the C_{2+} selectivity. On the other hand, zones further away from the gas diffusion layer experience CO2 depletion, which reduces C2+ product formation. These observations are supported by another report in the literature,50 which showed that a lowered CO_2 partial pressure suppresses the C_{2+} FE.

Conclusions

Paper

In this work, we investigated how the pore size of the gas diffusion layer can be tuned to impact the catalyst local microenvironment and hence, the selectivity for electrochemical CO2 reduction. We first performed multiphysics modelling of the reaction system, which showed that smaller GDL porosity can slow down CO2 mass transport, resulting in a higher local pH at the electrode. Encouraged by these results, we studied this experimentally using sputtered Ag films on hydrophobic PTFE substrates with 6 different pore sizes. Although Ag is known to be a predominantly CO generating catalyst, we find that smaller pore sizes favor the generation of formate up to a faradaic efficiency of 43%. This is due to the higher local pH, which induces reaction pathway switching towards formate at the expense of CO. These observations are also supported by further investigations with different buffer concentrations and partial pressure experiments. A confocal microscopy setup was further used to map out the electrode local pH using a pH sensitive fluorescent dye. Through this, we experimentally verified that a smaller (larger) pore size does indeed result in a higher (lower) local pH. Overall, our results show how the GDL pore size can be used to impact the catalyst microenvironment and hence serve as an experimental knob that can be rationally controlled to influence product selectivity. These findings will inform and aid the future design of more selective and efficient CO₂R systems.

Author contributions

Y. L. and H. A. A. supervised the project. Y. L. conceived the idea and designed the experiments. S. B. D. carried out all the experimental work. A. B. performed and analyzed the confocal microscopy experiments. Z. F. and A. J. K. performed the multiphysics simulations. A. Z. W. and E. K. supervised the multiphysics simulations. A. Q. F., A. D. H., W. R. L. and X. M. contributed to data analysis and manuscript editing. Y. L., A. B. and S. B. D. co-wrote the manuscript. All authors discussed the results and assisted during the manuscript preparation.

Conflicts of interest

The authors declare no competing interests.

Acknowledgements

Y. L. acknowledges support and funding from the A*STAR (Agency for Science, Technology and Research) under its LCERFI program (Award No. U2102d2002) and A*STAR Career Development Award (Project No. 202D800037). A. B., H. A. A., A. Z. W., and A. J. K. would like to acknowledge support from the Liquid Sunlight Alliance, which is supported by the U.S. Department of Energy, Office of Science, Office of Basic Energy Sciences, Fuels from Sunlight Hub under Award Number DE-SC0021266. A. J. K. acknowledges funding from the National Science Foundation Graduate Research Fellowship under Grant No. DGE 2146752. Z. F. and X. M. acknowledges funding from National Natural Science Foundation of China (22178265, U21B2096 and 21938008). W. R. L. would like to acknowledge the A*STAR Career Development Award (Grant number: C210112053) and Young Individual Research Grant (Grant number: A2084c0180).

References

- 1 R. I. Masel, et al., An industrial perspective on catalysts for low-temperature CO2 electrolysis, Nat. Nanotechnol., 2021, **16**, 118-128.
- 2 O. S. Bushuyev, et al., What Should We Make with CO₂ and How Can We Make It?, Joule, 2018, 2, 825-832.
- 3 P. de Luna, et al., What would it take for renewably powered electrosynthesis to displace petrochemical processes?, Science, 2019, 364, eaav3506.
- 4 L. Fan, et al., Strategies in catalysts and electrolyzer design for electrochemical CO2 reduction toward C2+ products, Sci. Adv., 2020, 6, eaay3111.
- 5 S. Nitopi, et al., Progress and Perspectives of Electrochemical CO2 Reduction on Copper in Aqueous Electrolyte, Chem. Rev., 2019, 119, 7610-7672.
- 6 D. Gao, R. M. Arán-Ais, H. S. Jeon and B. Roldan Cuenya, Rational catalyst and electrolyte design for electroreduction towards multicarbon products, Catal., 2019, 2, 198-210.
- 7 S. Chu, Y. Cui and N. Liu, The path towards sustainable energy, Nat. Mater., 2016, 16, 16-22.

- 8 Y. Y. Birdja, *et al.*, Advances and challenges in understanding the electrocatalytic conversion of carbon dioxide to fuels, *Nat. Energy*, 2019, **4**, 732–745.
- 9 S. Gao, *et al.*, Atomically Dispersed Metal-Based Catalysts for Zn–CO₂ Batteries, *Small Struct.*, 2022, 3, 2200086.
- 10 T. Wei, et al., Oxygen Vacancy-Rich Amorphous Copper Oxide Enables Highly Selective Electroreduction of Carbon Dioxide to Ethylene, Acta Phys.-Chim. Sin., 2022, 202207026.
- 11 R. Zhao, *et al.*, Recent Progress in Electrocatalytic Methanation of CO₂ at Ambient Conditions, *Adv. Funct. Mater.*, 2021, **31**, 2009449.
- 12 M. Jouny, W. Luc and F. Jiao, General Techno-Economic Analysis of CO₂ Electrolysis Systems, *Ind. Eng. Chem. Res.*, 2018, 57, 2165–2177.
- 13 H. Shin, K. U. Hansen and F. Jiao, Techno-economic assessment of low-temperature carbon dioxide electrolysis, *Nat. Sustain.*, 2021, 4, 911–919.
- 14 I. E. L. Stephens, et al., 2022 roadmap on low temperature electrochemical CO₂ reduction, J. Phys.: Energy, 2022, 4, 042003.
- 15 J. Qiao, Y. Liu, F. Hong and J. Zhang, A review of catalysts for the electroreduction of carbon dioxide to produce lowcarbon fuels, *Chem. Soc. Rev.*, 2014, 43, 631–675.
- 16 R. Kortlever, J. Shen, K. J. P. Schouten, F. Calle-Vallejo and M. T. M. Koper, Catalysts and Reaction Pathways for the Electrochemical Reduction of Carbon Dioxide, *J. Phys. Chem. Lett.*, 2015, 6, 4073–4082.
- 17 Z. Zhao, J. Zhang, M. Lei and Y. Lum, Reviewing the impact of halides on electrochemical CO₂ reduction, *Nano Res. Energy*, 2023, **2**, e9120044.
- 18 S. Mou, *et al.*, Cu₂Sb decorated Cu nanowire arrays for selective electrocatalytic CO₂ to CO conversion, *Nano Res.*, 2021, **14**, 2831–2836.
- 19 L. Ji, *et al.*, Highly Selective Electrochemical Reduction of CO₂ to Alcohols on an FeP Nanoarray, *Angew. Chem., Int. Ed.*, 2020, **59**, 758–762.
- 20 T. Ahmad, *et al.*, Electrochemical CO_2 reduction to C_{2+} products using Cu-based electrocatalysts: A review, *Nano Res. Energy*, 2022, 1, e9120021.
- 21 A. Goyal, C. J. Bondue, M. Graf and M. T. M. Koper, Effect of pore diameter and length on electrochemical CO₂ reduction reaction at nanoporous gold catalysts, *Chem. Sci.*, 2022, 13, 3288–3298.
- 22 M. R. Singh, Y. Kwon, Y. Lum, J. W. Ager and A. T. Bell, Hydrolysis of Electrolyte Cations Enhances the Electrochemical Reduction of CO_2 over Ag and Cu, *J. Am. Chem. Soc.*, 2016, **138**, 13006–13012.
- 23 S. Ringe, *et al.*, Understanding cation effects in electrochemical CO₂ reduction, *Energy Environ. Sci.*, 2019, 12, 3001–3014.
- 24 J. Resasco, *et al.*, Promoter Effects of Alkali Metal Cations on the Electrochemical Reduction of Carbon Dioxide, *J. Am. Chem. Soc.*, 2017, **139**, 11277–11287.
- 25 J. C. Bui, et al., Engineering Catalyst-Electrolyte Microenvironments to Optimize the Activity and Selectivity for the Electrochemical Reduction of CO₂ on Cu and Ag, Acc. Chem. Res., 2022, 55, 484-494.

- 26 K. P. Kuhl, E. R. Cave, D. N. Abram and T. F. Jaramillo, New insights into the electrochemical reduction of carbon dioxide on metallic copper surfaces, *Energy Environ. Sci.*, 2012, 5, 7050–7059.
- 27 Y. Hori, Electrochemical CO₂ Reduction on Metal Electrodes, in *Modern Aspects of Electrochemistry*, ed. C. G. Vayenas, R. E. White and M. E. Gamboa-Aldeco, Springer, New York, 2008, vol. 42, pp. 89–189.
- 28 D. Higgins, C. Hahn, C. Xiang, T. F. Jaramillo and A. Z. Weber, Gas-Diffusion Electrodes for Carbon Dioxide Reduction: A New Paradigm, ACS Energy Lett., 2019, 4, 317– 324.
- 29 N. T. Nesbitt, *et al.*, Liquid–Solid Boundaries Dominate Activity of CO₂ Reduction on Gas-Diffusion Electrodes, *ACS Catal.*, 2020, **10**, 14093–14106.
- 30 K. Liu, W. A. Smith and T. Burdyny, Introductory Guide to Assembling and Operating Gas Diffusion Electrodes for Electrochemical CO₂ Reduction, *ACS Energy Lett.*, 2019, 4, 639–643.
- 31 A. Q. Fenwick, *et al.*, Probing the Catalytically Active Region in a Nanoporous Gold Gas Diffusion Electrode for Highly Selective Carbon Dioxide Reduction, *ACS Energy Lett.*, 2022, 7, 871–879.
- 32 Z. Xing, L. Hu, D. S. Ripatti, X. Hu and X. Feng, Enhancing carbon dioxide gas-diffusion electrolysis by creating a hydrophobic catalyst microenvironment, *Nat. Commun.*, 2021, 12, 136.
- 33 K. U. Hansen and F. Jiao, Hydrophobicity of CO₂ gas diffusion electrodes, *Joule*, 2021, 5, 754–757.
- 34 F. Huq, et al., Influence of the PTFE Membrane Thickness on the CO₂ Electroreduction Performance of Sputtered Cu-PTFE Gas Diffusion Electrodes, ChemElectroChem, 2022, 9, e202101279.
- 35 L. C. Weng, A. T. Bell and A. Z. Weber, Modeling gasdiffusion electrodes for CO₂ reduction, *Phys. Chem. Chem. Phys.*, 2018, **20**, 16973–16984.
- 36 J. A. Rabinowitz and M. W. Kanan, The future of low-temperature carbon dioxide electrolysis depends on solving one basic problem, *Nat. Commun.*, 2020, **11**, 5231.
- 37 C. T. Dinh, *et al.*, CO₂ electroreduction to ethylene via hydroxide-mediated copper catalysis at an abrupt interface, *Science*, 2018, **360**, 783–787.
- 38 F. P. García de Arquer, *et al.*, CO₂ electrolysis to multicarbon products at activities greater than 1 A cm⁻², *Science*, 2020, 367, 661–666.
- 39 T. Hatsukade, K. P. Kuhl, E. R. Cave, D. N. Abram and T. F. Jaramillo, Insights into the electrocatalytic reduction of CO_2 on metallic silver surfaces, *Phys. Chem. Chem. Phys.*, 2014, **16**, 13814–13819.
- 40 K. P. Kuhl, *et al.*, Electrocatalytic conversion of carbon dioxide to methane and methanol on transition metal surfaces, *J. Am. Chem. Soc.*, 2014, **136**, 14107–14113.
- 41 H. Mistry, *et al.*, Enhanced Carbon Dioxide Electroreduction to Carbon Monoxide over Defect-Rich Plasma-Activated Silver Catalysts, *Angew. Chem., Int. Ed.*, 2017, **56**, 11394–11398.

- 42 M. Ma, B. J. Trześniewski, J. Xie and W. A. Smith, Selective and Efficient Reduction of Carbon Dioxide to Carbon Monoxide on Oxide-Derived Nanostructured Silver Electrocatalysts, Angew. Chem., Int. Ed., 2016, 55, 9748-9752.
- 43 M. R. Singh, J. D. Goodpaster, A. Z. Weber, M. Head-Gordon and A. T. Bell, Mechanistic insights into electrochemical reduction of CO2 over Ag using density functional theory and transport models, Proc. Natl. Acad. Sci. U. S. A., 2017, 114, E8812-E8821.
- 44 A. J. Welch, et al., Operando Local pH Measurement within Gas Diffusion Electrodes Performing Electrochemical Carbon Dioxide Reduction, J. Phys. Chem. C, 2021, 125, 20896-20904.
- 45 A. Böhme, et al., Direct observation of the local microenvironment in inhomogeneous CO2 reduction gas diffusion electrodes via versatile pOH imaging, Energy Environ. Sci., 2023, 16, 1783-1795.

- 46 E. L. Clark, et al., Standards and Protocols for Data Acquisition and Reporting for Studies Electrochemical Reduction of Carbon Dioxide, ACS Catal., 2018, 8, 6560-6570.
- 47 A. Seifitokaldani, et al., Hydronium-Induced Switching between CO₂ Electroreduction Pathways, J. Am. Chem. Soc., 2018, 140, 3833-3837.
- 48 N. Gupta, M. Gattrell and B. MacDougall, Calculation for the cathode surface concentrations in the electrochemical reduction of CO2 in KHCO3 solutions, J. Appl. Electrochem., 2006, 36, 161-172.
- 49 T. Möller, et al., The product selectivity zones in gas diffusion electrodes during the electrocatalytic reduction of CO₂, Energy Environ. Sci., 2021, 14, 5995-6006.
- 50 Y. Lum, B. Yue, P. Lobaccaro, A. T. Bell and J. W. Ager, Optimizing C-C Coupling on Oxide-Derived Copper Catalysts for Electrochemical CO2 Reduction, J. Phys. Chem. C, 2017, 121, 14191-14203.