


Showcasing research from Dr. Amaike, Prof. Itami, Prof. Ito's group, Nagoya University and RIKEN, Japan.

Functionalization and solubilization of polycyclic aromatic compounds by sulfoniumization

The image shows the attachment of solubilizing diaryl sulfoxide to poorly soluble polycyclic aromatic hydrocarbons (PAHs) by C-H sulfoniumization. Thus-formed PAH-sulfonium salts show good solubility in organic solvents/water, are capable of further transformations such as cross-coupling and nanographene synthesis. Furthermore, a perylene-sulfonium salt shows mitochondria-selective fluorescence staining in HeLa cell.

Image reproduced by permission of Kazuma Amaike, Kenichiro Itami, Hideto Ito and Issey Takahashi from *Chem. Sci.*, 2025, **16**, 8262.

The artwork was created by Dr. Issey Takahashi in Nagoya University.





See Kazuma Amaike, Kenichiro Itami, Hideto Ito *et al., Chem. Sci.,* 2025, **16**, 8262.







Chemical Science

EDGE ARTICLE



Cite this: Chem. Sci., 2025, 16, 8262

All publication charges for this article have been paid for by the Royal Society of Chemistry

Received 21st February 2025 Accepted 10th April 2025 DOI: 10.1039/d5sc01415h

rsc.li/chemical-science

Introduction

Functionalization and solubilization of polycyclic aromatic compounds by sulfoniumization[†]

Johannes E. Erchinger, ^{[10}[‡] Tsubasa Okumura,^{‡b} Kanami Nakata,^b Daisuke Shimizu,^b Constanstin G. Daniliuc,^a Kazuma Amaike, ^{[10 *c} Frank Glorius, ^{[10 a} Kenichiro Itami ^{[10 *cd} and Hideto Ito ^{[10 *b}

Despite their unique physical properties and diverse applications in materials science, poor solubility of polycyclic aromatic hydrocarbons (PAHs) limits further fine-tuning and investigation of these systems. Herein, we report a sulfoniumization strategy to solubilize and functionalize a diverse range of PAHs in a one-step protocol using a triethylene glycol ether-substituted diaryl sulfoxide. While mono-sulfoniumization is generally observed, modification of the reaction conditions to favor bis-sulfoniumization is shown. The downstream applicability of the resulting PAH sulfonium salts is validated through a series of post-functionalization reactions that include C–C and C–heteroatom bond formation, while their application in annulative π -extension (APEX) is showcased by the synthesis of tetra-*tert*-butylquaterrylene from perylene. The red-shifted absorption and fluorescence, along with high water solubility of the PAH sulfonium salts, enable their application in bio-imaging, where they demonstrate selective mitochondrial staining without cytotoxicity.

Polycyclic aromatic hydrocarbons (PAHs) represent an important cornerstone of materials science, fueling promising advances in the realm of organic semiconductors.¹ In addition, the distinctive optical properties of PAHs offer significant potential for biological applications.² As their electronic, photophysical and biological properties are directly influenced by the quantity and arrangement of sp²-hybridized carbons, the tailorability of PAHs, *e.g.*, by late-stage functionalization such as annulative π -extension (APEX)^{3,4} has proven to be a vital tool to access novel PAHs and molecular nanocarbons⁴ or to establish structural libraries of target π -conjugated core structures.⁵ However, π -conjugation and rigidity come with the drawback of aggregation in solution due to strong π - π interactions,⁶ which may limit the synthesis and transformation of principally accessible PAHs, and various solution-based biological applications.

‡ J. E. E. and T. O. contributed equally.

View Article Online View Journal | View Issue

For the easier synthesis and application of poorly soluble

PAHs, the introduction of solubilizing groups or a solubilityindependent synthetic method is strongly required. For

example, Kubota, Ito and co-workers circumvented this issue by

solid-state cross-coupling using ball-milling, introducing solubi-

lizing substituents in the process (Fig. 1A).7 To minimize property

changes upon the introduction of solubilizing groups in the core aromatic structure, a dendrimer support connected by a cleavable

linker was utilized by Yagi, Itami and co-workers, granting access

to main-chain-unsubstituted "bare" aromatic polymers.8 To

effectively incorporate PAHs into biological studies, water soluble substituents, such as triethylene glycol (TEG) groups or carboxyl

groups, are commonly introduced into PAHs. To date, several

water-soluble PAHs, including a warped nanographene,9 a planar

graphene containing 222 carbon atoms,¹⁰ and a dibenzo[hi,st]

ovalene11 have been applied as imaging probes as well as in

photothermal and photodynamic therapy. However, these strat-

egies and molecules require functionalized groups such as halogens in starting materials, which is also problematic during

the preparation step due to the low solubility of halogenated

PAHs. Therefore, late-stage functionalization and transformation

of bare PAH to afford soluble functionalized PAHs are highly

zation, the thianthrenation of small aromatic systems is an

appealing methodology to pre-activate small aromatic systems

with exceptional regioselectivity and independence from func-

tional handles in the substrate (Fig. 1B).^{12,13} Among the broad

variety of recently explored functionalization reactions of

As one of the prominent examples of late-stage functionali-

demanded for further applications.

^aOrganisch-Chemisches Institut, University of Münster, Corrensstrasse 36, 48149 Münster, Germany

^bDepartment of Chemistry, Graduate School of Science, Nagoya University, Nagoya 464-8602, Japan. E-mail: ito.hideto.p4@f.mail.nagoya-u.ac.jp

^cMolecule Creation Laboratory, RIKEN Cluster for Pioneering Research, 2-1 Hirosawa, Wako, Saitama 351-0198, Japan. E-mail: kazuma.amaike@riken.jp; kenichiro.itami@ riken.jp

^dInstitute of Transformative Bio-Molecules (WPI-ITbM), Nagoya University, Nagoya 464-8602, Japan

[†] Electronic supplementary information (ESI) available. CCDC 2408570, 2408571, 2408572 and 2397243. For ESI and crystallographic data in CIF or other electronic format see DOI: https://doi.org/10.1039/d5sc01415h

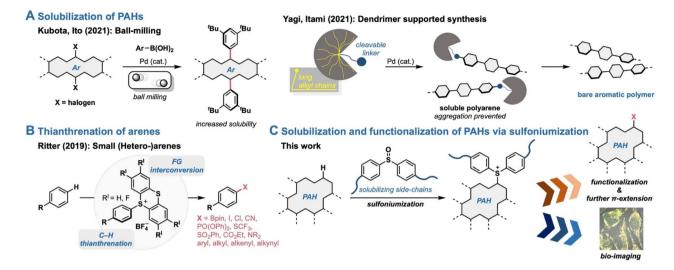


Fig. 1 Current strategies for PAH solubilization and regioselective arene functionalization. (A) Dissolution of PAHs. (B) Regioselective sulfoniumization of small arenes via thianthrenation. (C) This work.

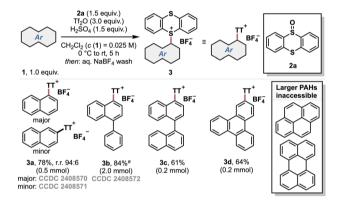
thianthrenium salts, amination¹⁴ or aryne formation followed by cycloaddition with furans or pyrroles15 highlights the opportunities for programmable lynchpin installations and annulations, respectively. However, sulfoniumization of bare PAHs remains underdeveloped16 and-to the best of our knowledge-there is no precedence for the transformation of bare PAHs and crosscoupling through thianthrenation/sulfoniumization in the literature.17 Furthermore, the introduction of highly organic solvent/ water soluble sulfonium substituents to bare PAHs can also facilitate a handleability and cell permeability in organic and aqueous media, leading to further transformation of PAHsulfonium salts such as cross-coupling and APEX, and biological applications. Therefore, the development of the sulfoniumization method for poorly soluble PAHs can provide a new tool in synthetic chemistry for nanographenes and biomolecular chemistry. Herein, we report a method for thianthrenation/ sulfoniumization of various bare PAHs for solubilizing poorly soluble PAHs and enabling further applications. We aimed to combine the prospects of solubilization and functionalization of PAHs through sulfoniumization with newly developed sulfoxides bearing solubilizing side-chains (Fig. 1C). The thus-obtained highly soluble PAH-sulfoniums salts enabled further transformations such as regioselective halogenation, cross-coupling and APEX, and bio-imaging.

Results and discussion

Thianthrenation of PAHs

To probe whether the thianthrenation protocol can be extended from small aromatic systems¹² to PAHs, we chose unsubstituted naphthalene as a model compound. Indeed, the thianthrenium salt **3a** could be obtained in good yield using chlorinated solvents and 1.5 equiv. of acid and thianthrenium oxide **2a** (Scheme 1, see the ESI† for optimization studies).

The regioselectivity of the thianthrenation was corroborated by the X-ray crystal structure analysis of products **3a** and **3b** (see



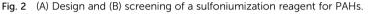
Scheme 1 Thianthrenation of small aromatics and PAHs, and scope limitations. Isolated yields are given. Only one regioisomer was obtained, unless otherwise specified. ^a1.0 equiv. of thianthrene oxide 2a was used.

the ESI[†]). Interestingly, thianthrenation of 1-phenylnaphthalene occurred solely on the naphthalene moiety (**3b**). Furthermore, 1,1'-binaphthalene and triphenylene underwent efficient thianthrenation, affording thianthrenium salts **3c** and **3d** in good yield. However, it quickly became apparent that only small PAHs were suitable substrates for the thianthrenation protocol, as difficulties arose with both reactivity and—more generally isolation of larger PAHs of interest, *e.g.*, perylene (see the ESI[†]).

Sulfoniumization reagent screening

Along these lines, the pursuit of a broader sulfoniumization strategy clearly necessitates the use of solubilizing side-chains (Fig. 2A). We started our investigation with suitable PAH sulfoniumization reagents **2b–2f** having a thianthrene core structure, screening possible tethers for their suitability under the naphthalene model reaction (Fig. 2B). While $C(sp^3)$ -, $C(sp^2)$ - and ether tethers on the thianthrene core exhibited poor performance (**2b–2d**, entries 1–3), silyl-based tethers showed promise

Α PAH sulfoniumization reagent design **B** Screening results Tf₂O (3.0 equiv.) H-SO4 (1.5 equiv.) CH₂Cl₂ (c (**1a**) = 0.1 or 0.025 M) solubilizing group 2. 9 or 15: 1.0 or 1.5 equiv 1a, 1.0 equiv 0 °C to rt. 5 h tether then: aq. NaBF₄ wash core screening. ether screening product purification reagent sulfoxide entry R R RIII С ¹H NMR vield 2b н Me 0.10 M 75% unsuccessful 1 Me 1.0 equiv. 4a 2 20 н OMe OMe 1.0 equiv. 0.10 M 5a product n/c 3 2d н n-tBuC.H. p-tBuC₆H 1.0 equiv. 0.025 M 6a 8% solubilizing group 4 2e SiMe₂ н н 1.5 equiv. 0.025 M 7a 98% unsuccessful chain scroo 5 2f SiMe₂C₁₈H₃ н н 1.5 equiv. 0.025 M 8a 95% unsuccessfu 10a 6 Me Me 1.0 equiv. 0.10 M 9a product n/c 7 9h н Me 1.0 equiv 0.10 M 11a quant unsuccessful h_0 OMe 1.0 equiv 8 н 0.10 M 12a quant 97% OC12H2 q 90 н 1.0 equiv. 0.10 M 13a 84% unsuccessful 14a 10 90 н O(CH2CH2O)3Me 1.0 equiv. 0.10 M 93% 15 11 15a н 1.0 equiv 0.10 M 16a 26% 12 15b OMe 1.0 equiv. 0.10 M 17a product n/c 13 15c O(CH₂CH₂O)₃Me 1.5 equiv. 0.025 M 18a product n/c

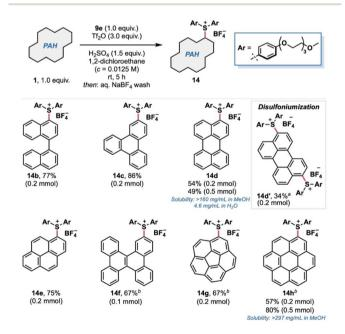


but led to isolation issues (2e and 2f, entries 4–5, see the ESI[†]). The diaryl sulfoxide core bearing ortho-substitution did not yield the desired product (9a, entry 6), while the incorporation of electron-rich substituents at the para-position showed promising reactivity (9b, entry 7); additionally facile isolation was achieved with an ether tether (9c, entry 8). In comparison with installing long alkyl chains (9d, entry 9), the TEG motif was found to serve as a superior solubilization agent for both reactivity and the ease of isolation (see the ESI[†] for details), leading to the development of sulfoniumization reagent 9e (entry 10). Notably, simple but highly soluble sulfoxide 9e was easily prepared by etherification of 4,4'-sulfinyldiphenol with the corresponding alkyl bromide (see the ESI† for details). Furthermore, rotational freedom was found to be an important factor for sulfoniumization of naphthalene, as dibenzothiophene oxides 15a-c bearing a similar substitution pattern as their parent diaryl sulfoxides exhibited poor performance (entries 11-13).

PAH sulfoniumization scope

With reagent 9e in hand, the PAH scope was investigated (Scheme 2). To our delight—and in stark contrast to the thianthrenation protocol—a variety of larger PAHs including 1,1'-binaphthyl (1b), triphenylene (1c), perylene (1d), pyrene (1e), dibenzo[g,p]chrysene (1f), corannulene (1g) and coronene (1h) could undergo C-H sulfoniumization to yield the sulfonium salts 14b–h in good yields. Key to achieving high yields of products 14f–h was the solvent change from CH₂Cl₂ to 1,2-dichloroethane and prior solubilization of the PAHs under reflux before adding Tf₂O and H₂SO₄ under ambient conditions to form the reactive cationic intermediate from reagent 9e. Interestingly, the bis-adduct 14d' was observed as a side-product in the reaction with perylene, which could be favored by addition of an excess amount of 9e, Tf₂O and H₂SO₄ to obtain

14d' in 34% yield. Limitations include larger PAHs such as quaterrylene or hexabenzocoronene, which did not show reasonable solubility in refluxing 1,2-dichloroethane (see the ESI†). Notably, a series of PAH-sulfonium salts demonstrated exceptional solubility in MeOH, with values of >160 mg mL⁻¹ for **14d** and >297 mg mL⁻¹ for **14h**—over 1000 times greater than those of pristine perylene (0.16 mg mL⁻¹) and coronene (0.09 mg mL⁻¹) in MeOH. Additionally, **14d** was found to dissolve even in deionized H₂O with a solubility of 4.6 mg mL⁻¹.



Scheme 2 PAH sulfoniumization scope. ^aConditions: 1 (1.0 equiv.), **9e** (3.0 equiv.), Tf_2O (9.0 equiv.), H_2SO_4 (4.6 equiv.), 1,2-dichloroethane, rt (24 °C), 5 h. ^bPAH was dissolved in refluxing 1,2-dichloroethane prior to the addition of Tf_2O and H_2SO_4 (see the ESI†).

Transformations of PAH sulfonium salts

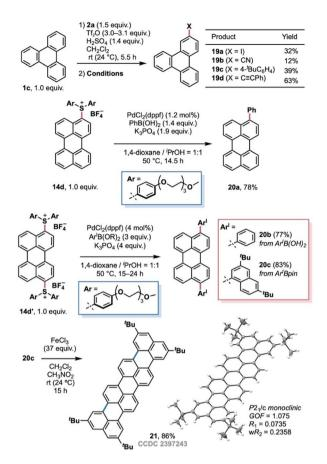
Motivated by the multitude of functional group interconversions from thianthrenium/diarylsulfonium salts and driven by our interest in site-selective π -extension of the PAH systems, we applied several transformations to the functionalized PAHs according to the report by Ritter and co-workers.¹² First, we examined sequential functionalization of triphenylene by consecutive thianthrenation with **2a** followed by photo-induced iodination/cyanation, Suzuki-Miyaura cross-coupling and Sonogashira-Hagihara coupling reactions.¹⁸ We found that iodination, Suzuki-Miyaura coupling and Sonogashira-Hagihara coupling and Sonogashira-Hagihara coupling to afford **19a**, **19c** and **19d** in overall 33%, 39% and 63% yields, respectively. On the other hand, photo-induced cyanation was somehow incompatible, affording **19b** in only 12% yield.

Next, we verified the transformability of the bis(4alkoxyphenyl)sulfonium group on 14, as there is no precedent for the selective incorporation of acyclic triarylsulfonium salts in cross-coupling reactions in the literature (Scheme 3). Grati-Suzuki-Miyaura cross-coupling of bis(4-alkoxfyingly, ylphenyl)(perylene-3-yl)sulfonium salt 14d with phenylboronic acid preferentially gave 3-phenylperylene 20a in 78% yield. Motivated by this result, we also examined the two-fold crosscoupling between perylene bis-sulfonium salt 14d' with phenylboronic acid and (3,6-di-tert-butylnaphthalen-1-yl)boronic acid pinacol ester, and diarylated perylenes 20b and 20c were obtained in high yields (77% and 83%). Dinaphthylperylene 20c was further extended to tetra-tert-butylquaterrylene 21 (ref. 19-21) by a FeCl₃-promoted Scholl reaction, resulting in a high yield of 86%. Notably, 3,10-di-functionalized perylenes such as 3,10-dibromoperylene are an important structural motif as precursors for further cross-coupling for the synthesis of perylene-conjugated molecules as demonstrated here. However, the preparation of typically employed 3,10-dibromoperylene by bromination of bare perylene and its purification are often problematic due to the poor solubility of the products and the difficulty of separating them from other isomers such as 3,9dibromoperylene.²² In this context, the present PAHsulfoniumization strategy including solubilization and further functionalization offers an alternative synthetic tool for the efficient conversion of poorly soluble PAHs, bypassing theoftentimes problematic-traditional bromination process.

The structure of **21** was elucidated by X-ray diffraction analysis for the first time (for further information, see the ESI[†]). Compared to a previous synthetic attempt for **21** from a naphthalene oligomer by Müllen and co-workers,^{19–21} our synthetic route to **21** offers several advantages in terms of step economy, the use of readily available pristine perylene as a starting material, the absence of aromatic ring rearrangement in the Scholl reaction, and a two-step APEX reaction with high yields.

Photophysical properties of perylene sulfonium salts

During the scope studies, we observed that the sulfoniumization strategy not only increased the solubility of PAH adducts in organic solvents, but also enabled the handling of these compounds in aqueous solution (*vide supra*). As the perylene



Scheme 3 Transformation of PAH-sulfonium salts. Conditions for the synthesis of **19a**: RuCl₂(bpy)₃·6H₂O (3.3 mol%), CuBF₄(MeCN)₄ (1.0 equiv.), Lil (9.8 equiv.), MeCN/DMSO, blue LED, rt (23 °C), 21 h; conditions for the synthesis of **19b**: RuCl₂(bpy)₃·6H₂O (2.5 mol%), CuBF₄(MeCN)₄ (1.3 equiv.), NⁿBu₄CN (2.5 equiv.), MeCN, blue LED, rt (24 °C), 21 h; conditions for the synthesis of **19c**: PdCl₂(dppf) (2.2 mol%), (4-tert-butylphenyl)boronic acid (1.4 equiv.), K₃PO₄ (2.0 equiv.), EtOH/1,4-dioxane, 50 °C, 48 h; conditions for the synthesis of **19d**: PdCl₂(dppf) (2.7 mol%), phenylacetylene (1.4 equiv.), Cul (21 mol%), *N*-methylmorpholine (2.1 equiv.), 1,4-dioxane, 40 °C, 48 h.

core is well-known for its interesting photophysical properties, especially with regard to its diimide derivatives,²³ we were interested in investigating the perylene mono- and bis-sulfonium salts further. Both the mono-adduct (14d) and bis-adduct (14d') show red-shifted absorption maxima (λ_{abs} (14d) = λ_{abs} (14d') = 470 nm) compared to the parent perylene (λ_{abs} (perylene) = 437 nm) in CH₂Cl₂ (Fig. 3A). With regard to fluorescence, the emission maximum of mono-adduct 14d (λ_{em} (14d) = 518 nm) is red-shifted in comparison to perylene (λ_{em} (perylene) = 442 nm) due to charge separation (see density-functional theory (DFT) calculations and HOMO/LUMO representations in the ESI†), while the bis-adduct 14d' shows a minor blue shift (λ_{em} (14d') = 480 nm) with a small Stokes shift compared to 14d (Fig. 3B).

This implies that the vibrational structure, as observed in rigid perylene, is largely restored in **14d**', whereas significant structural relaxation and charge transfer occur in **14d**'. Furthermore, the water-soluble mono-adduct **14d** shows

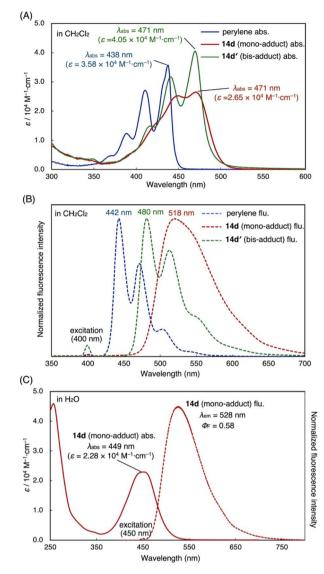


Fig. 3 (A) Absorption and (B) emission spectra of 14d, 14d' and perylene in CH₂Cl₂. (C) Absorption and emission spectra of 14d in H₂O.

a broad absorption band with a maximum at $\lambda_{abs} = 449$ nm, an emission with a maximum peak at $\lambda_{em} = 528$ nm and a fluorescence quantum yield of (Φ_F) = 0.58 in H₂O (Fig. 3C).

Mitochondria-selective bio-imaging

With better insight into the photophysical properties of the perylene sulfonium salt **14d** and its good solubility in H_2O , imaging of HeLa cells with **14d** was performed (Fig. 4).

Notably, perylene derivatives have previously been identified as promising candidates for bio-imaging.²⁴ Stimulated by this finding, **14d** was incubated with HeLa cells for 30 min at 37 °C. Confocal microscopy images showed that its fluorescence was observed in the cells without any signs of cytotoxicity (Fig. 4A and S6†). Interestingly, it appeared to localize to specific organelles, which was validated using a mitochondrial marker. The Pearson correlation coefficients (*r*) for colocalization between each image were calculated to be 0.77 ± 0.02 (mean \pm

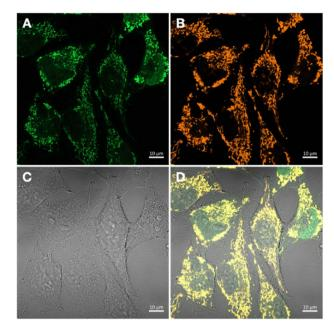


Fig. 4 Confocal microscopic imaging of HeLa cells with **14d**. (A) Fluorescence of **14d** and (B) mitochondrial marker. (C) Differential interference contrast (DIC). (D) Merged images of A, B and C.

SE), supporting good correlation in mitochondria selective imaging (Fig S10[†]). This aligns well with the tendency of delocalized lipophilic cations (DLCs) to accumulate in mitochondria, as their lipophilic nature enables them to cross the membrane, drawn by its negative potential.²⁵ To the best of our knowledge, this represents the first example of sulfonium salt localization in mitochondria.

Conclusions

Herein, a sulfoniumization strategy for the one-step solubilization and functionalization of PAHs is presented. Based on the disclosed scope limitations of the thianthrenation for PAHs, a tether-/core-based screening of plausible sulfoxide reagents identified diaryl sulfoxide bearing solubilizing TEG ether sidechains as a superb sulfoniumization reagent to enable the regioselective C-H functionalization of large PAH systems. The application of the PAH sulfonium salts is highlighted by various functional group interconversions. Upon sulfoniumization of the bare PAH, Suzuki-Miyaura cross-coupling followed by Scholl-type annulation offers a new, regioselective APEX pathway. The promising water solubility and photophysical properties of the perylene sulfonium salt were showcased in the bio-imaging of cells, demonstrating selective mitochondrial staining with no signs of cytotoxicity. We hope that this work sparks further interest in the selective functionalization and solubilization of PAHs to address current limitations in the characterization and modification of polyaromatic materials. Further detailed studies on the sulfoniumization of other nanocarbons, bio-imaging and the structure-function relationship with various PAH-sulfonium salts including 14d are currently underway.

Data availability

Experimental and characterization data, including crystallographic data [3a major regioisomer (CCDC No. 2408570), 3a minor regioisomer (CCDC No. 2408571), 3b (CCDC No. 2408572), and 21 (CCDC No. 2397243)], and NMR spectra, as well as computational investigations. The data supporting this article have been included as part of the ESI.[†]

Author contributions

J. E. E. and T. O. contributed equally.

Conflicts of interest

There are no conflicts to declare.

Acknowledgements

We thank the Deutsche Forschungsgemeinschaft (GRK 2678-437785492, J. E. E.) and the Verband der Chemischen Industrie (VCI, Fonds der Chemischen Industrie, J. E. E.) for generous financial support. This study was supported by the Uehara Memorial Foundation (to K. I.), the Chugai Foundation for Innovative Drug Discovery Science (to K. I.), the Sumitomo Foundation (2300884, to H. I.), the Foundation of Public Interest of Tatematsu (22B025, to H. I.), the Kondo Memorial Foundation (2022-03, to H. I.), and the NAGAI Foundation of Science & Technology (to H. I.). We thank Dr Keigo Yamada and Mr Daiki Imoto for X-ray diffraction measurement, Dr Akiko Yagi (Nagoya University) for helpful discussion of this work and Prof. Masayasu Taki (Gifu University) for fruitful discussion about bio-imaging. The computations were performed at the Research Center for Computational Science, Okazaki, Japan (Project Nos. 23-IMS-C061 and 24-IMS-C059).

Notes and references

- (a) H. Klauk, Chem. Soc. Rev., 2010, 39, 2643; (b) S.-I. Kawano, T. Hamazaki, A. Suzuki, K. Kurahashi and K. Tanaka, Chem.– Eur. J., 2016, 22, 15674; (c) S. R. Forrest, Nature, 2004, 428, 911; (d) C. Wang, H. Dong, W. Hu, Y. Liu and D. Zhu, Chem. Rev., 2012, 112, 2208; (e) L. Zhang, Y. Cao, N. S. Colella, Y. Liang, J.-L. Brédas, K. N. Houk and A. L. Briseno, Acc. Chem. Res., 2015, 48, 500.
- 2 (a) N. Panwar, A. M. Soehartono, K. K. Chan, S. Zeng, G. Xu,
 J. Qu, P. Coquet, K.-T. Yong and X. Chen, *Chem. Rev.*, 2019,
 119, 9559; (b) A. T. Krasley, E. Li, J. M. Galeana,
 C. Bulumulla, A. G. Beyene and G. S. Demirer, *Chem. Rev.*, 2024, 124, 3085.
- 3 H. Ito, K. Ozaki and K. Itami, *Angew. Chem., Int. Ed.*, 2017, 56, 11144.
- 4 W. Matsuoka, H. Ito, D. Sarlah and K. Itami, *Nat. Commun.*, 2021, **12**, 3940.
- 5 W. Matsuoka, K. P. Kawahara, H. Ito, D. Sarlah and K. Itami, *J. Am. Chem. Soc.*, 2023, **145**, 658.

- 6 (a) C. A. Hunter and J. K. M. Sanders, J. Am. Chem. Soc., 1990, 112, 5525; (b) M. Rapacioli, F. Calvo, F. Spiegelman, C. Joblin and D. J. Wales, J. Phys. Chem. A, 2005, 109, 2487; (c) N. J. Silva, F. B. C. Machado, H. Lischka and A. J. A. Aquino, Phys. Chem. Chem. Phys., 2016, 18, 22300; (d) K. Carter-Fenk and J. M. Herbert, Phys. Chem. Chem. Phys., 2020, 22, 24870.
- 7 T. Seo, N. Toyoshima, K. Kubota and H. Ito, *J. Am. Chem. Soc.*, 2021, **143**, 6165.
- 8 S. Fujiki, K. Amaike, A. Yagi and K. Itami, *Nat. Commun.*, 2022, **13**, 5358.
- 9 H.-A. Lin, Y. Sato, Y. Segawa, T. Nishihara, N. Sugimoto, L. T. Scott, T. Higashiyama and K. Itami, *Angew. Chem., Int. Ed.*, 2018, 57, 2874.
- 10 X.-H. Ma, X. Gao, J.-Y. Chen, M. Cao, Q. Dai, Z.-K. Jia, Y.-B. Zhou, X.-J. Zhao, C. Chu, G. Liu and Y.-Z. Tan, *J. Am. Chem. Soc.*, 2024, **146**, 2411.
- 11 X. Zhu, Q. Chen, H. Zhao, Q. Yang, Goudappagouda, M. Gelléri, S. Ritz, D. Ng, K. Koynov, S. H. Parekh, V. K. Chetty, B. K. Thakur, C. Cremer, K. Landfester, K. Müllen, M. Terenzio, M. Bonn, A. Narita and X. Liu, *J. Am. Chem. Soc.*, 2024, **146**, 5195.
- 12 F. Berger, M. B. Plutschack, J. Riegger, W. Yu, S. Speicher, M. Ho, N. Frank and T. Ritter, *Nature*, 2019, 567, 223.
- 13 F. Juliá, Q. Shao, M. Duan, M. B. Plutschack, F. Berger, J. Mateos, C. Lu, X.-S. Xue, K. N. Houk and T. Ritter, *J. Am. Chem. Soc.*, 2021, **143**, 16041.
- 14 P. S. Engl, A. P. Häring, F. Berger, G. Berger, A. Pérez-Bitrián and T. Ritter, J. Am. Chem. Soc., 2019, 141, 13346.
- 15 R. A. Roberts, B. E. Metze, A. Nilova and D. R. Stuart, *J. Am. Chem. Soc.*, 2023, **145**, 3306.
- 16 J. Yan, A. P. Pulis, G. J. P. Perry and D. J. Procter, *Angew. Chem., Int. Ed.*, 2019, **58**, 15675.
- 17 J. Sprachmann, A. Petrik, C. Douglas and O. Dumele, *ChemRxiv*, 2024, DOI: 10.26434/chemrxiv-2024-4nh7w-v2.
- 18 X.-Y. Chen, X.-X. Nie, Y. Wu and P. Wang, *Chem. Commun*, 2020, **56**, 5058.
- 19 A. Bohnen, K.-H. Koch, W. Lüttke and K. Müllen, *Angew. Chem., Int. Ed.*, 1990, **29**, 525.
- 20 K.-H. Koch and K. Müllen, Chem. Ber., 1991, 124, 2091.
- 21 U. Scherf and K. Müllen, Synthesis, 1992, 23.
- 22 (a) N. V. Korovina, C. H. Chang and J. C. Johnson, *Nat. Chem.*, 2020, **12**, 391; (b) A. Matsumoto, M. Suzuki, H. Hayashi, D. Kuzuhara, J. Yuasa, T. Kawai, N. Aratani and H. Yamada, *Chem.-Eur. J.*, 2016, **22**, 14462; (c) K. Hayashi and M. Inouye, *Eur. J. Org Chem.*, 2017, 4334.
- 23 B. Zhang, H. Soleimaninejad, D. J. Jones, J. M. White,
 K. P. Ghiggino, T. A. Smith and W. W. H. Wong, *Chem. Mater.*, 2017, 29, 8395.
- 24 (a) M. Sun, K. Müllen and M. Yin, *Chem. Soc. Rev.*, 2016, 45, 1513; (b) M. Moniruzzaman, S. D. Dutta, K.-T. Lim and J. Kim, *ACS Omega*, 2022, 7, 37388.
- 25 H. Zhu, J. Fan, J. Du and X. Peng, Acc. Chem. Res., 2016, 49, 2115.