# **RSC Advances**

## PAPER

Cite this: RSC Adv., 2014, 4, 19891



View Article Online View Journal | View Issue

# Cs<sub>2</sub>CO<sub>3</sub> promoted direct C–H bond sulfenylation of imidazo[1,2-*a*]pyridines and related heteroarenes in ionic liquid<sup>†</sup>

Zhaochang Gao, Xun Zhu and Ronghua Zhang\*

Received 12th February 2014 Accepted 17th April 2014 An efficient and novel method was developed for the synthesis of 3-sulfenyl imidazo[1,2-a]pyridines in good to excellent yields via a  $Cs_2CO_3$  promoted direct sulfenylation of imidazo[1,2-a]pyridines. The reaction proceeds smoothly with a wide range of structurally diverse heteroarenes and disulfides. This protocol is environmentally friendly because it is free of transition-metal catalysts and utilizes aryl-substituted imidazolium-based ionic liquid rather than volatile organic solvents.

#### Introduction

DOI: 10.1039/c4ra01240b

www.rsc.org/advances

Sulfur-containing substances are an important class of compounds, which exist in a variety of natural products and synthetic drugs and play a significant role in medicinal chemistry for their biological activities.<sup>1</sup> Sulfenyl aza-aromatics are especially valued due to their comprehensive therapeutic value against a variety of diseases, such as tubulin polymerization, human breast cancer and other tumors,<sup>2,3</sup> and vascular<sup>4</sup> and respiratory disorders.<sup>5</sup>

Imidazopyridine and its derivatives exist in a variety of natural products and have attracted much attention due to their important biological activities and broad utilization in the pharmaceutical industry. Generally, the pharmacological profile is mainly dependent on the nature of the substitutional groups and introduction of sulfenyl groups on the aza-aromatic rings could impart markedly biological properties to the compounds, for example, 3-sulfenyl indoles, 3-sulfenyl pyrroles and 3-sulfenyl imidazopyridines are of considerable therapeutic value against a variety of diseases.<sup>6</sup>

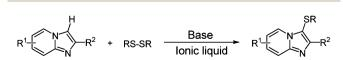
Since the discovery of the important applications of sulfurcontaining agent, many strategies for the construction of carbon–sulfur bond have been developed in recent years.

Research on copper-catalyzed Ullmann-type carbon–sulfur couplings have made great progresses in recent years.<sup>7</sup> Chan– Evans–Lam-type reactions are also very efficient for C–S bond formation.<sup>8</sup> Base-promoted procedure *via* reductive coupling of tosylhydrazones with thiols under metal-free conditions has been reported recently.<sup>9</sup> As an important and attractive method, Friedel–Crafts reaction combined with selective C–H bond activation strategy has also been used for the selective C–S bond formation.<sup>10</sup> In view of the synthetic strategies as indicated above, a number of procedures have been devised for sulfenylation of electron-rich aza-aromatics with transition-metal catalysts,<sup>11</sup> new sulfur reagents<sup>12</sup> and stoichiometric amounts of promoters.<sup>13</sup>

In recent years, rare earth metal catalysts were extensively used in organic synthesis.<sup>14</sup> Cerium(III) chloride has emerged as a cheap, nontoxic, water-tolerant and very useful Lewis acid catalyst, which can promote the reactions of electron-rich aza-aromatics with several electrophiles to form carbon–sulfur, carbon–nitrogen, carbon–oxygen, and carbon–carbon bonds.<sup>15</sup>

In compliance to green chemistry principles, "ionic liquids" (ILs) constitute an attractive alternate in the field of organic synthesis, electrochemistry and separation process due to catalyst recycling, improve selectivity and ease in product isolation. Henceforth, imidazolium based ILs have been utilized widely in current organic chemistry.<sup>16</sup>

Although a number of synthetic protocols have been developed for the sulfenylation of electron-rich aza-aromatics, it is still desirable to explore new methods avoid using metal catalyst and complex sulfur-containing reagent under environmentally friendly reaction condition. Towards research in developing new methods for the carbon-heteroatom bond forming reactions, an efficient and simple base promoted direct C–H bond sulfenylation of imidazo[1,2-*a*]pyridines and related heteroarenes with disulfides in aryl-substituted imidazolium-based ionic liquid has been developed (Scheme 1).



Scheme 1 Base promoted 3-sulfenylation of imidazo[1,2-*a*]pyridines in ionic liquid.

Department of Chemical Engineering, Yancheng Institute of Industry Technology, Yancheng 224005, P. R. China. E-mail: rong\_hua\_zhang@163.com; Fax: +86 (0515) 88583630

<sup>†</sup> Electronic supplementary information (ESI) available: See DOI: 10.1039/c4ra01240b

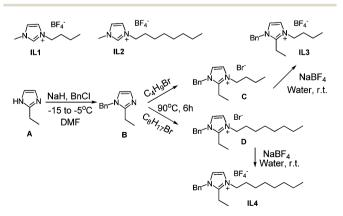
## Results and discussion

Inspired by the outcomes of recent reports on base promoted direct C–H bond sulfenylation in volatile organic solvents<sup>17</sup> and the decisive role of ionic liquids in organic synthesis,<sup>18</sup> we designed aryl-substituted 2-ethyl-imidazolium-based ionic liquid 1-benzyl-3-butyl 2-ethyl-imidazolium tetrafluoroborate ([BnEBIm]BF<sub>4</sub>) and 1-benzyl-3-octyl 2-ethyl-imidazolium tetrafluoroborate ([BnEOIm]BF<sub>4</sub>) and investigated their solvent effect for the present reaction (Scheme 2).<sup>16</sup>g

We started our studies by reacting phenyl disulfide with 2phenylimidazo[1,2-*a*]pyridine in the presence of 2 equivalents of  $Cs_2CO_3$  in DMSO at 80 °C under an air atmosphere. However, only 32% yield of product was detected after 15 hours reaction. Encouraged by this result, the reaction was optimized and the results are summarized in Table 1.

At first, several kinds of bases were tested and it was found that other bases such as K<sub>2</sub>CO<sub>3</sub>, KHCO<sub>3</sub>, KF, NaOH and *t*BuOK were less effective compared to Cs<sub>2</sub>CO<sub>3</sub> due to their higher or lower  $pK_a$  value (Table 1, entries 1–6). Subsequently, several solvents such as DMSO, EtOH, CH<sub>3</sub>CN, DMC, toluene and ionic liquids were tested for the reaction (Table 1, entries 7-14). Results show that ionic liquids can give moderate to excellent yield of the desired product and the highest yield was obtained in IL4, which may because the aryl and alkyl substituted groups of ionic liquids increased the interaction and solubility of reactants. However, when IL3 was used as the solvent, work-up manipulation is easier than IL4 because the melting point of IL4 is about 60 °C. Reducing the dosage of base from 2 equivalents to 1.5 and 1.0 equivalent led to decrease of the yield of 3a from 89% to 77% and 53% (Table 1, entries 15-16). When the reaction was carried out at 50 °C instead of 80 °C, the yield of 3a decreased from 89% to 20% (Table 1, entries 17-18). Blank experiment show that the reaction cannot proceed without the use of base (Table 1, entry 19).

In order to extend the scope of this methodology, a variety of imidazo[1,2-*a*]pyridines were allowed to reacted with disulfides under optimized conditions. As can be seen from Table 2, the direct C–H bond sulfenylation reactions of imidazo[1,2-*a*]pyridines with disulfides generated the corresponding products in good to excellent yields.



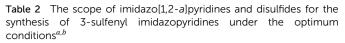
**Scheme 2** Simple routes for the synthesis of aryl-substituted imidazolium-based ionic liquids.

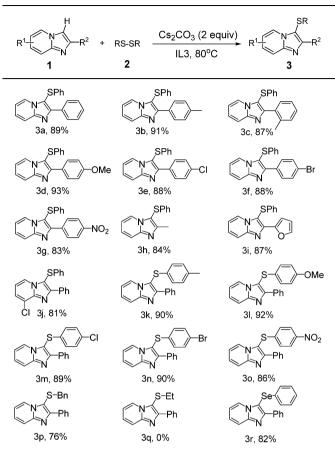
Table 1 Optimization of reaction conditions for sulfenylation of imidazo[1,2-a]pyridines<sup>*a*</sup>

H + PhSSPh = Base, Solvent + PhSSPh = Base,				
Entry	Base	Solvent	Temp (°C)	Yield <sup>b</sup> (%)
1	$Cs_2CO_3$	DMSO	80	32
2	$K_2CO_3$	DMSO	80	11
3	KHCO3	DMSO	80	0
4	KF	DMSO	80	0
5	NaOH	DMSO	80	23
6	tBuOK	DMSO	80	15
7	$Cs_2CO_3$	EtOH	80	36
8	$Cs_2CO_3$	CH <sub>3</sub> CN	80	31
9	$Cs_2CO_3$	DMC	80	Trace
10	$Cs_2CO_3$	Toluene	80	Trace
11	$Cs_2CO_3$	IL1	80	56
12	$Cs_2CO_3$	IL2	80	68
13	$Cs_2CO_3$	IL3	80	89
14	$Cs_2CO_3$	IL4	80	91
$15^{c}$	$Cs_2CO_3$	IL3	80	77
$16^d$	$Cs_2CO_3$	IL3	80	53
17	$Cs_2CO_3$	IL3	100	89
18	$Cs_2CO_3$	IL3	50	20
19	—	IL3	80	0

<sup>*a*</sup> Reaction conditions: **1a** (0.5 mmol), **2a** (0.5 mmol), base (1 mmol), solvent (1 mL), 15 h, 80 °C in a 25 mL flask. <sup>*b*</sup> Yield of isolated product after column chromatography. <sup>*c*</sup> 1.5 equivalent of base was used. <sup>*d*</sup> 1.0 equivalent of base was used.

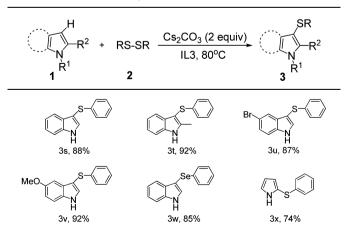
Electron-donating and electron-withdrawing groups on the benzene rings of imidazo [1,2-a] pyridines were tolerated. Benzene rings of imidazo[1,2-a]pyridines with electrondonating groups (Table 2, entries 3b-d), such as CH<sub>3</sub> and OCH<sub>3</sub>, gave a slightly higher yield than those bearing electron-withdrawing groups, such as Cl, Br and NO<sub>2</sub> (Table 2, entries 3e-g). Benzene rings of imidazo [1,2-a] pyridines bearing CH<sub>3</sub> group at the ortho-position of the benzene ring afforded the corresponding product in 87% yield, compared with the yield of 91%, when the CH<sub>3</sub> group was located at the para-position of the benzene ring (Table 2, entries 3b-c). The result represented a slight ortho-position effect of imidazo[1,2-a]pyridines. Under the present reaction conditions, imidazo[1,2-a]pyridines bearing furan group can be easily converted to the desired product 3i in 87% yield (Table 2, entry 3i). To our delight, imidazo[1,2-a]pyridines bearing alkyl group can also be transformed to the desired product 3h in 84% yield (Table 2, entry 3h). On another hand, various disulfides used for the direct C-H bond sulfenylation reaction were also investigated. Disulfides bearing electron-donating groups on R (Table 2, entries 3k-l) gave better yields than those bearing electron-withdrawing groups (Table 2, entries 3m-o). It was worth noting that dibenzyl disulfide could also be converted to the corresponding product 3r in 82% under the presence reaction condition (Table 2, entry 3r). However, alkyl disulfides could not afford the





<sup>*a*</sup> Reaction conditions: **1a** (0.5 mmol), **2a** (0.5 mmol),  $Cs_2CO_3$  (1 mmol), IL3 (1 mL), 15 h, 80 °C in a 25 mL flask. <sup>*b*</sup> Yield of isolated product after column chromatography.

Table 3The scope of other electron-rich heterocycles and disulfidesfor direct C-H bond sulfenylation reaction



<sup>*a*</sup> Reaction conditions: **1a** (0.5 mmol), **2a** (0.5 mmol), Cs<sub>2</sub>CO<sub>3</sub> (1 mmol), IL3 (1 mL), 15 h, 80 °C in a 25 mL flask. <sup>*b*</sup> Yield of isolated product after column chromatography.

desired product under the optimized reaction conditions (Table 2, entry **3q**).

Other electron-rich heterocycles such as indoles and pyrroles were also tested under the present optimized reaction condition. To our delight, they can both transformed to the desired products in good to excellent yield after simple work-up manipulation steps and the results was listed in Table 3. Under the present reaction condition, diphenyl diselenide can also react with 1-*H* indole to form the desired product in 85%.

With respect to the reaction mechanism we assume that deprotonation of the heterocycle afforded an anion was a key reaction step. Then the anion reacted with disulfide by nucle-ophilic attack, resulting in C–S bond formation.<sup>17,18</sup>

#### Conclusions

In conclusion, we have developed an efficient and environmentally friendly  $Cs_2CO_3$  promoted direct C–H bond sulfenylation of imidazopyridines, indoles, and pyrroles with disulfides in aryl-substituted imidazolium-based ionic liquid rather than volatile organic solvents. Further more, this protocol is free of transition-metal catalyst and ionic liquid designed above can be reused *via* an easy work-up manipulation. A wide range of heterocycles with both electron-releasing and electron-withdrawing groups were tested and the corresponding sulfenyl heterocycles were obtained in good to excellent yields.

#### Experimental

All chemicals (AR grade) were obtained from commercial sources and were used without further purification. Petroleum ether (PE) refers to the fraction boiling in the 60–90 °C range. The progress of the reactions was monitored by TLC (silica gel, Polygram SILG/UV 254 plates). Column chromatography was performed on Silicycle silica gel (200–300 mesh). Melting points were obtained using a Yamato melting point apparatus Model MP-21 and are uncorrected. IR spectra were recorded on a Shimadzu spectrophotometer using KBr discs. <sup>1</sup>H and <sup>13</sup>C NMR spectra were obtained using a Bruker DRX 500 (500 MHz) spectrometer in CDCl<sub>3</sub> or DMSO-d<sub>6</sub> with TMS as the internal standard. All the products are known compounds and they were identified by comparison of their physical and spectral data with those reported in the literature.

# General procedure for the synthesis of aryl-substituted imidazolium-based ionic liquid

(1) Sodium hydride (60% suspension, 40 mmol) was placed in a two-necked flask and 2-ethyl imidazole (20 mmol) in DMF (20 mL) was added under nitrogen atmosphere at -15 °C. The reaction mixture was stirred for another 30 min at -15 °C, and then benzyl chloride (20 mmol) was added. The temperature of the reaction was raised to -5 °C and the reaction mixture was stirred for another 3 hours under N<sub>2</sub>. After completion, reaction was quenched with methanol (5 mL) and solvent was evaporated to give the crude product which was purified using silica gel column chromatography to obtain B in 92% yield.

(2) Alkyl bromide (25 mmol) was added to B (20 mmol) in THF (20 mL) and the reaction was stirred for 4–6 hours at 80  $^{\circ}$ C. The reaction mixture was dried under reduced pressure and column chromatography over silica gel provided the desired compounds C and D in the yield of 91% and 90%.

(3) To the solutions of the imdazolium halides C and D (20 mmol) in water (20 mL) was added NaBF<sub>4</sub> (21 mmol) and the reaction mixture was stirred for 1.5 h at room temperature. Reaction mixture was extracted with dichloromethane (3 × 10 mL) and purified by column chromatography to obtain ionic liquid IL3 and IL4 in the yield of 95% and 94%.

# General procedure for sulfenylation of heterocycles with disulfides

A mixture of heterocycle (0.5 mmol), disulfide (0.5 mmol) and  $Cs_2CO_3$  (1 mmol) were added in IL3 (1 mL) at 80 °C in a flask. The reaction was carried out under an air atmosphere for about 15 h until complete consumption of starting material as monitored by TLC. The solution was extracted with ethyl ether (3 × 10 mL). And then the organic layer was separated and concentrated under vacuum and the crude product was purified by column chromatography (PE : EtOAc, 15 : 1) or recrystallization (PE : EtOAc, 5 : 1) to provide the analytically pure product. The ionic liquid layer was washed with water (2 × 2 mL) and separated *via* simple work-up manipulation. And the ionic liquid can be easily recycled after drying under vacuum.

## Acknowledgements

This project was funded by the joint innovation and research funding of Jiangsu province, joint research project (no. BY2013060).

## Notes and references

- 1 (a) R. L. Sundberg, Indoles, Academic, London, 1996; (b)
  A. R. Katritzky and A. F. Pozharskii, Handbook of Heterocyclic Chemistry, Pergamon, Oxford, 2000; (c)
  G. W. Gribble, J. Chem. Soc., Perkin Trans. 1, 2000, 1045; (d)
  A. Casapullo, G. Bifulco, I. Bruno and R. Riccio, J. Nat. Prod., 2000, 63, 447; (e) T. R. Garbe, M. Kobayashi,
  N. Shimizu, N. Takesue, M. Ozawa and H. Yukawa, J. Nat. Prod., 2000, 63, 596; (f) S. Cacchi and G. Fabrizi, Chem. Rev., 2005, 105, 2873; (g) B. Bao, Q. Sun, X. Yao, J. Hong,
  C. O. Lee, C. J. Sim, K. S. Im and J. H. Jung, J. Nat. Prod., 2005, 68, 711.
- 2 (a) M. C. Van Zandt, M. L. Jones, D. E. Gunn, L. S. Geraci,
  J. H. Jones, D. R. Sawicki, J. Sredy, J. L. Jacot,
  A. T. Dicioccio, T. Petrova, A. Mitschler and A. D. Podjarny,
  J. Med. Chem., 2005, 48, 3141; (b) G. R. Humphrey and
  J. T. Kuethe, Chem. Rev., 2006, 106, 2875.
- 3 G. De Martino, M. C. Edler, G. La Regina, A. Coluccia,
  M. Barbera, D. Barrow, R. I. Nicholson, G. Chiosis,
  A. Brancale, E. Hamel and R. Silvestri, *J. Med. Chem.*, 2006,
  49, 947.

- 4 N. Zhou, W. Zeller, M. Krohn, H. Anderson, J. Zhang, E. Onua, A. S. Kiselyov, J. Ramirez, G. Halldorsdottir, T. Andrésson, M. E. Gurney and J. Singh, *Bioorg. Med. Chem. Lett.*, 2009, **19**, 123.
- 5 D. Ainge, M. Butters, E. Merifield, R. Ramakrishnan, R. N. Rayapati, P. R. Sharma and C. Thomson, PCT Int. Appl. WO 2011004182 A1, January, 13, 2011.
- 6 (a) S. K. Guchhait, A. L. Chandgude and G. Priyadarshani, J. Org. Chem., 2012, 77, 4438; (b) R. L. Yan, H. Han, C. Ma, Z. Y. Ren, X. A. Gao, G. S. Huang and Y. M. Liang, J. Org. Chem., 2012, 77, 2024; (c) H. Cao, H. Y. Zhan, Y. G. Lin, X. L. Lin, Z. D. Du and H. F. Jiang, Org. Lett., 2012, 14, 1688; (d) O. N. Burchak, L. Mugherli, M. Ostuni, J. J. Lacapère and M. Balakirev, J. Am. Chem. Soc., 2011, 133, 10058; (e) P. Liu, C. L. Deng, X. S. Lei and G. O. Lin, Eur. J. Org. Chem., 2011, 36, 7308; (f) S. Mishra and R. Ghosh, Synthesis, 2011, 3463; (g) N. Chernyak and V. Gevorgyan, Angew. Chem., Int. Ed., 2010, 49, 2743; (h) H. Wang, Y. Wang, C. Peng, J. Zhang and Q. Zhu, J. Am. Soc., 2010, 132, 13217; (i) E. Kianmehr, Chem. M. Ghanbari, M. N. Niri and R. Faramarzi, J. Comb. Chem., 2010, 12, 41; (j) A. Herath, R. Dahl and N. D. P. Cosford, Org. Lett., 2010, 12, 412.
- 7 (a) J. Hassan, M. Sévignon, C. Gozzi, E. Schulz and M. Lemaire, *Chem. Rev.*, 2002, **102**, 1359; (b) C. Savarin, J. Srogl and L. S. Liebeskind, *Org. Lett.*, 2002, **4**, 4309; (c) L. Rout, T. K. Sen and T. Punnlyamurthy, *Angew. Chem.*, *Int. Ed.*, 2007, **46**, 5583.
- 8 (a) P. S. Herradura, K. A. Pendola and R. K. Guy, Org. Lett., 2000, 2, 2019; (b) D. Ma, Y. Zhang, J. Yao, S. Wu and F. Tao, J. Am. Chem. Soc., 1998, 120, 12459; (c) N. Taniguchi, Synlett, 2006, 2006, 1351; (d) N. Taniguchi, J. Org. Chem., 2007, 72, 1241.
- 9 (a) Q. Ding, B. Cao, J. Yuan, X. Liu and Y. Peng, Org. Biomol. Chem., 2011, 9, 748; (b) Q. Ding, X. Liu, J. Yu, Q. Zhang, D. Wang, B. Cao and Y. Peng, Tetrahedron, 2012, 68, 3937.
- 10 (a) X. Zhao, E. Dimitrijević and V. M. Dong, J. Am. Chem. Soc., 2009, 131(10), 3466; (b) O. Saidi, J. Marafie, A. E. W. Ledger, P. M. Liu, M. F. Mahon, G. Kociok-Köhn, M. K. Whittlesey and C. G. Frost, J. Am. Chem. Soc., 2011, 133(48), 19298; (c) W. Ge, X. Zhu and Y. Wei, Eur. J. Org. Chem., 2013, 6015.
- 11 (a) M. Tudge, M. Tamiya, C. Savarin and G. R. Humphrey, Org. Lett., 2006, 8, 565; (b) Z. Li, J. Q. Hong and X. J. Zhou, Tetrahedron, 2011, 67, 3690; (c) Z. Li, L. Hong, R. Liu, J. Shen and X. Zhou, Tetrahedron Lett., 2011, 52, 1343; (d) Y.-J. Guo, R.-Y. Tang, J.-H. Li, P. Zhong and X.-G. Zhang, Adv. Synth. Catal., 2009, 351, 2615; (e) X.-L. Fang, R.-Y. Tang, P. Zhong and J.-H. Li, Synthesis, 2009, 24, 4183.
- 12 (a) K. Tomita, A. Terada and R. Tachikawa, *Heterocycles*, 1976, 4, 729; (b) S. Jain, K. Shukla, A. Mukhopadhyay, S. N. Suryawanshi and D. S. Bhakuni, *Synth. Commun.*, 1990, 20, 1315; (c) M. Raban and L. Chern, *J. Org. Chem.*, 1980, 45, 1688; (d) P. F. Ranken and B. G. McKinnie, *J. Org. Chem.*, 1989, 54, 2985; (e) C. C. Browder, M. O. Mitchell, R. L. Smith and G. el-Sulayman, *Tetrahedron Lett.*, 1993, 34, 6245; (f) P. Hamel and P. Préville, *J. Org. Chem.*, 1996, 61, 1573; (g) P. Hamel, *Tetrahedron Lett.*, 1997, 38, 8473; (h)

P. Hamel, J. Org. Chem., 2002, **67**, 2854; (*i*) M. Matsugi, K. Murata, K. Gotanda, H. Nambu, G. Anilkumar, K. Matsumoto and Y. Kita, J. Org. Chem., 2001, **66**, 2434; (*j*) M. Matsugi, K. Murata, H. Nambu and Y. Kita, Tetrahedron Lett., 2001, **42**, 1077; (*k*) K. M. Schlosser, A. P. Krasutsky, H. W. Hamilton, J. E. Reed and K. Sexton, Org. Lett., 2004, **6**, 819; (*l*) M. Tudge, M. Tamiya, C. Savarin and G. R. Humphrey, Org. Lett., 2006, **8**, 565; (*m*) G. Wu, J. Wu, J. Wu and L. Wu, Synth. Commun., 2008, **38**, 1036; (*n*) W. Ge and Y. Wei, Green Chem., 2012, **14**(7), 2066; (*o*) F. L. Yang and S. K. Tian, Angew. Chem., Int. Ed., 2013, **52**(18), 4929–4932; (*p*) F. Xiao, H. Xie, S. Liu and G. J. Deng, Adv. Synth. Catal., 2014, **356**(2-3), 364; (*q*) C. D. Prasad, S. Kumar, M. Sattar, A. Adhikary and S. Kumar, Org. Biomol. Chem., 2013, **11**(46), 8036.

13 (a) S. Kisaki, Y. Tominaga, Y. Matsuda and G. Kobayashi, *Chem. Pharm. Bull.*, 1974, 22, 2246; (b) R. G. Woodbridge and G. Dougherty, J. Am. Chem. Soc., 1950, 72, 4320; (c) G. Campiani, V. Nacci, S. Bechelli, S. M. Ciani, A. Garofalo, I. Fiorini, H. Wikström, P. de Boer, Y. Liao, P. G. Tepper, A. Cagnotto and T. Mennini, J. Med. Chem., 1998, 41, 3763– 3772; (d) X. Zhao, Z. Yu, T. Xu, P. Wu and H. Yu, Org. Lett., 2007, 9, 5263; (e) D. H. R. Barton, X. Lusinchi and P. Milliet, Tetrahedron Lett., 1982, 23, 4949; (f) Y. Bal'on, M. D. Shul'man, V. A. Smirnov, M. M. Yukhomenko and M. A. Yukhomenko, Zh. Org. Khim., 1990, 26, 1566; (g) D. Huang, J. Chen, W. Dan, J. Ding, M. Liu and H. Wu, Adv. Synth. Catal., 2012, 354, 2123; (h) J. Zhou and J. Fang, J. Org. Chem., 2011, 76, 7730.

- 14 (a) R. W. Marshman, *Aldrichimica Acta*, 1995, 28, 77; (b)
  S. A. Soderquist, *Aldrichimica Acta*, 1991, 24, 15.
- 15 (a) G. Bartoli, E. Marcantoni, M. Marcolini and L. Sambri, *Chem. Rev.*, 2010, 110(10), 6104; (b) D. Dhara, L. K. S. Gayen, S. Khamarui, P. Pandit, S. Ghosh and D. K. Maiti, *J. Org. Chem.*, 2012, 77(22), 10441; (c) C. C. Silveira, S. R. Mendes, L. Wolf and G. M. Martins, *Tetrahedron Lett.*, 2010, 51, 2014; (d) E. Marcantoni, R. Cipolletti, L. Marsili, S. Menichetti, R. Properzi and C. Viglianisi, *Eur. J. Org. Chem.*, 2012, 2013, 132.
- 16 (a) J. P. Hallett and T. Welton, Chem. Rev., 2011, 111, 3508;
  (b) P. Hapiot and C. Lagrost, Chem. Rev., 2008, 108, 2238;
  (c) R. D. Rogers and K. R. Seddon, Science, 2003, 302, 792;
  (d) S. M. S. Chauhan, A. Kumar and K. A. Srinivas, Chem. Commun., 2003, 2348; (e) A. R. Hajipour, M. Mostafavi and A. E. Ruoho, Phosphorus, Sulfur Silicon Relat. Elem., 2009, 184, 1920; (f) D. Singh, F. Z. Galetto, L. C. Soares, O. E. D. Rodrigues and A. L. Braga, Eur. J. Org. Chem., 2010, 2661; (g) N. Kumara and R. J. Jain, Heterocycl. Chem., 2012, 49, 370.
- 17 (a) P. Sang, Z. Chen, J. Zou and Y. Zhang, *Green Chem.*, 2013, 15, 2096; (b) L.-H. Zou, J. Reball, J. Mottweiler and C. Bolm, *Chem. Commun.*, 2012, 48, 11307.
- 18 D. Giles, M. S. Prakash and K. V. Ramseshu, *Eur. J. Chem.*, 2007, **4**, 428.