Chemical Science



EDGE ARTICLE

View Article Online
View Journal | View Issue



Cite this: Chem. Sci., 2022, 13, 13387

dll publication charges for this article have been paid for by the Royal Society of Chemistry

Received 8th September 2022 Accepted 20th October 2022

DOI: 10.1039/d2sc05024b

rsc li/chemical-science

Towards new coordination modes of 1,2,3-triazolylidene: controlled by the nature of the 1st metalation in a heteroditopic bis-NHC ligand†

Praseetha Mathoor Illam, Chandra Shekhar Tiwari and Arnab Rit **D**

An unusual effect of the nature of the first metal coordination of a heteroditopic N-heterocyclic carbene ligand (L2) towards the coordination behavior of 1,2,3-tzNHC is explored. The first metal coordination at the ImNHC site (complexes 3 and 4) was noted to substantially influence the electronics of the 1,2,3-triazolium moiety leading to an unprecedented chemistry of this MIC donor. Along this line, the Rh^{III}/Ir^{III}-orthometalation in complexes 4 makes the triazolium C_4 -H more downfield shifted than C_5 -H, whereas a reverse trend, although to a lesser extent, is observed in the case of the non-chelated Pd^{II}-coordination. This difference in behavior assisted us to achieve the selective activation of triazole C_4/C_5 positions, not observed before, as supported by the isolation of the homo- and hetero-bimetallic complexes, 5, 6 and 7–9 via C_5 - and C_4 -metalation, respectively. Furthermore, the $%V_{\rm bur}$ calculations eliminate any considerable steric influence and the DFT studies strongly support the selectivity observed during bimetalation.

Introduction

N-heterocyclic carbenes (NHCs), with their characteristic strong σ electron donating nature1 coupled with the tuneable stereoelectronic properties,² have proven to be a versatile class of ligands to anchor one, two or more metals for diversified applications.³ Along with the very common Arduengo type imidazolylidenes, triazole derived 1,2,4-triazolylidenes have also been widely utilized for various applications.4 After Bertrand's early discovery of 1,2,4triazol-3,5-diylidene supported organometallic polymer,⁵ the Peris group successfully utilized this bis-NHC system to access diverse homo- as well as heterometallic complexes.3c,6 Later in 2008, the group of Albrecht introduced 1,2,3-triazolylidenes into the NHC family as an abnormal congener (mesoionic carbenes, MICs) of normal NHCs.⁷ They exhibit superior donor properties, due to less heteroatom stabilization, which influence the reactivity of their transition metal complexes.8 Furthermore, easy accessibility of the precursor triazolium salts via a simple [3 + 2] cycloaddition reaction of azides and alkynes ('click reaction')8a,9 have made 1,2,3triazolylidenes attractive in organometallic chemistry. 10 Among them, the 1,2,3-triazol-5-ylidenes derived from the corresponding C₄-protected triazolium salts are well explored, whereas the related MICs, generated from the analogous C4- and C5-

Department of Chemistry, Indian Institute of Technology Madras, Chennai 600036, India. E-mail: arnabrit@iitm.ac.in

unsubstituted triazolium salts, are rarely studied (Fig. 1). 12,13 This might be due to the availability of two backbone carbons (C_4 and C_5), which could, in principle, be deprotonated to yield either C_4 - or C_5 -ylidenes restricting the selective metalation. 12 This was indeed supported by the formation of a mixture of C_4 - and C_5 -coordinated products during the metalation of unsubstituted 1,2,3-triazolylidenes. 12 Moreover, the reported complexes of unsubstituted MICs are only of the cyclometalated type and they possess the metal center at the triazolylidene C_5 -position (Fig. 1B). 12,13 The additional stability offered by chelation could possibly be the driving force for such metalation at the C_5 -position.

Based on these literature reports, we engaged ourselves in developing strategies for selective activation of the backbone protons (C_4 – and C_5 –H) of the unsubstituted 1,2,3-triazolium salt as this will open up a new family of metal-NHC complexes for various applications including catalysis (activities of these regioisomeric metal complexes are expected to be different). We

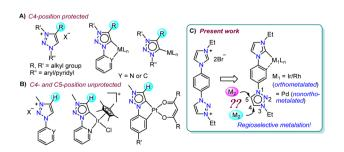


Fig. 1 Comparison of previous reports on 1,2,3-triazolylidene complexes with the present work.

[†] Electronic supplementary information (ESI) available: Experimental details, characterization data, and NMR and mass spectra of the synthesized compounds. CCDC 2176097–2176105. For ESI and crystallographic data in CIF or other electronic format see DOI: https://doi.org/10.1039/d2sc05024b

hypothesized that either some electronic or steric modulation could help in achieving this. In this line, along with our interest 14a towards hetero-bimetallic complexes, 14a,b we have now designed an unsymmetrical bis-azolium salt [L2-H2]Br2 which possesses a triazolium group substituted with an N-phenyl-paraimidazolium moiety. The first metalation occurs at the imidazolium end as its C2-H acidity is more compared to that of the triazolium backbone protons and thus, provides us the unique opportunity to control the subsequent metalation either at the C₄- or C₅-position of the triazolium group. Accordingly, monometalation of [L2-H2]Br2 with PdII- and IrIII/RhIII precursors yielded non-orthometalated (3) and orthometalated (4a and b) analogues, respectively which were detected to impart an unprecedented influence on the triazolium C₄/C₅-H chemical shifts and thus, essentially on their reactivities. This effect was utilized for the synthesis of their bimetallic counterparts (5, 6 from 3 and 7-9 from 4) via selective activation of either the C_4 or C5-H which was unequivocally supported by detailed NMR analyses along with the X-ray crystallographic studies.

Results and discussion

Previous reports on unsubstituted 1,2,3-triazolium salts with ${\rm Ir^{III}}$ - and ${\rm Pt^{II}}$ -centers 12,13 suggest that metalation occurs at the ${\rm C}_5$ -position of the triazole ring. However, it should be noted that these complexes are of the cyclometalated type which might have some influence on the metalation behavior. To understand this in detail, at the outset, we intended to study the chemistry of simple ${\rm C}_4/{\rm C}_5$ -backbone unsubstituted mesoionic carbene precursors such as the click derived [L1-H]Br with Pd^II and Au^I centers (Scheme 1a) as they do not generally prefer the chelate complex formation via orthometalation. After synthesis, the NMR analyses of [L1-H]Br reveal that the ${\rm C}_4$ - and ${\rm C}_5$ -H resonances have very close chemical shift values ($\delta=10.05$ and 10.16 ppm, respectively), which might pose difficulties to its selective deprotonation cum metalation.

Scheme 1 (a) Synthesis of [L1-H]Br and its palladium (1) and gold (2) complexes: (i) NaNO2, HCl/H2O (10% solution), 0 °C, 1 h; (ii) NaN3, 0 °C-RT, 12 h; (iii) vinyl acetate, reflux, 24 h; (iv) EtBr, CH3CN, reflux, 24 h; (v) [Pd(CH3CN)2Cl2], Cs2CO3, KBr, CH3CN/pyridine, 70 °C, 24 h; (vi) [Au(SMe2)Cl], Cs2CO3, CH3CN, 70 °C, 24 h; (b) molecular structures of 1 and 2 with ellipsoids at a 50% probability level. Hydrogen atoms except H8 and Me moieties of the N-Et groups are omitted for clarity. Pyridine is shown in capped stick.

Nevertheless, [L1-H]Br was first reacted with [Pd(CH3CN)2-Cl₂] under suitable conditions (Scheme 1a) and the ¹H NMR spectrum with only one triazolylidene backbone proton along with a Pd^{II}-MIC ¹³C{¹H} signal at $\delta = 139.5$ ppm suggest the formation of a monopalladium complex. The X-ray crystallographic analysis disclosed the structure of complex 1 (Scheme 1b) in which the non-cyclometalated PdII-center is attached at the C₅-position of MIC ligand L1. To ascertain whether this is the preferred coordination mode of the ligand under consideration (L1) or not, we then attempted the synthesis of an analogous Au^I-complex (Scheme 1a). We first proceeded with the most common transmetalation strategy via AgI-NHC complex formation using Ag₂O. To our surprise, formation of a mixture of C₄- and C₅-ylidene coordinated Au^I-complexes¹⁵ was observed even at room temperature, which could be due to the formation of both C₄- and C₅-ylidene coordinated Ag^Icomplexes having similar stability and/or comparable carbene transfer efficiency.12 This observation clearly suggests that both the backbone protons (C₄/C₅-H) are susceptible towards deprotonation. However, a C₅-ylidene coordinated Au^I-complex 2 was exclusively obtained in good yield (80%) via a Cs₂CO₃ assisted metalation strategy and the multinuclear NMR data along with the ¹H-¹H NOESY spectrum (Fig. S10†) confirmed the coordination of Au^I at the C₅-position of L1. This conclusion was established by the molecular structure determination via Xray crystallography (Scheme 1b).

After studying the coordination behavior of the simple MIC ligand **L1**, we started investigating the possibilities of selective triazolium backbone activation. In this direction, as per our postulated electronic modulation, we designed an unsymmetrical bis-azolium salt [**L2**-H₂]Br₂, containing an imidazolium group along with a 1,2,3-triazolium moiety, the precursor for a biscarbene ligand. [**L2**-H₂]Br₂ was synthesized as an air stable white powder in excellent yield (94%) following the multistep procedure as detailed in Scheme 2. The ¹H NMR analysis reveals the most downfield shifted imidazolium N–CH–N proton resonance at $\delta = 10.20$ ppm, whereas the two triazolium backbone N–CH–C protons were observed at $\delta = 9.79$ (C₅–H) and 9.37 (C₄–H) ppm (confirmed by 2D NMR spectroscopy).

Scheme 2 (a) Synthesis of bisazolium salt, $[L2-H_2]Br_2$: (i) NaNO₂, HCl/ H₂O (10% solution), 0 °C, 1 h; (ii) NaN₃, 0 °C–RT, 12 h; (iii) vinyl acetate, reflux, 24 h; (iv) imidazole, K₂CO₃, CuO, DMSO, 150 °C, 48 h; (v) EtBr, DMF, reflux, 24 h. (b) Molecular structure of $[L2-H_2]Br_2$ with ellipsoids at a 50% probability level. Hydrogen atoms except H5, H12, and H13, counterions, solvent of crystallization and Me moieties of the N–Et groups are omitted for clarity.

Edge Article Chemical Science

It is worth mentioning that the difference in chemical shifts of the triazolium backbone protons became more prominent after the installation of the imidazolium moiety in [L2-H2]Br2 as compared to that in [L1-H]Br. This indicates some electronic influence of the installed imidazolium moiety on the triazolium unit, which would probably be beneficial for the selective activation of its backbone protons. Moreover, the relatively higher acidity of the imidazolium N-CH-N proton than that of the triazolium ones implies that the first metalation should happen preferably at the imidazolylidene site, which would provide us with a unique opportunity to fine tune the electronics of the triazolium moiety via first metalation. Similar behavior was observed previously with a related unsymmetrical bis-azolium salt and was attributed to the difference in acidities16a of the azolium moieties. 16b Finally, the structure of [L2-H2]Br2 was confirmed by X-ray crystallographic analysis (Scheme 2b).

With the well characterized bis-azolium salt [L2-H₂]Br₂ in hand, we proceeded to study its metalation behavior. Initially [L2-H₂]Br₂ was treated with [Pd(CH₃CN)₂Cl₂] in the presence of Cs₂CO₃ under the conditions shown in Scheme 3a. The NMR analyses confirmed the formation of complex 3 *via* coordination of a Pd^{II}-center to the imidazolylidene moiety, suggested by the absence of the most downfield shifted proton in the ¹H NMR spectrum as well as the Pd^{II}-bound ImNHC ¹³C{¹H} NMR signal at $\delta = 150.2$ ppm.^{17c,d} The chemical shift values of the backbone protons ($\delta = 9.92$ (C₄-H) and 10.24 (C₅-H) ppm) were assigned from the NOESY spectrum (Fig. S15†). Finally, the X-ray crystallographic analysis confirmed the coordination of Pd^{II} to the imidazolylidene donor (Scheme 3b). Before proceeding towards the synthesis of bimetallic complexes from 3, we also synthesized the Ir^{III}-complex of [L2-H₂]Br₂, 4a/a' in good yields of 78-

a) Et Br Et 2Br 2Br

Scheme 3 (a) Synthesis of palladium (3), iridium (4a and a'), and rhodium (4b) complexes: (i) $[Pd(CH_3CN)_2Cl_2]$, Cs_2CO_3 , KBr, $CH_3CN/pyridine$, RT, 12 h. (ii) $[M(Cp^*)Cl_2]_2$ (M=Ir/Rh), NaOAc, K_2CO_3/Cs_2CO_3 , KBr (for 4a and b) or KI (for 4a'), CH_3CN , 75 °C, 24 h. (b) Molecular structures of 3 and 4a' with ellipsoids at 50% probability level. Hydrogen atoms except H15/H16 in 3 and H20/H21 in 4a', counterions, and the Me groups of N–Et moieties are omitted for clarity. Pyridine and Cp^* moieties are shown in capped stick.

80%. The absence of the imidazolium proton of [L2-H₂]Br₂ and the observed integration of 3 instead of 4 aryl protons in the 1H NMR spectrum along with the $^{13}C\{^1H\}$ NMR signal for the Ir IIII ImNHC at $\delta=165.8$ ppm 17a,b suggest the attachment of Ir III to the imidazolylidene donor and the phenyl ring in an orthometalated fashion in complex 4a. This is further substantiated by the diastereotopic nature of the imidazolium N-CH₂ protons (two multiplets of one proton intensity at $\delta=4.24$ and 4.40 ppm). The X-ray crystallographic analysis of a single crystal of 4a' establishes the structure of the monoiridium complex (Scheme 3b) as concluded from NMR analyses. Interestingly, the 2D-NOESY (Fig. 2) spectrum of 4a reveals that the triazolium C₄-H is significantly downfield shifted ($\delta=9.86$ ppm) compared to C₅-H ($\delta=9.05$ ppm).

In order to confirm this switching of triazolium backbone proton chemical shifts upon orthometalation, we also synthesized the analogous Rh^{III}-complex, **4b** (Scheme 3). The NMR analysis confirmed that the Rh^{III}-center also coordinates to the ImNHC in a similar way to Ir^{III} and importantly, has a comparable influence on the triazolium proton chemical shifts ($\delta = 9.83$ and 9.09 ppm for C₄–H and C₅–H, respectively), in sharp contrast to that observed in the case of the non-orthometalated Pd^{II}-complex 3. This may be attributed to the planar orthometalated Rh^{III}/Ir^{III}-center, which possibly attracts some electron density from the triazolium ring making the C₄–H more acidic than C₅–H.

All the above findings from the $1^{\rm st}$ metalation of ligand [L2-H₂]Br₂ ascertain that the nature of metal coordination offers substantial electronic influence on the triazolium moiety and thus, governs the chemical shifts, which would essentially control the activity of its backbone protons. It is in line with previous observations by several research groups that the coordination mode of a metal centre and its orientation after metalation strongly influence the site-selective C–H activation due to some electronic effect in the resulting system.¹⁸

With this definite idea about the electronic effect of the first metal coordination, we focused on the synthesis of the corresponding bimetallic complexes from 3 and 4. First, the monopalladium complex, 3 was reacted with [Pd(CH₃CN)₂Cl₂] (Scheme 4a) and the product was isolated in good yield (85%). The NMR spectroscopic analyses provided primary evidence for

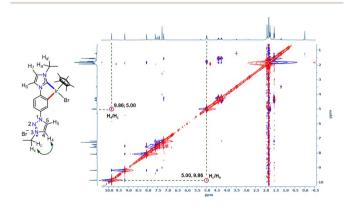
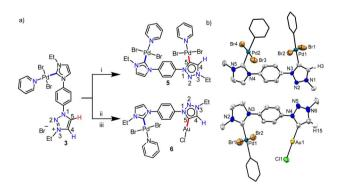


Fig. 2 2D-NOESY NMR spectrum of 4a showing the interaction of triazolium C_4 -H with the N-CH $_2$ protons of the ethyl group.

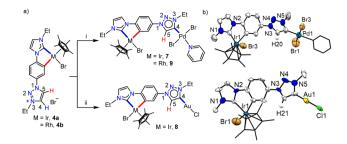
Chemical Science

the homobimetallic complex (5) formation. First of all, the ¹³C $\{^1H\}$ resonances at $\delta = 150.6$ and 140.4 ppm, concluded to be PdII-ImNHC and PdII-MIC, respectively from the HMBC spectrum (Fig. S31†), confirm the attachment of two PdII-centers to ligand L2, which was also supported by the ESI-mass analysis. Furthermore, a resonance at $\delta = 7.74$ ppm in the ¹H NMR spectrum was assigned to the triazole backbone C₄-H based on the NOESY spectrum (Fig. S32†), indicating the Pd^{II}-coordination at the triazolylidene C5-position. Finally, the single crystal X-ray crystallographic analysis confirmed the coordination of the second PdII-center to the C5-position of 1,2,3-tzNHC (Scheme 4b), which was observed to have a more downfield shifted proton in 3 as per the detailed NMR analyses. To validate this further, we also synthesized another heterobimetallic (PdII-Au^I) complex 6 from 3 (Scheme 4) and the ¹H NMR spectrum of the obtained complex suggested the formation of the expected complex. Further support for the formation of the heterobimetallic complex, 6 was obtained from the ESI-MS analysis, exhibiting the most intense peak at m/z 729.8502 for $[M-Cl-py]^+$ (calcd. m/z = 729.8540) with the isotopic patterns matching perfectly. Coordination of Au^I to the 1,2,3-tzNHC C₅-position was finally established via single crystal X-ray crystallographic analysis of 6. All the above results reinforce that the more downfield shifted triazolium proton is activated during the second metalation of a Pd^{II}-NHC complex (3) of [L2-H₂]Br₂.

Keeping this in mind, we proceeded with the second metalation of the orthometalated Ir^{III} -complex ${\bf 4a}$ with the anticipated activation of the triazolium C_4 -H. In this direction, complex ${\bf 4a}$ was reacted with $[Pd(CH_3CN)_2Cl_2]$ using Cs_2CO_3 as the base in the $CH_3CN/pyridine$ solvent mixture and the desired Ir^{III} - Pd^{II} bimetallic complex 7 was obtained in 64% yield (Scheme 5a). The 1 H NMR spectrum of 7 unveils that one of the triazolium protons of the precursor complex ${\bf 4a}$ is missing as expected and the 2D NMR data confirmed the Pd^{II} -coordination to the C_{4^-} instead of the C_5 -position. This establishes the deprotonation of carbon having a more downfield shifted proton in ${\bf 4a}$ during sequential metalation and notably, the C_5 -H resonance is upfield shifted to $\delta=7.93$ ppm in 7 from 9.05



Scheme 4 (a) Synthesis of the bimetallic complexes 5 and 6 from 3: (i) $[Pd(CH_3CN)_2Cl_2]$, Cs_2CO_3 , KBr, $CH_3CN/pyridine$, 60 °C, 24 h; (ii) Ag_2O , DCM, RT, 12 h; (iii) $[Au(SMe_2)Cl]$, RT, 12 h. (b) Molecular structures of 5 and 6 with ellipsoids at a 50% probability level. Hydrogen atoms except H3 in 5, H15 in 6, and the Me groups of N–Et moieties are omitted for clarity. Pyridine groups are shown in capped stick.



Scheme 5 (a) Synthesis of the heterobimetallic complexes **7–9**: (i) $[Pd(CH_3CN)_2Cl_2]$, Cs_2CO_3 , KBr, $CH_3CN/pyridine$, 70 °C, 24 h. (ii) Ag_2O , DCM, RT, 12 h and then $[Au(SMe_2)Cl]$, RT, 12 h. (b) Molecular structures of **7** and **8** with ellipsoids at a 50% probability level. Hydrogen atoms except H20 in **7** and H21 in **8**, and the Me moieties of N–Et groups are omitted for clarity. Pyridine and Cp^* moieties are shown in capped stick.

ppm in 4a. Furthermore, the attachment of Pd^{II} to the mesoionic carbene was supported by the $^{13}C\{^1H\}$ NMR carbene signal at $\delta=136.3$ ppm, which was upfield shifted compared to the corresponding Pd^{II} -bound C_5 -MIC signal at 140.4 ppm in 5. Eventually, the X-ray crystallographic studies authenticate the attachment of Pd^{II} to the triazole C_4 position (Scheme 4b).

In order to affirm the activation of C₄- rather than the C₅position of the triazolium moiety during the second metalation of the monoiridium complex 4a, we further synthesized the related Au^I complex, 8 in 61% yield, following the transmetalation procedure (Scheme 5a). The HMBC spectrum, displaying a correlation of the Au^I-MIC ¹³C{¹H} resonance with the Tz-N-CH₂ resonance (Fig. S41†), provides strong evidence for Au^I-coordination at the triazolylidene C₄ position which was ultimately established by the X-ray diffraction analysis (Scheme 5b). Furthermore, to prove the generality of this finding, we also utilized the mono-Rh^{III}-complex, 4b for the synthesis of a Rh^{III}-Pd^{II} bimetallic complex **9** following a similar procedure used for the synthesis of complex 7 (Scheme 5). Multinuclear NMR spectroscopic along with mass spectrometric data analyses reveal the formation of the expected heterobimetallic complex, 9. Moreover, the HMBC NMR spectrum (Fig. S45†) confirms the coordination of the Pd^{II}-center to the triazole C₄ position by exhibiting a correlation between the PdII bound tzNHC 13C{1H} signal at $\delta = 136.5$ ppm and the triazole Tz-N-CH₂ protons at $\delta = 5.09$ ppm, as observed in the case of the complex 7. All of the above results establish that the orthometalated coordination of the IrIII/RhIII-center has a distinct electronic impact on the triazolium moiety in 4a and b which plays a crucial role in achieving the selective activation of the triazole backbone C₄-H proton during the second metalation. It is worth mentioning that the complexes 7-9 represent the first ever isolated metal complexes of a C₅-unprotected 1,2,3-triazol-4-ylidene donor.

More insight into the contrasting influence of the $1^{\rm st}$ Pd^{II}-and Ir^{III}-metal centres on the second metalation was obtained from the % $V_{\rm bur}$ analysis and DFT calculations. The % $V_{\rm bur}$ calculated at the triazole C_5 position of the monometallic complexes, 3 and 4a' was found to be essentially similar (50.1 vs. 50.4, calculated with a sphere radius of 3.5 Å, see the ESI†). This

Edge Article Chemical Science

observation clearly suggests that the selectivity observed during the formation of complexes 5/6 from 3 and 7/8/9 from 4 is primarily controlled by electronic factors. Furthermore, the difference of DFT calculated ground state energy between the representative bimetallic systems 5 with its C_4 -analogue, 5' and 7 with its C_5 -analouge, 7' was noted to be significant (0.7 kcal mol⁻¹ and 1.4 kcal mol⁻¹, respectively, see the ESI†) and is in favour of the experimentally observed regioisomers. Thus, DFT calculations also endorse the isolation of C_5 - and C_4 -bound bimetallic systems (5 and 7, respectively) based on the nature of the 1st metal coordination to L2.

Conclusions

In conclusion, we have uncovered an unprecedented electronic influence of the 1st metal coordination on altering the reactivity/ metalation behavior of the C₄/C₅-unprotected 1,2,3-triazolium moiety of a bis-azolium salt, [L2-H₂]Br₂. Importantly, the impact of monometalation in a non-chelated (complex 3) or chelated (complexes 4a and b) fashion on the triazole backbone (C_4/C_5) protons could be ascertained easily by 2D NMR analysis. Crucially, these changes in the electronic nature of triazole protons assisted us to access the first ever selective metalation at either the C₄- or C₅-position of 1,2,3-triazolylidene as undoubtedly supported by the synthesis of bimetallic complexes 5-9. Furthermore, the $\%V_{\rm bur}$ calculations suggest that the observed selectivity is primarily controlled by the electronic nature of the first metal coordination. Moreover, the DFT studies of selected complexes (5 and 7) strongly support the exclusive formation of a particular regioisomer as observed experimentally. The tandem catalytic activity studies of the synthesized complexes are underway in our laboratory.

Data availability

Experimental data including experimental procedures and characterization data (NMR, ESI-MS, and single crystal X-ray); the NMR and ESI-MS spectra of the new compounds; detailed computational studies are available in the ESI.†

Author contributions

A. R. conceived and designed the project. P. M. I. and C. S. T. performed the experiments. P. M. I. and A. R. wrote the manuscript and all authors approved the final version of the manuscript.

Conflicts of interest

There are no conflicts to declare.

Acknowledgements

We gratefully acknowledge SERB, India (Grant No. CRG/2020/000780) and IITM (IRDA) for financial support and the department of chemistry/SAIF, IIT Madras for the instrumental facility. P. M. I and C. S. T thank IIT Madras for a research

fellowship. We also thank Dr P. K. S. Antharjanam and Mr Shashi Kumar for X-ray structure analyses and theoretical calculations, respectively.

Notes and references

- 1 For selected reviews, see: (a) D. Bourissou, O. Guerret, F. P. Gabbaï and G. Bertrand, *Chem. Rev.*, 2000, **100**, 39–91; (b) S. Diez-Gonzalez and S. P. Nolan, *Coord. Chem. Rev.*, 2007, **251**, 874–883; (c) D. L. Nelson and S. P. Nolan, *Chem. Soc. Rev.*, 2013, **42**, 6723–6753; (d) M. C. Jahnke and F. E. Hahn, Introduction to N-Heterocyclic Carbenes: Synthesis and Stereoelectronic Parameters, in *N-Heterocyclic Carbenes from Laboratory Curiosities to Efficient Synthetic Tools*, Royal Society of Chemistry, Cambridge, U.K, 2011, vol. 6, pp. 1–41.
- For selected references, see: (a) R. Dorta, E. D. Stevens, N. M. Scott, C. Costabile, L. Cavallo, C. D. Hoff and S. P. Nolan, J. Am. Chem. Soc., 2005, 127, 2485–2495; (b) T. Dröge and F. Glorius, Angew. Chem., Int. Ed., 2010, 49, 6940–6952; (c) H. V. Huynh, Chem. Rev., 2018, 118, 9457–9492; (d) A. Gómez-Suárez, D. J. Nelson and S. P. Nolan, Chem. Commun., 2017, 53, 2650–2660.
- 3 (a) L.-A. Schaper, S. J. Hock, W. A. Herrmann and F. E. Kühn, Angew. Chem., Int. Ed., 2013, 52, 270–289; (b) R. Visbal and M. C. Gimeno, Chem. Soc. Rev., 2014, 43, 3551–3574; (c) J. A. Mata, F. E. Hahn and E. Peris, Chem. Sci., 2014, 5, 1723–1732; (d) S. Nayak and S. L. Gaonkar, ChemMedChem, 2021, 16, 1360–1390; (e) F. E. Hahn and M. C. Jahnke, Angew. Chem., Int. Ed., 2008, 47, 3122–3172; (f) K. J. Evans and S. M. Mansell, Chem.-Eur. J., 2020, 26, 5927–5941; (g) N. Sinha and F. E. Hahn, Acc. Chem. Res., 2017, 50, 2167–2184; (h) R. C. Nishad and A. Rit, Chem.-Eur. J., 2021, 27, 594–599.
- 4 For selected references, see: (a) D. Enders, K. Breuer, G. Raabe, J. Runsink, J. H. Teles, J.-P. Melder, K. Ebel and S. Brode, Angew. Chem., Int. Ed. Engl., 1995, 34, 1021–1023; (b) D. Enders and K. Breuer, J. Prakt. Chem., 1997, 339, 397–399; (c) M. T. S. Metz, I. Münster, G. Wagenblast and T. Strassner, Organometallics, 2013, 32, 6257–6264; (d) V. K. Singh, S. N. R. Donthireddy, P. M. Illam and A. Rit, Dalton Trans., 2020, 49, 11958–11970; (e) P. M. Illam and A. Rit, Catal. Sci. Technol., 2022, 12, 67–74.
- 5 O. Guerret, S. Solé, H. Gornitzka, M. Teichert, G. Trinquier and G. Bertrand, *J. Am. Chem. Soc.*, 1997, **119**, 6668–6669.
- 6 For selected references, see: (a) E. Mas-Marzá, J. A. Mata and E. Peris, Angew. Chem., Int. Ed., 2007, 46, 3729–3731; (b)
 A. Zanardi, J. A. Mata and E. Peris, J. Am. Chem. Soc., 2009, 131, 14531–14537; (c)
 S. Sabater, J. A. Mata and E. Peris, Nat. Commun., 2013, 4, 2553.
- 7 P. Mathew, A. Neels and M. Albrecht, *J. Am. Chem. Soc.*, 2008, **130**, 13534–13535.
- 8 For selected references(a) Å. Vivancos, C. Segarra and M. Albrecht, *Chem. Rev.*, 2018, **118**, 9493–9586; (b) D. Schweinfurth, L. Hettmanczyk, L. Suntrup and B. Sarkar, *Z. Anorg. Allg. Chem.*, 2017, **643**, 554–584; (c)

P. M. Illam, S. N. R. Donthireddy, S. Chakrabartty and A. Rit, Organometallics, 2019, 38, 2610-2623.

Chemical Science

- 9 (a) J. C. Sheehan and C. A. Robinson, J. Am. Chem. Soc., 1951, 73, 1207–1210; (b) R. Huisgen, Angew. Chem., Int. Ed., 1963, 2, 565-598; (c) S. N. R. Donthireddy, P. M. Illam and A. Rit, Inorg. Chem., 2020, 59, 1835-1847.
- 10 (a) K. F. Donnelly, A. Petronilho and M. Albrecht, Chem. Commun., 2013, 49, 1145-1159; (b) P. I. P. Elliott, Organomet. Chem., 2014, 39, 1-25; (c) G. Guisado-Barrios, M. Soleilhavoup and G. Bertrand, Acc. Chem. Res., 2018, 51, 3236-3244; (d) R. Maity and B. Sarkar, *JACS Au*, 2022, 2, 22-57.
- 11 For selected references(a) G. Guisado-Barrios, J. Bouffard, B. Donnadieu and G. Bertrand, Organometallics, 2011, 30, 6017-6021; (b) R. Maity, S. Hohloch, C.-Y. Su, M. van der Meer and B. Sarkar, Chem.-Eur. J., 2014, 20, 9952-9961; (c) L.-A. Schaper, L. Graser, X. Wei, S. J. Hock, A. Pöthig, K. Öfele, M. Cokoja, B. Bechlars, W. A. Herrmann and F. E. Kühn, Organometallics, 2013, 52, 6142-6152; (d) E. C. Keske, O. V. Zenkina, R. Wang and C. M. Crudden, Organometallics, 2012, 31, 6215-6221; (e) A. Bolje, S. Hohloch, D. Urankar, A. Pevec, M. Gazvoda, B. Sarkar and J. Košmrlj, Organometallics, 2014, 33, 2588-2598; (f) R. Maity, A. Mekic, M. van der Meer, A. Verma and B. Sarkar, Chem. Commun., 2015, 51, 15106-15109.
- 12 A. Petronilho, J. A. Woods, H. Mueller-Bunz, S. Bernhard and M. Albrecht, Chem.-Eur. J., 2014, 20, 15775-15784.

- 13 (a) J. Soellner, M. Tenne, G. Wagenblast and T. Strassner, Chem.-Eur. J., 2016, 22, 9914-9918; (b) J. Soellner and T. Strassner, Chem.-Eur. J., 2018, 24, 5584-5590; (c) J. Soellner and T. Strassner, ChemPhotoChem, 2019, 3, 1-6.
- 14 (a) R. C. Nishad, S. Kumar and A. Rit, Organometallics, 2021, **40**, 915–926; (b) H. Jin, T. T. Y. Tan and F. E. Hahn, Angew. Chem., Int. Ed., 2015, 54, 13811-13815.
- 15 The formation of a mixture of C₄/C₅-bound AuI-MIC complexes (in 0.45:0.55ratio), obtained a transmetallation of the in situ generated Ag-carbene complex of L1, was confirmed from the multinuclear (Fig. S46 and S47†) and 2D (HMBC) NMR data (Fig. S48†).
- 16 (a) E. M. Higgins, J. A. Sherwood, A. G. Lindsay, J. Armstrong R. S. Massey, R. W. Alder and A.-M. C. O'Donoghue, Chem. Commun., 2011, 47, 1559-1561; (b) M. T. Zamora, M. J. Ferguson, R. McDonald Cowie, and M. Organometallics, 2012, 31, 5463-5477.
- 17 (a) S. Semwal, I. Mukkatt, R. Thenarukandiyil and J. Choudhury, Chem.-Eur. J., 2017, 23, 13051-13057; (b) S. Semwal, D. Ghorai and J. Choudhury, Organometallics, 2014, 33, 7118-7124; (c) T. Mondal, S. Yadav and J. Choudhury, J. Organomet. Chem., 2021, 953, 122047-122056; (d) C. J. Adams, M. Lusi, E. M. Mutambi and A. G. Orpen, Chem. Commun., 2015, 51, 9632-9635.
- 18 For selected references, see: (a) N. Hofmann and L. Ackermann, J. Am. Chem. Soc., 2013, 135, 5877-5884; (b) L. Ackermann, P. Novák, R. Vicente and N. Hofmann, Angew. Chem., Int. Ed., 2009, 48, 6045-6048.