## ChemComm

Check for updates

Cite this: Chem. Commun., 2018,

Received 14th December 2017, Accepted 10th January 2018 DOI: 10.1039/c7cc09564c

54 2526

rsc.li/chemcomm

## COMMUNICATION



View Article Online View Journal | View Issue

Open Access Article. Published on 20 februari 2018. Downloaded on 2025-01-10 13:05:12.

# The synthesis and structures of two new diarsatetrylenes { $(Dipp)_2As\}_2E$ are presented [E = Ge, Sn; Dipp = 2,6-diisopropylphenyl]. The high barrier to planarisation of As prevents stabilisation by As–E $\pi$ -interactions; however, arene...Ge/Sn interactions stabilise these compounds by up to 181.4 kJ mol<sup>-1</sup>. This represents a new stabilisation mode for this class of compounds.

Currently, there is intense interest in low oxidation state main group compounds, particularly with regard to their ability to activate small molecules such as  $H_2$ ,  $CO_2$  and  $NH_3$ .<sup>1,2</sup> This reactivity has been compared to that of transition metal complexes and, consequently, low oxidation state main group compounds have been posited as inexpensive and earth abundant alternatives to precious metal catalysts.<sup>3</sup>

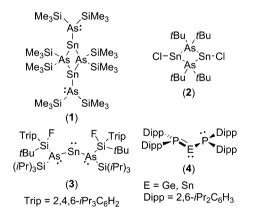
One of the simplest, and most versatile, classes of low oxidation state main group compounds is the tetrylenes  $R_2E$  (E = Si, Ge, Sn, Pb). These electron-deficient compounds possess both a lone pair at the tetrel centre and a vacant p-orbital which lies perpendicular to the plane of the molecule and which act as the donor and acceptor orbitals, respectively, in small molecule activations. The energy difference between these donor and acceptor orbitals plays a key role in the reactivity of tetrylenes and, as a consequence, new methods to modulate this frontier orbital energy gap are of great interest. This energy gap is significantly increased by adjacent heteroatoms (*e.g.* N, O, S), which stabilise the tetrel lone pair through  $\sigma$ -withdrawing effects and destabilise the acceptor orbital

## A diarsagermylene and a diarsastannylene stabilised by arene...Ge/Sn interactions†

Keith Izod, ()\* Peter Evans () and Paul G. Waddell

through  $\pi$ -interactions between the vacant p-orbital at the tetrel centre and the heteroatom lone pairs, resulting in lower reactivity.

The chemistry of diaminotetrylenes,  $(R_2N)_2E$  (E = Si, Ge, Sn, Pb), the heavier group 14 element analogues of N-heterocyclic carbenes and their acyclic analogues, is well established.<sup>4</sup> In contrast, far less is known about their phosphorus- and arsenic-substituted homologues, *i.e.* diphosphatetrylenes,  $(R_2P)_2E$ , and diarsatetrylenes  $(R_2As)_2E$ .<sup>5–8</sup> Indeed, only three arsatetrylenes have been crystallographically authenticated (1–3), and, of these, compound 3 is the only example of a monomeric diarsatetrylene possessing a two-coordinate tetrel centre.<sup>6a</sup>



The low number of reported diphospha- and diarsatetrylenes may, at least in part, be attributed to the high barriers to planarisation of the heavier pnictogens, which prevents stabilisation of the electron-deficient tetrel centre through P–E/As–E  $\pi$ -interactions. Given the foregoing it is perhaps unsurprising that the arsenic centres in 3 adopt a pyramidal configuration with no evidence for As–Sn  $\pi$ -interactions.<sup>6a</sup> Nonetheless, it has been calculated that the heavier group 15 elements are as good  $\pi$ -donors as nitrogen if this barrier can be overcome.<sup>9</sup>

The barrier to planarisation of the heavier pnictogens may be lowered by several strategies, including (i) the use of sterically demanding substituents, (ii) the presence of electropositive

Main Group Chemistry laboratories, School of Chemistry, Bedson Building, Newcastle University, Newcastle upon Tyne, NE1 7RU, UK.

E-mail: keith.izod@ncl.ac.uk

<sup>†</sup> Electronic supplementary information (ESI) available: Synthesis and characterisation of all compounds. Details of the crystal structure of 7 and crystallographic details for **7**, **8Ge**, and **8Sn**. NMR spectra for all compounds. Details of DFT studies. CCDC 1810821–1810823. Data supporting this publication is openly available under an 'Open Data Commons Open Database License'. Additional metadata are available at: http://dx.doi.org/10.17634/154300-77. Please contact Newcastle Research Data Service at rdm@ncl.ac.uk for access instructions. For ESI and crystallographic data in CIF or other electronic format see DOI: 10.1039/ c7cc09564c

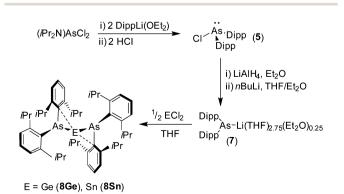
View Article Online

substituents directly adjacent to the tetrel centre, and (iii) incorporation of the pnictogen centre into a ring.<sup>10,11</sup> In this regard, we recently reported the synthesis, solid state structures and dynamic behaviour of the unusual diphosphatetrylenes **4**, in which the phosphorus centres both possess sterically demanding substituents and lie directly adjacent to an electropositive germanium or tin centre<sup>12,13</sup> Compounds **4** adopt a configuration with one planar and one pyramidal phosphorus centre, with a single, stabilising P–E  $\pi$ -interaction.

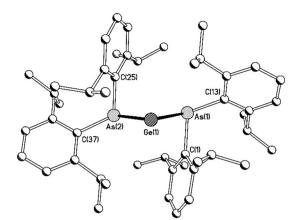
Based on our successful synthesis of P–E  $\pi$ -stabilised diphosphatetrylenes, we conjectured that the steric and electronic properties of our ligands might be sufficient to enable the synthesis of a similarly stabilised diarsatetrylene. However, we anticipated that the higher barrier to planarisation of the arsenic centres in the target compounds compared to the corresponding phosphorus centres in **4** might have a significant impact on any propensity for As–E  $\pi$ -interactions.<sup>14</sup> We also anticipated that this, combined with the lower electronegativity of arsenic in comparison to phosphorus, would lead to a smaller frontier orbital gap in the resulting diarsatetrylenes and a consequently enhanced reactivity.

The reaction between amine-protected (iPr<sub>2</sub>N)AsCl<sub>2</sub> and two equivalents of DippLi(OEt<sub>2</sub>), followed by two equivalents of ethereal HCl gives the secondary chloroarsane (Dipp)<sub>2</sub>AsCl (5) (Scheme 1) [Dipp = 2,6-iPr<sub>2</sub>C<sub>6</sub>H<sub>3</sub>]. Treatment of 5 with LiAlH<sub>4</sub> gives the secondary arsane (Dipp)<sub>2</sub>AsH (6) in excellent yield. Compound **6** is readily metalated by *n*BuLi in THF to give the sterically hindered arsanide [(Dipp)<sub>2</sub>As]Li(THF)<sub>2.75</sub>(Et<sub>2</sub>O)<sub>0.25</sub> (7), after recrystallisation from diethyl ether, as a yellow crystalline solid; the constitution of 7 was confirmed by <sup>1</sup>H and <sup>13</sup>C{<sup>1</sup>H} NMR spectroscopy and X-ray crystallography (see ESI<sup>†</sup>).

The reaction between two equivalents of *in situ* generated 7 and GeCl<sub>2</sub>(1,4-dioxane) in cold THF gives the diarsagermylene  $\{(Dipp)_2As\}_2Ge-PhMe$  (**8Ge**) as dark red prisms after crystallisation from toluene (Scheme 1). A similar reaction between 7 and SnCl<sub>2</sub> gives the diarsastannylene  $\{(Dipp)_2As\}_2Sn PhMe$  (**8Sn**) as red-purple blocks. Compounds **8Ge** and **8Sn** are sensitive to air and moisture and solutions of these compounds decompose slowly at room temperature, or more rapidly on exposure to ambient light; in the solid state both **8Ge** and **8Sn** are reasonably stable at room temperature and can be manipulated without significant decomposition when exposure to light is kept to a minimum.



Scheme 1 Synthesis of compounds 5-8.



**Fig. 1** Molecular structure of **8Ge** with H atoms and solvent of crystallisation omitted for clarity [compound **8Sn** is isostructural]. Selected bond lengths (Å) and angles (°): **8Ge** As(1)–Ge(1) 2.4851(4), As(2)–Ge(1) 2.4771(4), As(1)–C(1) 2.020(3), As(1)–C(13) 2.000(3), As(2)–C(37) 2.023(3), AS(2)–C(37) 2.001(3), Ge(1)···C(1) 2.6666(3), Ge(1)···C(25) 2.710(2), As(1)–Ge–As(2) 90.808(13), Ge(1)–As(1)–C(1) 71.75(7), Ge(1)–As(1)–C(13) 108.70(8), Ge(1)–As(2)–C(25) 73.28(7), Ge(1)–As(2)–C(37) 109.94(8); **8Sn** As(1)–Sn(1) 2.6579(4), As(2)–Sn(1) 2.6644(4), As(1)–C(1) 1.994(3), As(1)–C(13) 2.020(3), As(2)–C(37) 1.995(3), AS(2)–C(37) 2.014(3), Sn(1)···C(1) 2.858(2), Sn(1)···C(37) 2.762(3), As(1)–Sn(1)–As(2) 91.004(11), Sn(1)–As(1)–C(1) 110.57(8), Sn(1)–As(1)–C(13) 73.91(7), Sn(1)–As(2)–C(25) 108.49(8), Sn(1)–As(2)–C(37) 70.79(8).

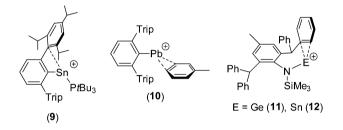
Compounds **8Ge** and **8Sn** are isostructural and isomorphous; each compound crystallises as a discrete molecular species with a molecule of toluene in the asymmetric unit (Fig. 1). Compound **8Ge** represents the first diarsagermylene to be crystallographically characterised, while **8Sn** is only the second monomeric diarsastannylene to be structurally authenticated.

As expected, the As–Ge distances in **8Ge** [2.4851(4) and 2.4771(4) Å] are significantly shorter than the corresponding distances in the tertiary arsane complexes { $C_6H_4$ -1,2-(AsMe<sub>2</sub>)<sub>2</sub>}-GeI<sub>2</sub> [2.6210(11) and 2.6313(11) Å] and [{ $C_6H_4$ -1,2-(AsMe<sub>2</sub>)<sub>2</sub>}-GeCl][GeCl<sub>3</sub>] [2.5847(5) Å],<sup>15</sup> the only other reported examples of As–Ge(I) bond lengths. Examples of As–Sn(I) bonds are more numerous and the As–Sn distances in **8Sn** [2.6579(4) and 2.6644(4) Å] are similar to the As–Sn distances in 3 [average 2.652(1) Å for the two crystallographically independent molecules in the asymmetric unit].<sup>6a</sup> The As–E–As angles [90.808(13) and 91.0004(11)° for **8Ge** and **8Sn**, respectively] suggest negligible hybridisation of the tetrel centres in these compounds and this is supported by DFT calculations (see below); the As–Sn–As angle in **8Sn** is slightly smaller than the corresponding angle in 3 [94.64(4)°].

In marked contrast to the phosphorus centres in **4**, both arsenic centres in **8Ge** and **8Sn** adopt a pyramidal geometry [sum of angles at As for **8Ge** = 285.86 and 287.76°; **8Sn** = 285.96 and 289.58°], consistent with the high barrier to planarisation of arsenic compared to phosphorus.<sup>14</sup> The pyramidal geometries of the arsenic centres necessarily preclude any stabilisation of the tetrel centres by As–Ge/Sn  $\pi$ -interactions. However, in both **8Ge** and **8Sn**, the *ipso*-carbon of one phenyl ring from each arsanide ligand lies in close proximity to the tetrel centre [Ge···C<sub>*ipso*</sub> 2.710(2) and 2.666(3) Å; Sn···C<sub>*ipso*</sub> 2.762(3) and 2.858(2) Å]. These distances are

well within the sums of the van der Waals radii of Ge and C (3.81 Å) and of Sn and C (3.87 Å),<sup>16</sup> suggesting a significant interaction between the electron density at these *ipso*-carbon atoms and the vacant p-orbital at the tetrel centre. Consistent with this, the short Ge/Sn···C<sub>*ipso*</sub> distances are associated with rather acute C<sub>*ipso*</sub>-As–Ge/Sn angles [**8Ge** 71.75(7) and 73.28(7)°; **8Sn** 70.79(8) and 73.91(7)°].

Group 14 element  $\cdots$  arene interactions have been observed in a small number of Si(Iv)-containing cations,<sup>17</sup> and in a limited number of compounds in which the tetrel centre is in the +2 oxidation state (*e.g.* **9–12**).<sup>18–21</sup> The Ge $\cdots$ C and Sn $\cdots$ C distances in **8Ge** and **8Sn** are similar to the corresponding distances in **11** [Ge $\cdots$ C 2.642(2) and 2.661(2) Å] and **12** [Sn $\cdots$ C 2.821(2) and 2.827(2) Å];<sup>21</sup> for comparison, the closest Sn $\cdots$ C distances in **9** are 3.27 and 3.35 Å,<sup>19</sup> suggesting a much weaker interaction in this case.



The room temperature <sup>1</sup>H NMR spectra of **8Ge** and **8Sn** consist of a single set of extremely broad signals due to the iPr and aromatic protons of the ligands, indicating dynamic exchange between the aromatic rings engaged in the  $E \cdot \cdot C_{ipso}$  interactions and those that are not. At -60 °C the iPr peaks decoalesce into eight methyl signals (spanning the range 0.48–1.42 ppm for **8Ge** and 0.51–1.52 ppm for **8Sn**) and four methine signals (spanning the range 2.51–4.86 ppm for **8Ge** and 2.80–4.93 ppm for **8Sn**), consistent with the  $C_2$  symmetry of the solid-state structures. The large spread of methyl and methine signals in these spectra is due to the proximity (or not) of these protons to the aromatic rings or the arsenic lone pairs of the ligands.

We noted previously that, due to their inherently broad nature, the <sup>119</sup>Sn signals for **4Sn** and its more substituted analogue { $(2,4,6-iPr_3C_6H_2)_2P$ }<sub>2</sub>Sn (**13**) could not be located at room temperature and only a very broad signal (FWHM ca 2000 Hz) could be observed for **13** even at  $-95 \,^{\circ}C.^{12,13}$  This line-broadening is likely to be exacerbated by the presence of two adjacent quadrupolar <sup>75</sup>As nuclei in **8Sn** [<sup>75</sup>As natural abundance 100%, I = 3/2], however, while we could not observe a signal at room temperature, in part due to the thermal instability of this compound in solution, at  $-60 \,^{\circ}C$  we were able to locate a broad <sup>119</sup>Sn Signal for **8Sn** at 547 ppm (FWHM 500 Hz). Although no <sup>119</sup>Sn NMR data are available for **2** and **3**, <sup>6a,8b</sup> the <sup>119</sup>Sn chemical shift of **8Sn** is similar to that observed for **1** (475 and 671 ppm for the *cis* and *trans* isomers, respectively)<sup>8a</sup> and **13** (440 ppm).<sup>15</sup>

The presence of significant Ge/Sn···C<sub>*ipso*</sub> interactions in **8Ge** and **8Sn** is supported by DFT calculations. Geometry optimisations at the B97D/6-311G(2d,p) [LANL2DZ for Sn] level of theory



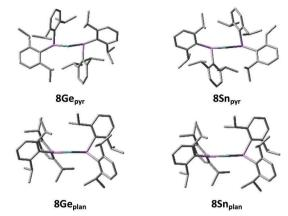


Fig. 2 Optimised geometries for the pyramidal ( $8Ge_{pyr}$  and  $8Sn_{pyr}$ ) and planar ( $8Ge_{plan}$  and  $8Sn_{plan}$ ) forms of {(Dipp)<sub>2</sub>As}<sub>2</sub>E (E = Ge, Sn) [B97D/ 6311G(2d,p) [LANL2DZ for Sn]].

give structures (**8Ge**<sub>pyr</sub> and **8Sn**<sub>pyr</sub>) which correlate well with those obtained by X-ray crystallography (see Fig. 2 and ESI†). In particular, the calculated structures replicate the short  $E \cdots C_{ipso}$ distances rather nicely [ $Ge \cdots C_{ipso}$  2.757/2.644 Å,  $Sn \cdots C_{ipso}$ 2.849/2.848 Å].

The HOMO and LUMO for both 8Gepyr and 8Snpyr are largely based on the tetrel lone pair and the vacant p-orbital at the tetrel centre, respectively, although the LUMO has a significant component on the two nearby aromatic rings in each case (see ESI<sup>†</sup>). Natural Bond Orbital (NBO) analysis reveals that the tetrel lone pair in each case has >90% s-character, while the "vacant" orbital has essentially pure p-character. NBO analysis also reveals that this "vacant" orbital has an occupancy of 0.21 electrons in 8Ge<sub>pyr</sub> and 0.18 electrons in 8Sn<sub>pyr</sub>. This is associated with significant delocalisation of the As-Cinso  $\sigma$ -bonding electron density into this vacant orbital. Second order perturbation theory analysis shows that the approximate stabilisations afforded by these interactions (the E(2) energies) are 77.2 and 65.8 kJ mol $^{-1}$  for  $8Ge_{pvr}$  and 40.2 and 40.3 kJ mol $^{-1}$ for 8Snpvr. Consistent with this, the Wiberg Bond Indices (WBIs) for the Ge...C interactions are 0.114 and 0.099, while the WBIs for the Sn···C interactions are both 0.094. Although small, these WBIs indicate a significant bonding interaction in each case (cf. WBIs of 0.763 and 0.771 for the As-Ge bonds in 8Ge<sub>pyr</sub> and 0.726 for the two As-Sn bonds in 8Sn<sub>pyr</sub>). The foregoing clearly indicates that these Cipso···E interactions stabilise the arsatetrylenes to a significant extent. In support of this, NBO deletions (in which the energy of the system is recalculated in the absence of the specified interactions) indicate that these interactions stabilise  $8Ge_{pyr}$  and  $8Sn_{pyr}$  by 181.4 and 106.2 kJ mol $^{-1}$ , respectively.

For comparison, we have located minimum energy geometries for both **8Ge** and **8Sn** in which one of the arsenic centres is planar (*i.e.* the direct analogues of **4**, possessing Ge/Sn–As  $\pi$ -interactions), **8Ge**<sub>plan</sub> and **8Sn**<sub>plan</sub>. These lie 18.0 and 32.1 kJ mol<sup>-1</sup>, respectively, higher in free energy than the ground state forms **8Ge**<sub>pyr</sub> and **8Sn**<sub>pyr</sub>.

It has been suggested that the energy gap between the singlet and triplet states ( $\Delta_{S-T}$ ) of tetrylenes correlates well with

their reactivities, with smaller gaps indicating higher reactivities.<sup>22</sup> For **8Ge**<sub>pyr</sub> and **8Sn**<sub>pyr</sub>  $\Delta_{S-T}$  is calculated to be 79.8 and 90.0 kJ mol<sup>-1</sup>, respectively, suggesting that these compounds should exhibit interesting reactivities [for comparison,  $\Delta_{S-T}$  for the prototypical N-heterocyclic germylene {CHNH}<sub>2</sub>Ge has been calculated to be 195.0 kJ mol<sup>-1</sup>, <sup>22c</sup> consistent with the low reactivity of N-heterocyclic germylenes].

In summary, we have shown that the high barrier to planarisation of arsenic prevents the stabilisation of the diarsatetrylenes  $\{(Dipp)_2As\}_2E$  through As–E  $\pi$ -interactions. However, canting of the aromatic rings in these compounds leads to a significant interaction between the *ipso* carbon atoms of the rings and the tetrel centres which stabilises the tetrylenes by up to 181.4 kJ mol<sup>-1</sup>.

This work was partly funded by the U.K. Engineering and Physical Sciences Research Council (EPSRC; Grant EP/L5048281).

### Conflicts of interest

There are no conflicts to declare.

#### Notes and references

- 1 For recent reviews see: (*a*) S. Yadev, S. Saha and S. S. Sen, *Chem*-*CatChem*, 2016, **8**, 486–501; (*b*) S. Yao, Y. Xiong and M. Driess, *Organometallics*, 2011, **30**, 1748–1767.
- For selected recent examples see: (a) Y. Peng, J.-D. Guo, B. D. Ellis, Z. Zhu, J. C. Fettinger, S. Nagase and P. P. Power, J. Am. Chem. Soc., 2009, 131, 16272–16282; (b) J. W. Dube, Z. D. Brown, C. A. Caputo, P. P. Power and P. J. Ragogna, Chem. Commun., 2014, 50, 1944–1946; (c) R. Rodriguez, Y. Contie, R. Nougue, A. Bacereido, N. Saffon-Merceron, J.-M. Sotiropoulos and T. Kato, Angew. Chem., Int. Ed., 2016, 55, 14355–14358.
- 3 P. P. Power, Nature, 2010, 463, 171-177.
- 4 For recent reviews see: (a) Y. Mizuhata, T. Sasamori and N. Tokitoh, *Chem. Rev.*, 2009, **109**, 3479; (b) M. F. Lappert, P. P. Power, A. Protchenko and A. Seeber, *Metal Amide Chemistry*, Wiley, Chichester, UK, 2009; (c) A. V. Zabula and F. E. Hahn, *Eur. J. Inorg. Chem.*, 2008, 5165–5179.
- 5 For a review see: K. Izod, Coord. Chem. Rev., 2012, 256, 2972-2997. 6 Homoleptic diphosphatetrylenes: (a) M. Driess, R. Janoschek, H. Pritzkow, S. Rell and U. Winkler, Angew. Chem., Int. Ed., 1995, 34, 1614–1616; (b) A. H. Cowley, D. M. Giolando, R. A. Jones, C. M. Nunn and J. M. Power, Polyhedron, 1988, 7, 1909-1910; (c) S. C. Goel, M. Y. Chiang, D. J. Rauscher and W. E. Buhro, J. Am. Chem. Soc., 1993, 115, 160; (d) C. Druckenbrodt, W.-W. du Mont, F. Ruthe and P. G. Jones, Z. Anorg. Allg. Chem., 1998, 624, 590; (e) E. Rivard, A. D. Sutton, J. C. Fettinger and P. P. Power, Inorg. Chim. Acta, 2007, 360, 1278; (f) K. Izod, W. McFarlane, B. Allen, W. Clegg and R. W. Harrington, Organometallics, 2005, 24, 2157-2167; (g) K. Izod, J. Stewart, E. R. Clark, W. McFarlane, B. Allen, W. Clegg and R. W. Harrington, Organometallics, 2009, 28, 3327-3337; (h) K. Izod, J. Stewart, W. Clegg and R. W. Harrington, Organometallics, 2010, 29, 108-116; (i) K. Izod, J. Stewart, E. R. Clark, W. Clegg and R. W. Harrington, Inorg. Chem., 2010, 49, 4698; (j) K. Izod, E. R. Clark, W. Clegg and R. W. Harrington, Organometallics, 2012, 31, 246-255.
- 7 Heteroleptic phosphatetrylenes: (a) S. Yao, M. Brym, K. Merz and M. Driess, Organometallics, 2008, 27, 3601; (b) S. Yao, S. Block,

M. Brym and M. Driess, *Chem. Commun.*, 2007, 3844; (c) E. C. Y. Tam, N. A. Maynard, D. C. Apperley, J. D. Smith, M. P. Coles and J. R. Fulton, *Inorg. Chem.*, 2012, **51**, 9403; (d) B. P. Johnson, S. Almstätter, F. Dielmann, M. Bodensteiner and M. Scheer, *Z. Anorg. Allg. Chem.*, 2010, **636**, 1275.

- 8 (a) M. Arsatetrylenes, M. M. Westerhausen, W. Enzelberger and J. Schwarz, *Organomet. Chem.*, 1995, 491, 83–90; (b) A. H. Cowley, D. M. Giolando, R. A. Jones, C. M. Nunn, J. M. Power and W.-W. duMont, *Polyhedron*, 1988, 7, 1317–1319.
- 9 J. Kapp, C. Schade, A. M. El-Nahasa, P. von and R. Schleyer, *Angew. Chem., Int. Ed. Engl.*, 1996, **35**, 2236.
- 10 (a) G. Bouhadir and D. Borissou, *Chem. Soc. Rev.*, 2004, 33, 210;
  (b) M. Driess, K. Merz and C. Monsé, *Z. Anorg. Allg. Chem.*, 2000, 626, 2264; (c) F. G. N. Cloke, P. B. Hitchcock, P. Hunnable, J. F. Nixon, L. Nyulászi, E. Niecke and V. Thelen, *Angew. Chem., Int. Ed.*, 1998, 37, 1083.
- (a) R. D. Beachler, J. P. Casey, R. J. Cook, G. H. Senkler Jr. and K. Mislow, J. Am. Chem. Soc., 1987, 109, 338; (b) R. D. Beachler and K. Mislow, J. Am. Chem. Soc., 1971, 93, 773; (c) R. D. Beachler, J. D. Andose, J. Stackhouse and K. Mislow, J. Am. Chem. Soc., 1972, 94, 8060; (d) K. Izod, E. R. Clark and J. Stewart, Inorg. Chem., 2011, 50, 3651.
- 12 K. Izod, D. G. Rayner, S. M. El-Hamruni, R. W. Harrington and U. Baisch, Angew. Chem., Int. Ed., 2014, 53, 3636–3640.
- 13 K. Izod, P. Evans, P. G. Waddell and M. R. Probert, *Inorg. Chem.*, 2016, 55, 10510–10522.
- 14 (a) S. Pelzer, K. Wichmann, R. Wesendrup and P. Schwerdtfeger, J. Phys. Chem. A, 2002, 106, 6387-6394; (b) D. A. Dixon and A. J. Arduengo III, J. Am. Chem. Soc., 1987, 109, 338-341; (c) A. Clotet, J. Rubio and F. Illas, THEOCHEM, 1988, 164, 351-361; (d) D. A. Dixon and D. S. Marynick, J. Am. Chem. Soc., 1977, 99, 6101-6103.
- 15 F. Cheng, A. L. Hector, W. Levason, G. Reid, M. Webster and W. Zhang, *Inorg. Chem.*, 2010, **49**, 752–760.
- 16 M. Mantina, A. C. Chamberlain, R. Valero, C. J. Cramer and D. G. Truhlar, J. Phys. Chem. A, 2009, 113, 5806–5812.
- 17 (a) S. Duttwyler, Q.-Q. Do, A. Linden, K. M. Baldride and J. S. Siegel, Angew. Chem., Int. Ed., 2008, 47, 1719–1722 (Angew. Chem., 2008, 120, 1743–1746); (b) C. Gerdes, W. Saak, D. Haase and T. Muller, J. Am. Chem. Soc., 2013, 135, 10353–10361.
- 18 For selected examples see: (a) M. S. Weininger, P. F. Rodesiler and A. L. Amma, *Inorg. Chem.*, 1979, 18, 751–755; (b) P. F. Rodesiler, Th. Auel and E. L. Amma, *J. Am. Chem. Soc.*, 1975, 97, 7405–7410; (c) A. G. Gash, P. F. Rodesiler and E. L. Amma, *Inorg. Chem.*, 1974, 13, 2429–2434; (d) T. Probst, O. Steigelmann, J. Riede and H. Schmidbaur, *Angew. Chem., Int. Ed.*, 1990, 29, 1397–1398; (e) A. Schäfer, F. Winter, W. Saak, D. Haase, R. Pöttgen and T. Müller, *Chem. – Eur. J.*, 2011, 17, 10979–10984; (f) J. L. Lefferts, M. B. Hossain, K. C. Molloy, D. van der Helm and J. J. Zuckerman, *Angew. Chem., Int. Ed.*, 1980, 19, 309–310.
- 19 C. Sindlinger, F. S. W. Aicher, H. Schubert and L. Wesemann, *Angew. Chem., Int. Ed.*, 2017, 56, 2198–2202.
- 20 S. Hino, M. Brynda, A. D. Philips and P. P. Power, *Angew. Chem., Int. Ed.*, 2004, **43**, 2655–2658.
- 21 J. Li, C. Schenk, F. Winter, H. Scherer, N. Trap, A. Higelin, S. Keller, R. Pottgen, I. Krossing and C. Jones, *Angew. Chem., Int. Ed.*, 2012, 51, 9557–9561.
- 22 (a) Y. Wang and J. Ma, J. Organomet. Chem., 2009, 694, 2567–2575;
  (b) Y. Peng, B. D. Ellis, X. Wang and P. P. Power, J. Am. Chem. Soc., 2008, 130, 12268–12269;
  (c) A. V. Protchenko, J. I. Bates, L. M. A. Saleh, M. P. Blake, A. D. Schwarz, E. L. Kolychev, A. L. Thompson, C. Jones, P. Mountford and S. Aldridge, J. Am. Chem. Soc., 2016, 138, 4555–4564.