## **ChemComm**



## COMMUNICATION

View Article Online
View Journal | View Issue

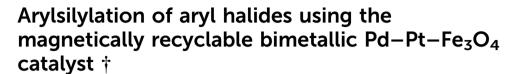


Cite this: *Chem. Commun.*, 2018, 54, 3492

Received 29th December 2017, Accepted 13th March 2018

DOI: 10.1039/c7cc09926f

rsc.li/chemcomm



Jisun Jang,‡<sup>a</sup> Sangmoon Byun, (1) ‡<sup>bc</sup> B. Moon Kim (1) \*b and Sunwoo Lee (1) \*a

Transition metal-catalyzed silylations have typically involved the use of homogeneous non-recyclable catalytic systems. In this work, the first example of a recyclable catalytic system for the synthesis of arylsilanes has been reported, which utilizes the bimetallic complex,  $Pd-Pt-Fe_3O_4$  nanoparticles. Various arylsilanes were prepared by the reaction of aryl iodides (or bromides) with hydrosilanes. This methodology showed good functional group tolerance toward ester, ketone, aldehyde, nitro, and cyano groups. The bimetallic  $Pd-Pt-Fe_3O_4$  catalytic system showed better activity than monometallic  $Pt-Fe_3O_4$  and  $Pd-Fe_3O_4$  catalysts. In addition, the bimetallic  $Pd-Pt-Fe_3O_4$  catalytic system could be easily recovered and reused for over twenty cycles.

Owing to their unique properties, arylsilanes are valuable synthetic building blocks in pharmaceutical and materials chemistry. These compounds have also received significant attention owing to their role in electrophosphorescent devices. In addition, they have been widely used as a coupling partner in the Hiyama coupling reaction. An number of synthetic methods have been developed and widely used. Classically, silyl groups have been introduced in organic molecules through the use of organolithium or Grignard reagents and a silicon electrophile. However, this method lacks functional group tolerance toward base-sensitive groups. To overcome this shortcoming, transition metal-catalyzed coupling reactions of aryl halides with disilanes or hydrosilanes have been widely reported. Several coupling reactions of aryl halides with organosilanes catalyzed by Pd-, Rh-, and Pt-8 based complexes have been reported.

However, coupling reactions with hydrosilanes as the silylating reagent have not been studied as much as those with other nucleophiles because of the strong reducing power of hydrosilanes.<sup>9</sup> Apart from aryl halides, transition metal-catalyzed silylations with pivalates,<sup>10</sup> phenolic esters,<sup>11</sup> or cyano arenes<sup>12</sup> have also been reported.

The direct C-H silylation reaction is an ideal methodology and an attractive alternative to the abovementioned strategies because it is the best atom-economical tool. Although direct C-H silylation has been reportedly achieved with Rh-,<sup>13</sup> Ru-,<sup>14</sup> Pt-,<sup>15</sup> and Ir-<sup>16</sup> based catalysts, the substrate scope is limited to heteroarenes and arenes bearing an ortho-directing group. Moreover, all these catalysts are based on precious metals. Generally, transition metal-catalyzed silylations of aryl halides or C-H activations proceed through homogeneous catalytic systems.

To the best of our knowledge, a reusable catalytic system has not been developed for the silylation reaction even though most of the catalysts utilized for this transformation are expensive metals. Recently, a few metal-free silylation methods have been developed, however they can be applied only to a limited number and type of substrates.<sup>17</sup>

Bimetallic catalysis has received significant attention for the synthesis of target molecules that are difficult to prepare through the use of conventional monometallic catalysts. Recently, we have reported the synthesis of bimetallic Pd–Pt–Fe<sub>3</sub>O<sub>4</sub> nanoflake-shaped alloy nanoparticles as catalysts for the reduction of nitroarenes. The magnetically recoverable nanoparticles provided nearly quantitative conversions and yields in the aforementioned reaction, and could be reused for up to 250 catalytic cycles. It has also been reported that bimetallic nanoparticles show extraordinary catalytic activities better than their parent metals.

Therefore, it was envisioned that the bimetallic  $Pd-Pt-Fe_3O_4$  catalyst might exhibit better activity than a monometallic catalytic system for the silylation reaction. Homogeneous palladium and platinum-catalyzed silylation reactions suffer from several drawbacks. Palladium-based catalytic systems are known to require specific phosphine ligands in some cases.

<sup>&</sup>lt;sup>a</sup> Department of Chemistry, Chonnam National University, 77 Yongbong-ro, Buk-gu, Gwangju, 61186, Republic of Korea. E-mail: sunwoo@chonnam.ac.kr

Department of Chemistry, College of Natural Sciences, Seoul National University,
 1 Gwanak-ro, Gwanak-gu, Seoul, 08826, Republic of Korea.
 E-mail: kimbm@snu.ac.kr

<sup>&</sup>lt;sup>c</sup> The Research Institute of Basic Sciences, Seoul National University, 1 Gwanak-ro, Gwanak-gu, Seoul, 08826, Republic of Korea

 $<sup>\</sup>dagger$  Electronic supplementary information (ESI) available: Experimental details, analytical data and  $^1$ H and  $^{13}$ C NMR spectra. See DOI: 10.1039/c7cc09926f  $\ddagger$  These authors contributed equally.

Communication ChemComm

These ligands are generally unstable and quite expensive. Similarly, the use of platinum is undesirable as it is an expensive metal even though it may not require special ligands. Therefore, the employment of the bimetallic Pd-Pt-Fe<sub>3</sub>O<sub>4</sub> nanoparticles as a catalyst is expected to address the abovementioned issues and those of reusability and easy recovery.

Pd-Pt-Fe<sub>3</sub>O<sub>4</sub> nanocatalysts were synthesized via the one-pot solution phase reduction process. To obtain a better morphology for better catalytic activity compared to the previously reported Pd-Pt-Fe<sub>3</sub>O<sub>4</sub> NPs, we prepared the Pd-Pt-Fe<sub>3</sub>O<sub>4</sub> nanocatalysts from Fe<sub>3</sub>O<sub>4</sub> NPs possessing a sphere morphology and decorated more welldispersed Pd-Pt NPs on the Fe<sub>3</sub>O<sub>4</sub> support by changing the amount of polyvinylpyrrolidone (PVP). As shown in Fig. S1 (ESI†), various PVP conditions were tried, and good morphology and dispersity of the NPs were obtained at 4 times PVP equivalent to Fe<sub>3</sub>O<sub>4</sub> NPs. The detailed structure and morphology of the Pd-Pt-Fe<sub>3</sub>O<sub>4</sub> NPs were characterized using high resolution transmission electron microscopy (HR-TEM), scanning electron microscopy-energy dispersive spectroscopy (SEM-EDS), high bright-field scanning TEM (BF-STEM), high-angle annular dark-field scanning TEM (HAADF-STEM) and elemental analysis mapping by Cs-STEM-EDS (Fig. 1 and Fig. S2-S7, ESI†). The Pd-Pt alloy NPs were well immobilized and distributed on the Fe<sub>3</sub>O<sub>4</sub> NP surface (Fig. 1 and Fig. S4, ESI†). The EDS mapping image of Pd-Pt-Fe<sub>3</sub>O<sub>4</sub> showed that Pd(red) and Pt(blue) points excellently decorated the Fe(yellow) surface (Fig. S4, ESI†). As shown in the HAADF-STM and BF-STEM images (Fig. S5, ESI†), it was confirmed that the Pd-Pt alloy nanocrystals well on the Fe<sub>3</sub>O<sub>4</sub> support. A randomly homogeneous Pd-Pt alloy phase was confirmed by Cs-STEM-EDS (Fig. S6 and S7, ESI†). The Pd-Pt alloy NPs were very evenly dispersed on the Fe<sub>3</sub>O<sub>4</sub> NPs with an average size of 4.8 nm (Fig. S8, ESI†).

The Pd-Pt-Fe<sub>3</sub>O<sub>4</sub> NPs are composed of 4.10 wt% palladium and 9.60 wt% platinum according to inductively coupled plasmaatomic emission spectroscopy (ICP-AES) analysis. The alloy status of the Pd-Pt on Fe<sub>3</sub>O<sub>4</sub> NPs was confirmed by X-ray diffraction (XRD) and X-ray photoelectron spectroscopy (XPS) analysis (Fig. S9-S11, ESI†). The Pd-Pt-Fe<sub>3</sub>O<sub>4</sub> NPs can be effectively separated from the reaction solution through the use of an external magnet and collected within 1 minute (Fig. S15, ESI†).

To find the optimal conditions for the silvlation reaction using the Pd-Pt-Fe<sub>3</sub>O<sub>4</sub> NPs, we chose methyl 4-iodobenzoate (1a) and triethylsilane (2a) as substrates (Table 1). Based on the previously reported conditions for the Pt-catalyzed silvlation reaction, sodium acetate (NaOAc) was employed as a base. First, various solvents were tested for the coupling reaction




Fig. 1 (a) and (b) HR-TEM images of fresh Pd-Pt-Fe<sub>3</sub>O<sub>4</sub> NPs.

Table 1 Optimization of arylsilylation reaction conditions with methyl 4iodobenzoate and triethylsilane as substrates<sup>a</sup>

MeO <sub>2</sub> C — I + HSiEt		cat. Pd-Pt-Fe <sub>3</sub> O <sub>4</sub>	Mag C	
WieO <sub>2</sub> C—V—V—I	+ noiei3	base, solvent	WIEO <sub>2</sub> C — SIEl <sub>3</sub>	
1a	2a	70 °C, 15 h	3a	

Entry	Catalyst	Base	Solvent	<b>1a</b> Conv. <sup>b</sup> (%)	<b>3a</b> Yield <sup>b</sup> (%)
1	Pd-Pt-Fe <sub>3</sub> O <sub>4</sub>	NaOAc	$\mathrm{DMI}^f$	86	39
2	Pd-Pt-Fe <sub>3</sub> O <sub>4</sub>	NaOAc	DMF	66	4
3	Pd-Pt-Fe <sub>3</sub> O <sub>4</sub>	NaOAc	DMSO	67	10
4	Pd-Pt-Fe <sub>3</sub> O <sub>4</sub>	NaOAc	toluene	40	6
5	Pd-Pt-Fe <sub>3</sub> O <sub>4</sub>	NaOAc	NMP	94	44
6	Pd-Pt-Fe <sub>3</sub> O <sub>4</sub>	KOAc	NMP	90	75
7	Pd-Pt-Fe <sub>3</sub> O <sub>4</sub>	LiOAc	NMP	94	18
8	Pd-Pt-Fe <sub>3</sub> O <sub>4</sub>	CsOAc	NMP	81	74
9	Pd-Pt-Fe <sub>3</sub> O <sub>4</sub>	$Cs_2CO_3$	NMP	92	75
10	Pd-Pt-Fe <sub>3</sub> O <sub>4</sub>	DBU	NMP	75	53
11	Pd-Pt-Fe <sub>3</sub> O <sub>4</sub>	DBN	NMP	100	71
12	Pd-Pt-Fe <sub>3</sub> O <sub>4</sub>	i-Pr <sub>2</sub> EtN	NMP	94	88
13 <sup>c</sup>	Pd-Pt-Fe <sub>3</sub> O <sub>4</sub>	i-Pr <sub>2</sub> EtN	NMP	67	45
14	Pt-Fe <sub>3</sub> O <sub>4</sub>	i-Pr <sub>2</sub> EtN	NMP	91	70
15	Pd-Fe <sub>3</sub> O <sub>4</sub>	i-Pr <sub>2</sub> EtN	NMP	63	21
16	Pt-Fe <sub>3</sub> O <sub>4</sub> /Pd-Fe <sub>3</sub> O <sub>4</sub>	i-Pr <sub>2</sub> EtN	NMP	84	62
17	Homo $Pd^d$	i-Pr <sub>2</sub> EtN	NMP	0-20	0
18	Homo Pt <sup>e</sup>	$i$ - $Pr_2$ EtN	NMP	21-23	Trace

<sup>a</sup> Reaction conditions: a mixture of 1a (0.2 mmol), 2a (0.3 mmol), Pd–Pt–Fe $_3$ O $_4$  (20 mg, 5 mol% of Pd–Pt) and base (0.6 mmol) was stirred in a 1.0 mL solvent at 70  $^{\circ}$ C for 15 h.  $^b$  Determined by  $^1$ H NMR using an internal standard. <sup>c</sup> 1 mol% catalyst was employed. <sup>d</sup> Homogeneous palladium catalysts include Pd(OAc)2, Pd(CH3CN)2Cl2, Pd(PPh3)4, and Pd(PPh<sub>3</sub>)<sub>2</sub>Cl<sub>2</sub>. <sup>e</sup> Homogeneous platinum catalysts include PtCl<sub>2</sub> and  $PtO_2$ . f DMI = N,N-dimethylimidazolin-2-one.

and it was found that using NMP (N-methyl-2-pyrrolidone) resulted in the best yield of the product (entry 5). Next, with NMP as the solvent of choice, different bases were tested. Metal acetates such as KOAc and CsOAc employed as bases in the silylation reaction showed higher yields of the desired product, 75% and 74%, respectively (entries 6 and 8), compared to other acetates. The reaction with Cs<sub>2</sub>CO<sub>3</sub> showed 75% yield (entry 9). When organic amine bases were employed, 1,8-diazabicyclo-(5.4.0)undec-7-ene (DBU) and 1,5-diazabicyclo(4.3.0)non-5-ene (DBN) afforded the desired products in 53% and 71% yields, respectively (entries 10 and 11). Finally, the reaction with i-Pr<sub>2</sub>EtN resulted in 88% yield of the desired product (entry 12). When the catalyst was reduced to 1 mol%, the yield of the product also decreased to 45% (entry 13). When the reaction was conducted with monometallic Pt-Fe<sub>3</sub>O<sub>4</sub> or Pd-Fe<sub>3</sub>O<sub>4</sub>, the obtained yields were lower than those obtained from the reaction employing the bimetallic Pd-Pt-Fe<sub>3</sub>O<sub>4</sub> catalyst (entries 14 and 15). Moreover, the reaction employing a combination of Pd-Fe<sub>3</sub>O<sub>4</sub> and Pt-Fe<sub>3</sub>O<sub>4</sub> afforded a lower yield of the product than that with the bimetallic catalytic system (entry 16). Instead of Pd-Pt-Fe<sub>3</sub>O<sub>4</sub> as a catalyst, several Pd- and Pt-based homogeneous catalysts were employed. These Pd and Pt catalysts were ineffective in yielding the desired product (entries 17 and 18). The electronic effect<sup>20</sup> could be evidence for the high catalytic activity of the Pd-Pt-Fe<sub>3</sub>O<sub>4</sub> alloy NPs in the hydrosilylation of aryl halides. For the understanding of the unique effects in the Pd-Pt-Fe<sub>3</sub>O<sub>4</sub> NPs, it is necessary to compare the electronic structures of monometallic NPs (Pd- or Pt-Fe<sub>3</sub>O<sub>4</sub>) and

ChemComm Communication

the bimetallic ones (Pd-Pt-Fe<sub>3</sub>O<sub>4</sub>) by using XPS. It can be confirmed that both the Pd 3d (340.2 eV and 334.9 eV) and Pt 4f (73.6 eV and 70.3 eV) peaks slightly shifted toward a lower binding energy in the Pd-Pt-Fe<sub>3</sub>O<sub>4</sub> NPs compared with both the monometallic Pd-Fe<sub>3</sub>O<sub>4</sub> (340.3 eV and 335.0 eV) and Pt-Fe<sub>3</sub>O<sub>4</sub> NPs (74.6 eV and 71.3 eV) (Fig. S10-S12, ESI†). Surprisingly, about 1.0 eV of negative shift was detected for the Pd-Pt-Fe<sub>3</sub>O<sub>4</sub> NPs in the Pt 4f peaks, as Pt gains electrons from Pd. The electronic shift effect induced by Pd-Pt metal alloying, electronically rich Pt can be responsible for the improved hydrosilylation reaction reactivity.

To optimize the reaction time, the standard reaction was monitored by <sup>1</sup>H NMR. As shown in Fig. S16 (ESI†), when the reaction was conducted at 70 °C, the yield of the product reached 51% and 88% in 12 h and 15 h, respectively, and thereafter did not show any increase. The reaction performed at lower temperatures of 25 °C and 50 °C did not give satisfactory results even after 24 h, and the maximum yields at these temperatures were 13% and 36%, respectively. The reaction carried out at 100 °C gave 83% yield in 10 h, although this yield decreased to 67% at 13 h and slowly decreased further to 52% as a result of the thermal decomposition of the arylsilane substrate. From these results, it was concluded that this catalytic system showed optimal yields at 70 °C and the reaction was complete in 15 h.

Under these optimized reaction conditions, we employed a variety of aryl iodides and bromides to evaluate the substrate scope (Scheme 1). Aryl iodides (1) having carbonyl groups such as methyl ester, acetyl, and aldehyde reacted with triethylsilane in the presence of Pd-Pt-Fe<sub>3</sub>O<sub>4</sub> NPs to provide the corresponding aryl silanes 3a, 3b, and 3c in 88%, 84%, and 81% yields, respectively.

Aryl iodides substituted with electron-withdrawing groups such as 1-iodo-4-nitrobenzene and 4-iodobenzonitrile gave the corresponding products 3d and 3e in 63% and 74% yields, respectively. 1-Iodo-4-(trifluoromethyl)benzene produced 3f in a slightly lower yield. However, the chloro- and fluoro-substituted iodobenzenes formed 3g and 3h in good yields. Heteroaryl iodides such as 2-iodothiophene, 3-iodopyridine, and 6-iodoquinoline afforded the corresponding heteroaryl silanes 3i, 3j, and 3k in 79%, 77%, and 81% yields, respectively. As 3-iodoquinoline is not commercially available, 3-bromoquinoline was employed as a coupling partner instead to yield, unexpectedly, 3-(triethylsilyl)quinoline (31) in 39% yield. This result prompted an investigation of aryl bromides as potential substrates for this reaction methodology. As expected, all aryl bromides were suitable substitutes for the tested aryl iodides and yielded the desired arylsilanes in good to moderate yields, which were slightly lower than those obtained from aryl iodides. However, 4-haloanisoles afforded the desired product 3m with low yields. These results implied that aryl halides bearing electron-donating groups showed low activity in this arylsilylation. Trihexylsilane (2b) was also coupled with aryl iodides and bromides to give the desired products 3n, 3o, 3p, 3q, 3r, 3s and 3t in moderate to good yields. Dimethylphenylsilane (2c) was coupled with aryl iodides and bromides to provide 3u and 3v in moderate yields.

To evaluate the recyclability of the Pd-Pt-Fe<sub>3</sub>O<sub>4</sub> catalyst in the silylation of methyl 4-iodobenzoate, we recovered the catalyst and reused after each run. After the reaction was complete, the catalyst

$$A_{\Gamma} = X + H + S_{\Gamma} = R^{2} R^{1} R^{2} = Et R^{1} R^{2} = Et R^{1} R^{2} = R^{2} R^{1} R^{2} = R^{2} R^{1} R^{2} = R^{2} R^{2} R^{2} = R^{2} R^{2} R^{2} = R^{2} R^{2} R^{2} R^{2} R^{2} = R^{2} R^{2} R^{2} R^{2} R^{2} = R^{2} R^{2$$

Scheme 1 Arylsilylation of aryl iodides and bromides. Reaction conditions: a mixture of 1 (0.7 mmol), 2 (1.05 mmol), i-Pr<sub>2</sub>EtN (1.05 mmol) and Pd-Pt-Fe<sub>3</sub>O<sub>4</sub> (70 mg) was stirred in NMP (4.0 mL) at 70 °C for 15 h. Yields from aryl iodides are at the left and yields from aryl bromides are at the right in parentheses.

was separated by using an external magnet and reused for the silylation of the next batch of aryl iodides and triethylsilanes in the presence of fresh i-Pr<sub>2</sub>EtN. This procedure was repeatedly conducted with the recovered catalyst and the yield of the product was monitored in every cycle. As shown in Fig. 2, the products were isolated in 84-90% yields consistently for the reactions performed over twenty times. In contrast, the yields obtained from the reaction with the monometallic Pt-Fe<sub>3</sub>O<sub>4</sub> catalyst slowly decreased after the tenth recycle. Similarly, the reaction employing the monometallic Pd-Fe<sub>3</sub>O<sub>4</sub> catalyst afforded the desired product in only 12% yield after recycling nine times and its catalytic activity did not recover in the tenth run. From these results, it was concluded that the bimetallic catalyst showed pronouncedly better catalytic activity and recyclability in the hydrosilylation of aryl substrates compared to the corresponding monometallic catalysts.

In the case of Pd-Pt-Fe<sub>3</sub>O<sub>4</sub>, the catalytic activity was maintained even after 20 times of reuse, however, the catalytic activity of Pd-Fe<sub>3</sub>O<sub>4</sub> or Pt-Fe<sub>3</sub>O<sub>4</sub> reduced in the 15th recycle. For the comparison of the two different cases, HR-TEM, SEM-EDS, ICP-AES, XRD and XPS of the fresh and spent nanocatalysts were performed. The oxidation state of the nanocatalysts after the reactions did not change much (Fig. S17 and S18, ESI†). However, the HR-TEM image of the Pd-Pt-Fe<sub>3</sub>O<sub>4</sub> NPs after 20 recycles showed some agglomeration of the Pd-Pt NPs (Fig. S19, ESI†). Some detachment of the Pd-Pt NPs from the Fe<sub>3</sub>O<sub>4</sub> support and the inclusion of 0.80 wt% Si were confirmed by the SEM-EDS mapping images and patterns (Fig. S20-S22, ESI†). In addition, metal contents of spent Pd-Pt-Fe<sub>3</sub>O<sub>4</sub> decreased from their fresh state, e.g. from 3.30 wt% to 2.70 wt% for Pd, and from 5.54 wt% to 3.94 wt% for

Communication ChemComm

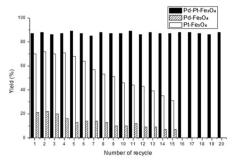


Fig. 2 Recyclability of Pd-Pt-Fe<sub>3</sub>O<sub>4</sub>, Pd-Fe<sub>3</sub>O<sub>4</sub>, and Pt-Fe<sub>3</sub>O<sub>4</sub> catalysts in the arylsilylation reaction.

Pt (Table S1, ESI†). As a result, after 20 recycles of Pd-Pt-Fe<sub>3</sub>O<sub>4</sub>, it was estimated that on average 0.03 wt% of Pd and 0.08 wt% of Pt were lost upon each cycle. On the other hand, in the cases after 15 recycles of the monometallic catalysts, the Pd-Fe<sub>3</sub>O<sub>4</sub>, Pt-Fe<sub>3</sub>O<sub>4</sub> NPs were shown to be highly aggregated and a large degree of metal loss was confirmed (Fig. S23-S26 and Tables S2 and S3, ESI†). The remaining Pd and Pt contents after 15 recycles of Pd-Fe<sub>3</sub>O<sub>4</sub> and Pt-Fe<sub>3</sub>O<sub>4</sub> catalysts were greatly reduced, i.e. 3.44 wt% from 7.47 wt% (fresh) and 2.51 wt% from 10.76 wt% (fresh), respectively. In case of Pd-Fe<sub>3</sub>O<sub>4</sub> and Pt-Fe<sub>3</sub>O<sub>4</sub> recycle tests, on average 0.26 wt% of Pd and 0.55 wt% of Pt leached out upon each run. It is surprising to note that the Pd-Pt-Fe<sub>3</sub>O<sub>4</sub> NPs showed considerably less liberation of the transition metal contents compared to the monometallic catalysts. On the other hand, the XRD peaks of the spent nanocatalysts were not precisely identified due to the leaching of a transition metal (Fig. S29, ESI†). The Pd-Pt alloy has excellent crystallinity as shown in the BF-STEM image of Pd-Pt-Fe<sub>3</sub>O<sub>4</sub> (Fig. S30, ESI†). We may think that the Pd-Pt alloy is structurally and morphologically very stable, and its durability in catalytic reactions is also outstanding. Thus, the bimetallic Pd-Pt-Fe<sub>3</sub>O<sub>4</sub> catalyst exhibits an excellent synergistic effect in both the reactivity of silylation reactions and catalyst durability. Based on the previous report<sup>6a</sup> and our experimental results, we proposed the reaction mechanism (Fig. S31, ESI†).

In summary, a recyclable bimetallic catalytic system for the silylation of aryl halides has been developed. The reaction with aryl iodides (or bromides) and hydrosilanes in the presence of i-Pr<sub>2</sub>EtN and the Pd-Pt-Fe<sub>3</sub>O<sub>4</sub> catalyst provided the corresponding aryl silanes in good to moderate yields. In addition, this catalytic system showed good tolerance toward the ester, ketone, aldehyde, nitro, and nitrile functional groups. This is the first report of a recyclable catalytic system for the arylsilylation reaction. The bimetallic Pd-Pt-Fe<sub>3</sub>O<sub>4</sub> catalyst can be readily recovered and reused, and shows better activity and durability compared to the monometallic Pd-Fe<sub>3</sub>O<sub>4</sub> and Pt-Fe<sub>3</sub>O<sub>4</sub> catalysts. The catalyst was recycled up to twenty times and the product yields were found to be consistently good.

This research was supported by the National Research Foundation of Korea (NRF) grant funded by the Korea government (MSIP) (NRF-2015R1A4A1041036) and the Nano Material Development Program (NRF-2012M3A7B4049655) through the NRF funded by the Ministry of Education, Science and Technology. The spectral

data were obtained from the Gwangju center and the HRMS data from the Daegu center of Korea Basic Science Institute.

## Conflicts of interest

There are no conflicts to declare.

## Notes and references

- 1 (a) W. Bains and R. Tacke, Curr. Opin. Drug Discovery Dev., 2003, 6, 526; (b) X.-M. Liu, C. He, J. Haung and J. Xu, Chem. Mater., 2005, 17, 434; (c) Y. You, C.-G. An, J.-J. Kim and S. Y. Park, J. Org. Chem., 2007, 72, 6241; (d) D. Sun, Z. Ren, M. F. Bryce and S. Yan, J. Mater. Chem. C, 2015, 3, 9496.
- 2 (a) X. Ren, J. Li, R. Holmes, P. Djurovich, S. Forrest and M. Thompson, Chem. Mater., 2004, 16, 4743; (b) X.-M. Liu, C. He, J. Huang and J. Xu, Chem. Mater., 2005, 17, 434.
- 3 (a) Y. Hatanaka and T. Hiyama, Synlett, 1991, 845; (b) K. A. Horn, Chem. Rev., 1995, 95, 1317; (c) Z. Qureshi, C. Toker and M. Lautens, Synthesis, 2017, 1.
- 4 (a) S. Lulinski and J. Serwatowski, J. Org. Chem., 2003, 68, 9384; (b) M. Schlosser and C. Heiss, Eur. J. Org. Chem., 2003, 4618; (c) M. Oestreich, G. Auer and M. Keller, Eur. J. Org. Chem., 2004, 184.
- 5 Z. Xu, W.-S. Huang, J. Zhang and L.-W. Xu, Synthesis, 2015, 3645.
- 6 (a) Y. Yamanoi, J. Org. Chem., 2005, 70, 9607; (b) E. McNeill, T. E. Barder and S. L. Buchwald, Org. Lett., 2007, 9, 3785; (c) Y. Kurihara, M. Nishikawa, Y. Yamanoi and H. Nishihara, Chem. Commun., 2012, 48, 11564; (d) A. Sinai, A. Mészáros, A. Balogh, M. Zwillinger and Z. Novák, Synthesis, 2017, 2374.
- 7 (a) M. Murata, M. Ishikura, M. Nagata, S. Watanabe and Y. Masuda, Org. Lett., 2002, 4, 1843; (b) Y. Yamanoi and H. Nishihara, J. Org. Chem., 2008, 73, 6671; (c) H. Fang, L. Guo, Y. Zhang, W. Yao and Z. Huang, Org. Lett., 2016, 18, 5624.
- 8 A. Hamze, O. Provot, M. Alami and J.-D. Brion, Org. Lett., 2006, 8, 931.
- 9 R. Boukherroub, C. Chatgilialoglu and G. Manuel, Organometallics, 1996, 15, 1508,
- 10 C. Zarate and R. Martin, J. Am. Chem. Soc., 2014, 136, 2236.
- 11 X. Pu, J. Hu, Y. Zhao and Z. Shi, ACS Catal., 2016, 6, 6692.
- 12 (a) M. Tobisu, R. Nakamura, Y. Kita and N. Chatani, Bull. Korean Chem. Soc., 2010, 31, 582; (b) M. Tobisu, Y. Kita, Y. Ano and N. Chatani, J. Am. Chem. Soc., 2008, 130, 15982.
- 13 (a) C. Cheng and J. F. Hartwig, Science, 2014, 343, 853; (b) P. I. Djurovich, A. R. Dolich and D. H. Berry, J. Chem. Soc., Chem. Commun., 1994, 1897.
- 14 (a) F. Kakiuchi, M. Matsumoto, K. Tsuchiya, K. Igi, T. Hayamizu, N. Chatani and S. Murai, J. Organomet. Chem., 2003, 686, 134; (b) H. Ihara and M. Suginome, J. Am. Chem. Soc., 2009, 131, 7502.
- 15 (a) N. Tsukada and J. F. Hartwig, J. Am. Chem. Soc., 2005, 127, 5022; (b) M. Murata, N. Fukuyama, J.-I. Wada, S. Watanabe and Y. Masuda, Chem. Lett., 2007, 36, 910.
- 16 (a) T. Ishiyama, K. Sato, Y. Nishio and N. Miyaura, Angew. Chem., Int. Ed., 2003, 42, 5346; (b) G. Choi, H. Tsurugi and K. Mashima, J. Am. Chem. Soc., 2013, 135, 13149; (c) E. M. Simmons and J. F. Hartwig, Nature, 2012, 483, 70.
- (a) L. Wang, H. Zhu, S. Guo, J. Cheng and J.-T. Yu, Chem. Commun., 2014, 50, 10864; (b) M. Sasaki and Y. Kondo, Org. Lett., 2015, 17, 848; (c) W.-B. Liu, D. P. Schuman, Y.-F. Yang, A. A. Toutov, Y. Liang, H. F. T. Klare, N. Nesnas, M. Oestreich, D. G. Blackmond, S. C. Virgil, S. Banerjee, R. N. Zare, R. H. Grubbs, K. N. Houk and B. M. Stolz, J. Am. Chem. Soc., 2017, 139, 6867; (d) A. A. Toutov, W.-B. Liu, K. N. Betz, A. Fedorov, B. M. Stoltz and R. H. Grubbs, Nature, 2015, 518, 80.
- 18 (a) Y. Misumi, Y. Ishii and M. Hidai, Organometallics, 1995, 14, 1770; (b) M. Sankar, N. Dimitratos, P. J. MIedziak, P. P. Wells, C. J. Kiely and G. J. Hutchings, Chem. Soc. Rev., 2012, 41, 8099; (c) A. E. Allen and D. W. C. MacMillan, Chem. Sci., 2012, 3, 633; (d) S. Krautwald, D. Sarlah, M. A. Schafroth and E. M. Carreira, Science, 2013, 340, 1065; (e) H. Miura, K. Endo, R. Ogawa and T. Shishido, ACS Catal., 2017, 7, 1543.
- 19 S. Byun, Y. Song and B. M. Kim, ACS Appl. Mater. Interfaces, 2016, 8, 14637.
- (a) H. Zhang, M. Jin and Y. Xia, Chem. Soc. Rev., 2012, 41, 8035–8049; (b) F.-M. Li, X.-Q. Gao, S.-N. Li, Y. Chen and J.-M. Lee, NPG Asia Mater., 2015, 7, 219-225.